

Elaboration of hemicellulose-based films: Impact of the extraction process from spruce wood on the film properties

Morad Chadni, Nabil Grimi, Olivier Bals, Isabelle Ziegler-Devin, Stéphane Desobry, Nicolas Brosse

▶ To cite this version:

Morad Chadni, Nabil Grimi, Olivier Bals, Isabelle Ziegler-Devin, Stéphane Desobry, et al.. Elaboration of hemicellulose-based films: Impact of the extraction process from spruce wood on the film properties. Carbohydrate Research, 2020, 497, pp.108111. 10.1016/j.carres.2020.108111. hal-02969583

HAL Id: hal-02969583 https://hal.univ-lorraine.fr/hal-02969583

Submitted on 30 Aug 2022

HAL is a multi-disciplinary open access archive for the deposit and dissemination of scientific research documents, whether they are published or not. The documents may come from teaching and research institutions in France or abroad, or from public or private research centers.

L'archive ouverte pluridisciplinaire **HAL**, est destinée au dépôt et à la diffusion de documents scientifiques de niveau recherche, publiés ou non, émanant des établissements d'enseignement et de recherche français ou étrangers, des laboratoires publics ou privés.



Elaboration of hemicellulose-based films: impact of the extraction process

2	from spruce wood on the film properties					
3	Morad Chadni ^a , b*, Nabil Grimi ^a , Olivier Bals ^a , Isabelle Ziegler-Devin ^c , Stéphane Desobry ^d ,					
4	Nicolas Brosse ^c					
5	^a Sorbonne University, Université de technologie de Compiègne, ESCOM, EA 4297 TIMR, Centre					
6	de recherche Royallieu - CS 60 319 - 60 203 Compiègne cedex, France					
7	^b SOFREN, 336 Bureaux de la Coline, Bâtiment A - 7ème étage ; 92213 Saint-Cloud Cedex France					
8	^c Université de Lorraine – Faculté des Sciences et Technologies, Laboratoire d'Etudes et de					
9	Recherche sur le Matériau Bois - EA 4370, Boulevard des Aiguillettes, BP 70239, 54506					
10	Vandœuvre-Lès-Nancy Cedex, France					
11	^d Université de Lorraine, LIBio (Laboratoire d'Ingénierie des Biomolécules), F-54000 Nancy,					
12	France					
13	Corresponding author: Morad Chadni					
14	Sorbonne Université, Université de Technologie de Compiègne, Laboratoire Transformations					
15	Intégrées de la Matière Renouvelable (UTC/ESCOM, EA 4297 TIMR), Centre de recherches					
16	Royallieu, CS 60 319, 60 203 Compiègne cedex, France					
17	E-mail: chadni.morad@gmail.com					
18	Telephone: +33 (0)3 44 23 44 42					
19						
20						
21						
22						

Al	bstra	ct

In this work, steam explosion (STEX), microwave assisted extraction (MAE) and high voltage electrical discharges (HVED) pretreatments have been evaluated for their impact on the physicochemical characteristics of extracted hemicellulosic polymers and on the resulting hemicellulose-based films. Extraction was carried out on spruce sawdust pre-soaked in water (WPS) or 1 M NaOH solution (SPS). The results have shown that STEX pretreatment gave the highest hemicellulose yields (64 and 66 mg.g⁻¹ of dry wood from WPS and SPS respectively) followed by MAE and HVED whilst MAE pretreatment produced the highest molecular mass (M_w ~66 kDa of arabinoglucoronoxylans from SPS and 56 kDa for galactoglucomannans from WPS). A relatively high acetylation degree was found for STEX WPS (acetylation degree \approx 0.35) and a high lignin content for STEX SPS (\approx 12%). Films have been produced by casting using sorbitol as plasticizer. Low oxygen barrier and light transmittance properties were observed for the films obtained from hemicelluloses extracted from SPS due to their high molecular mass and to intermolecular bonding of hemicelluloses and lignin.

Key words: Hemicelluloses, spruce wood, film formation, pretreatment of biomass, steam

explosion

47

48 Abbreviation

AD Acetylation degree

AcGGM Acetyl-Galactoglucomannan

AD Acetylation degree

AGX Arabinoglucoronoxylan

ASL Acid soluble lignin

ASTM American Society for Testing and Materials

DW Dry wood

kDa Kilo Dalton

GGM Galactoglucomannans

HPLC High performance liquid chromatography

HVED High voltage electrical discharges

M Mole

MAE Microwave assisted extraction

OTR Oxygen transmission rate

PD Polymerization Degree

RH Relative humidity

SD Standard Deviation

SF Severity Factor

SPS Sodium hydroxide Pre-soaked Sawdust

STEX Steam explosion

W Weight

WPS Water pre-soaked sawdust

50

51

52

53

54

55

56

57

58

59

60

61

62

63

64

65

66

67

68

69

70

71

1. Introduction

Hemicelluloses represent a very promising resource and are gaining an increasing interest in their recovery and transformation into functional products. Spruce hemicelluloses are composed principally of acetyl-galactoglucomannans (AcGGM) 20 % of wood and arbinoglucuronoxylans (ARX) 5 – 10 % (Timell, 1967). AcGGM has a backbone of β-D- $(1\rightarrow 4)$ -glucopyranosyl and β -D- $(1\rightarrow 4)$ -mannopyranosyl units in a linear or slightly branched chain. Single α -D-galactopyranose units are attached to the main chain by $(1\rightarrow 6)$ -bonds. The mannopyranosyl units are acetylated at C-2 or C-3 with a degree of acetylation ≈ 0.5 (Timell, 1967) and for water-soluble AcGGM a galactose-to-glucose-to-mannose ratio ≈ 0.5 -1.1:1:3.5–4.5 (Sjöström, 1993). ARX are composed of a backbone of $(1\rightarrow 4)$ -linked β -Dxylopyranose units and side groups at C-2 of 4-O-methyl-α-D-glucuronic acid groups on the average of two residues per ten xylose units. One of the most promising applications of polymeric hemicelluloses is the film production because of their film-forming properties, their biocompatibility and biodegradability. The films can be produced by solution-casting from water and a plasticizer such as sorbitol, xylitol or glycerol is usually employed in order to achieve a good film flexibility (Pomes 1971). In addition, like most polysaccharides, hemicelluloses-based films are known to exhibit gas barrier properties especially toward oxygen [2] which makes them interesting for biopackaging since the oxygen permeability is critical for many food stabilization processes [3]. Hartman et al. [4] have developed films with GGM obtained from thermomechanical pulping (TMP) with low oxygen permeability and good mechanical properties using polysaccharides and a plasticizer such as alginate and carboxymethylcellulose. Mikkonen et al. [5] have shown that GGM recovered from TMP process and crosslinked with glyoxal exhibited high mechanical performance and low oxygen permeability and water vapor permeability.

The valorization methods of spruce hemicelluloses described in the literature generally rely on the recovery of solubilized hemicelluloses in TMP process by filtration or ethanolic precipitation [6–11]. Studies dedicated to the extraction from wood of high molecular weight hemicelluloses are scarce. The extraction of polymeric hemicelluloses from wood is limited by the structure of the plant cell walls. In fact, the inherent structure and the composition of native lignocellulosic materials make the access to hemicelluloses hindered [12]. Overcoming the recalcitrance of lignocellulosic biomass through physico-chemical pretreatments has been the subject of extensive literature in the context of 2G bioethanol [13,14]. These pretreatments act either by decomposing the structure of the lignin and carbohydrates of the vegetal matrix and/or by creating cracks in the fiber wall to make the cellulose more accessible to enzymes. Hemicelluloses extraction have been described by hydrothermal treatment at high temperatures (\geq 170 °C) [10,15], by chemical extraction (alkaline) [16–19] and ionic liquids [20], by pressured hot water [21,22], and by microwave heat-fractionation (> 180 °C) [23–25].

In previous papers, we described the optimization of hemicelluloses extraction from spruce wood using physical activations including steam explosion (STEX), microwave assisted extraction (MAE) and high voltage electrical discharges (HVED) [26–28]. In this work we assessed the effect of these pretreatment technologies on the extraction of high molecular weight hemicelluloses and thus the effect on the resulting films properties. Extracts have been fully characterized, hemicelluloses-based films have been produced by casting and the oxygen permeability, light transmittance and the mechanical properties have been examined. The impact of the pretreatment step on the properties of the hemicelluloses and the films produced is discussed.

2. Materiel and method

2.1 Raw material

Spruce sawdust with a particle size of 1 to 5 mm was produced from a spruce tree from the Lorraine region in France and stored at room temperature in sealed polyethylene bags in the dark until extraction. The average moisture content of the raw material was 9.93% w/w. The hemicelluloses content of the sawdust (~30% w/w dry wood) was calculated by analyzing noncellulosic monosaccharides of spruce wood according to NREL/TP-510-42618 method [29].

2.2 Impregnation

For HVED and MAE a mass of 20 g of spruce sawdust was pre-soaked with a solution of 1M sodium hydroxide or water (ratio solid:liquid = 1:7). The sawdust was left for one night 15h) before treatment at room temperature. The same procedure was followed for STEX pretreatment, but with 50 g of sawdust instead of 20 g. In next paragraphs, Water Pre-soaked Samples are named (WPS) and Sodium hydroxide Pre-soaked Samples are named (SPS).

2.3 Extraction procedure

2.3.1 HVED pretreatment

A. Pretreatment

HVED pretreatment was carried out using a high voltage pulsed power 40 kV-10 kA generator (Basis, Saint Quentin, France), coupled to a 1-liter cylindrical batch treatment chamber. The HVED treatment chamber was equipped with needle-plate geometry electrodes. The diameters of stainless-steel needle and the grounded disk electrodes were 10 and 35 mm,

respectively. The distance between the electrodes was 10 mm. The energy was stored in a set of low-inductance capacitors, which were charged by the high-voltage power supply. The electrical discharges were generated by electrical breakdown in the medium of extraction (liquid) at the peak pulse voltage of $40~\rm kV$.

In all experiments the liquid-to-solid ratio was fixed at 15 (w/w). The HVED generator (40 kV, 10 kA) provided pulses of a sine form with a pulse repetition rate of 0.5 Hz.

B. Diffusion

The diffusion step was added in order to facilitate the transfer of hemicelluloses chains from wood matrix to the extracellular medium. Temperature during HVED treatment was 50 °C. In order to maintain mild conditions of extraction (low temperature, low decrease of pH), the diffusion was carried out in an Erlenmeyer flask under reflux at 50°C during 3 h with agitation.

A pretreatment at 4 ms was chosen as a reference for extraction with HVED based on previous work [28].

2.3.2 Microwave pretreatment

A. Pretreatment

MAE experiments for the extraction of hemicelluloses from spruce sawdust were carried out using a microwave laboratory system (230V-50 Hz, NEOS-GR, Milestone, Italy). This monomode apparatus operates at 2.45 GHz with maximum delivered power of 900 W regulated in 10-Watt increments with a temperature and power feedback/control. This instrument was equipped with time controller. The experiments were performed at atmospheric pressure. Time and power were controlled and followed by the software. The MAE experiments were conducted in a glass extraction vessel. The samples were treated for 1h using different

selected powers. Indeed, the effects of microwave irradiation, nature of solvent and consumed energy were studied. The liquid-to-solid ratio was fixed at 7 during microwave treatment.

B. Diffusion

After microwave treatment, supplementary diffusion step was done by a heating under reflux at low temperature to avoid degradation of polymeric chains (70 °C for 3 h). The liquid-to-solid ratio was fixed at 15 (w/w).

A treatment at 573 Watts was chosen as reference for MAE based on previous studies [26].

2.3.3 Steam explosion

Soaked sawdust was placed into a 2-liter reactor with heat jacket and automatic control for steam pressure and sampler residence time. The biomass was treated at different temperatures by injecting a saturated steam into a pressure resistance chamber. After a given reaction time, the steam saturated biomass was released into a discharge tank as well the biomass.

A treatment at 190 °C for 10 min was chosen as reference for steam explosion extraction based on previous work [27].

The reference conditions chosen for HVED, MAE, and STEX are based on the previous studies. For each pretreatment, these conditions gave hemicelluloses with the highest molecular mass [26, 27,28].

2.4 Hemicelluloses recovery

After extraction, the obtained suspension was filtered on qualitative filter paper with retention particle size of $5{\text -}13~\mu m$ (VWR International, Fontenay-sous-Bois, France). The volume and final pH of the extract solutions were measured at room temperature shortly after the extraction. The liquid fraction from 1M NaOH impregnated sawdust was neutralized to a pH of $5.5{\text -}6$ by a solution of 72~% H₂SO₄. 10 mL were taken from the

filtered extract for analyses. The extract solution was concentrated by vacuum evaporation using a water bath at 50 °C. To precipitate high-molecular weight hemicelluloses, four volumes of ethanol (95%) were added to the liquid extracts. The liquid phase was separated from the precipitated hemicelluloses by settling at room temperature and decantation. Hemicelluloses were further separated from the remaining liquid by centrifugation at 3724 g for 10 min at room temperature. The precipitated hemicelluloses were re-dissolved in distilled water and then dialyzed with a dialysis membrane with a cut-off of 3.4 kDa (Spectrum Laboratories, Inc., Rancho Dominguez, CA, USA). Finally, dialyzed hemicelluloses solutions were freeze-dried.

Calculated yield represents the weight of recovered hemicelluloses powder related to dry

2.5 Measurement of monosaccharides and uronic acids using HAPE-PAD

The monosaccharides content of the soluble fraction was analyzed by ionic chromatography according to NREL/TP-510-42618 procedure. After acid hydrolysis of samples, sugars and uronic acids were quantified by HAPE-PAD (ICS-3000 Dionex, Dionex Corp., Sunnyvale, USA) equipped with a Dionex CarboPacTM PA-20 (3 × 150 mm) analytical column. Filtered (0.20 μm) samples (20 μL) were eluted at 35°C and at 0.4 mL.min⁻¹ with the following composition: pure water 99.2 %/250 mM NaOH 0.8%: 0–20 min; pure water 75 %/250 mM NaOH 20%/ NaOCOCH₃ (1 M)- NaOH (20 mM) 5% 20–37 min; and pure water 40%/250 mM NaOH 20%/NaOCOCH₃ (1 M)- NaOH (20 mM) 40 % 37–41 min. Each elution was followed by a wash and a subsequent equilibration step. External sugar and uronic acid standards were used for calibration (7 points per curve). The reagents and standards are provided by Sigma-Aldrich and Fisher Scientific.

2.6 Acetyl content

wood weight.

Acetyl content of extracted hemicelluloses was calculated by measuring the acetic acid concentration after a saponification reaction. Acetic acid was analyzed according to NREL/TP-510-42623 method using an Ultimate 3000 HPLC system.

Acetic acid was separated in 45 min on an Agilent Hi-Plex H column at 55 °C with an isocratic flow rate of 0.4 mL.min⁻¹ with sulfuric acid (5. 10⁻³ M) as an eluant and detected by UV at 210 nm. An external calibration was performed with six calibration points per standard.

Reagents and standards were provided by Sigma-Aldrich.

2.7 Gel filtration chromatography

A Shimadzu Prominence HPLC system was used to estimate the relative molecular weight distribution of hemicelluloses by gel permeation chromatography. The stationary phase was composed of two columns linked in series: Phenomenex Polysep GFC-P as a guard column (7.8×35 mm), Phenomenex Polysep GFC-P3000 and GFC-P2000 as analytical columns (7.8×300 mm). Sodium nitrate (0.25 M) was used as an eluent with a 0.5 mL.min⁻¹ flow rate. Samples were solubilized in sodium nitrate (0.25 M) solution and filtered (0.45 μm) and 20 μL are injected. Samples were separated at 30 °C and detection was done with a Refractive Index Detector (Shimadzu RID-20A). Solutions (1 mg.ml⁻¹) of dextran standards with molecular weights of 1; 5; 12; 24; 50 and 80 kDa were used to prepare the calibration curve.

2.8 Soluble lignin

The acid-soluble lignin (ASL) content of hemicelluloses was determined by solubilizing hemicelluloses and measuring the absorbance at 205 nm according to the laboratory analytical procedure (LAP) provided by the National Renewable Energy Laboratory [29]

% ASL =
$$\frac{(Abs_{205 nm} \times V_t \times Dilution \times 100)}{\varepsilon \times DM_i \times Pathlength}$$
 Eq. (1)

where V_t is the total volume of sample (L); ε is the absorptivity of biomass at specific wavelength and DM_i is the initial dry matter (g).

2.9 Preparation of films

Films were prepared from hemicelluloses extracted by pretreatments according to the proposed procedure of Mikkonen (2010). Hemicelluloses powder were dispersed in distilled water (10 g.L⁻¹) under magnetic stirring at 90 °C for 10 min. Sorbitol was then added at 40 wt% of the weight of hemicelluloses. Sorbitol was used as plasticizer for all films, because was recently shown in hemicellulose films to result in more stable plasticization (less migration of plasticizer) [30]. The suspension was dispersed a second time under magnetic stirring at 60 °C for 5 min, then degassed by ultrasonication, cast into Teflon Petri dishes, and dried at 60 °C.

2.10 Characterization of films

2.10.1 Mechanical properties

The mechanical properties of the prepared films were determined at 46 % RH using a universal testing machine Lloyd instrument (AMETEK, United Kingdom) according to ASTM D882. These properties consisted of elongation at break (%), tensile strength (kPa) and Young's modulus (kPa). Sample films of 2 cm × 6 cm (analyzed area = 3.5 cm × 2 cm) uniaxially stretched (with a constant speed of 10 mm.min⁻¹). The stress–strain curves were recorded and analyzed with Nexygen software.

2.10.2 Oxygen permeability determination

A. Oxygen transmission rate

The oxygen transmission rate (OTR) was measured with an oxygen permeation analyzer (8001 Oxygen Permeation Analyzers, SYSTECH Illinois) at 23 °C and 0 % RH. The apparatus allows a direct measurement of the oxygen without using complex extrapolations. The oxygen permeability (OP) (cm³.µm.m⁻².day⁻¹.kPa⁻¹) was then calculated by the flowing equation:

 $OP = OTR x \frac{X}{\Delta p}$ Eq. (2)

where, X is the film thickness (μ m) and Δp is the partial pressure difference of O₂ across the film (kPa).

B. Thickness measurement

The thickness of the films was photographed by a scanning electron microscope (HITACHI, TM 3000). The thickness of the films was then measured by the software (Image Pro Premier). No preparation was made before the analysis, the films were cut in the form of small rectangles and placed directly on the microscope. The thickness was taken in 3 points on each film and then the average of three films was calculated (μ m).

2.10.3 Light transmittance

The light transmittances of the films were scanned from 190 to 900 nm wavelength using a Shimadzu UV-vis spectrophotometer (Libra S32, Biochrom, Lagny-sur- Marne, France).

2.11 Statistical analysis

All experiments were conducted at least in duplicates. The means and error bars were calculated and were represented in all figures.

3. Results and discussion

3.1 Hemicelluloses extraction yields and molecular weights

Fig. 1 shows the extraction yields and molecular weight of polymeric hemicelluloses recovered after neutral and basic pretreatment (WPS and SPS respectively). Three different pretreatment technologies have been compared: steam explosion (190 °C, 10 min), microwave at atmospheric pressure (100°C, 1 h) and high voltage electrical discharges (50 °C, 4 ms).

It appears from Fig. 1. A that STEX gave higher extraction yields (64 and 66 mg.g⁻¹ DW for

It appears from Fig. 1. A that STEX gave higher extraction yields (64 and 66 mg.g⁻¹ DW for WPS and SPS respectively) than MAE (12.8 and 31.8 mg.g⁻¹ DW for WPS and SPS respectively) and HVED (8 and 19.8 mg.⁻¹ DW for WPS and SPS respectively). STEX relies on the extraction of hemicelluloses chains from wood matrix by autohydrolysis (due to an auto-catalyzed acid hydrolysis). During the steaming stage of STEX performed at 190 °C - 10 min after a water impregnation (WPS), hemicelluloses carboxylic acids generated acidic conditions which are responsible for the hydrolysis of glycosidic bonds. As a result, hemicellulosic chains with a relatively low molecular weight ($M_{\rm w} \sim 20$ kDa) (Fig. 1. B) and high amount of monomer sugars (2 mg. g⁻¹ DW) have been isolated. For basic impregnation (SPS), significantly higher molecular mass of hemicelluloses ($M_{\rm w} \sim 52.4$ kDa) have been recovered associated with a lower concentration of monosaccharides (less than 0.1 mg. g⁻¹ DW).

The molecular weight of hemicelluloses extracted by MAE (56.30 kDa and 66 kDa from WPS and SPS fraction respectively) were higher than those obtained by STEX and HVED. Based on literature data, microwave irradiations involve the disruption of wood fibers which is due to the selective interaction of microwaves with the inhomogeneous lignocellulosic materials [31]; The HVED pretreatment gave hemicelluloses with $M_{\rm w} \approx 44.7$ and 55.4 kDa from WPS and SPS fraction respectively. HVED pretreatment primarily relies only on the physical and mechanical effects caused by electrical discharges since the reached temperature during the pretreatment is relatively low (50 °C). The application of HVED-treatment results in generation of shockwaves. These shockwaves may play an important role in the raw material fragmentation, thus facilitating hemicelluloses extraction [32]. The formation of the shock waves in liquid medium is often followed by the formation of cavitation bubbles. The combined effect of shockwaves and cavitation bubbles may improve the disruption and the destabilization of cell walls [32-34].

283

284

285

286

287

288

289

290

291

292

293

294

295

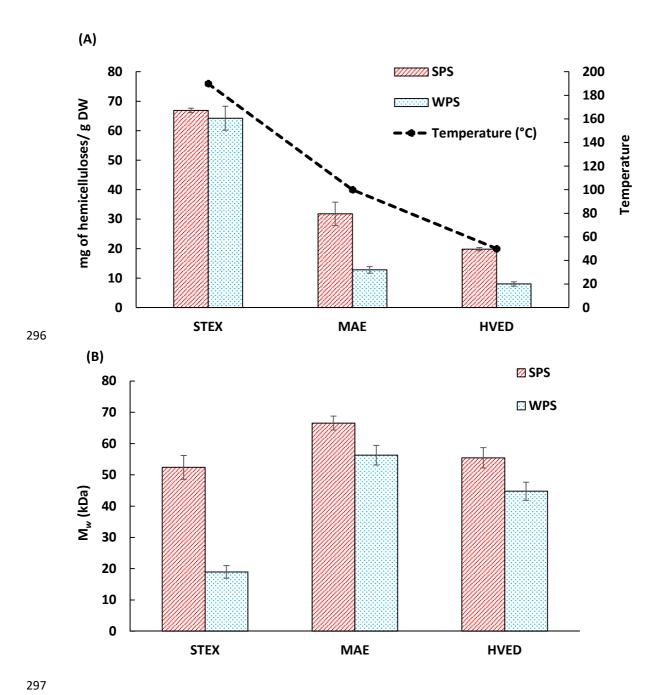


Fig. 1. Yield of extraction of hemicelluloses (A) and molecular mass analysis (B).

3.2 Sugar composition, acetylation degree and phenolics content of extracted hemicelluloses

The monomeric sugar compositions of the hemicellulosic fractions have been established after acid hydrolysis by ionic chromatography. From Fig. 2 it appears that the presoaking conditions strongly influenced the selectivity of extraction. For WPS, mannose is the

dominant sugar (41–52%), followed by galactose (10–28%), glucose (12–18%). Concerning SPS, xylose and arabinose are the most abundant (55–69% and 8–13% respectively), and mannose is present in low amounts. These observations are in agreement with those reported by Perez et al. [35] who have found that spruce hemicelluloses extracted in acidic conditions are primarily composed of galactoglucomannans with a high proportion of mannans (at least 45%, up to 57%), then glucans (16 to 25%) and galactans (13 to 19%). Some arabinoxylans are also present (>15%), while, the hemicelluloses obtained in basic conditions are a mixture of arabinoxylans and galactoglucomannans with a heavily contamination with lignin (> 18%). According to Svard et al. [36], the sugar composition of hemicelluloses extracted from lignocellulosic biomass is a function of the extraction pH because their solubility is affected by the substituents on the polymeric chain [37]. As a result, neutral and acidic media could promote the solubilization of water soluble AcGGM [25]. On the other hand, basic medium yielded a xylose-rich extract because of the methyl glucuronic acid and arabinose substituents of AGX [38,39]. It can also be observed that with STEX-WPS and HVED-SPS, higher amounts of xylose and mannose were detected respectively.

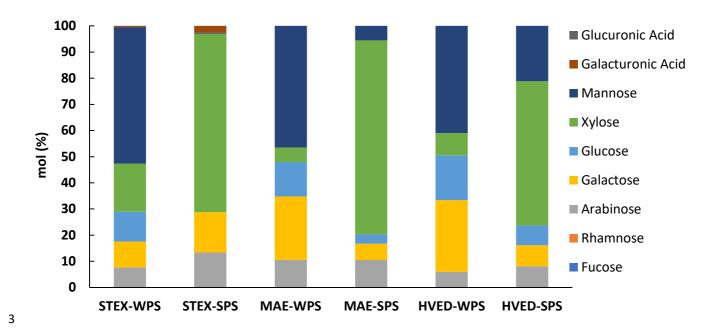


Fig. 2. Sugar composition of extracted hemicelluloses from WPS (A) and SPS (B)

The acetylation degree of extracted hemicelluloses from WPS has been determined by HPLC after saponification and are given in Fig. 3. The molar Ac/Man ratios were used as a measure for the acetylation degree (AD). As expected, hemicelluloses recovered from SPS are totally deacetylated due to the saponification of acetyl moieties in basic conditions (results are not shown). After water presoaking, the AD for hemicelluloses extracted by STEX (AD = 0.36) is closed to the values reported for native AcGGM, determined by NMR and titration methods [8,40] and higher compared to those reported in previous studies for AcGGM recovered from TMP process and from spruce wood [41,42]. Hemicelluloses from MAE and HVED displayed a lower AD (0.1 and 0.07 respectively). From this result, it can be concluded that STEX pretreatment allows to extract slightly modified and highly acetylated AcGGM oligomers from spruce.

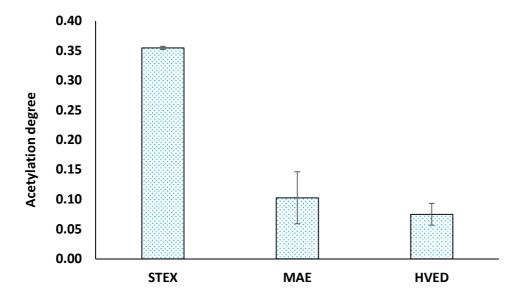


Fig. 3. Acetylation degree of extracted hemicelluloses from WPS

The hemicellulosic fractions recovered after precipitation and dialysis contained minor amounts of lignin. As shown in Fig. 4, the lignin content is a function of the extraction conditions. Higher amounts of lignin were detected for hemicelluloses extracted from SPS. This can be explained by the well-known delignification reactions in basic media, producing small fragments of soda lignin recovered in the liquid stream with the polysaccharides. Higher

lignin contents were observed for STEX compared to MAE and HVED because of the higher temperature used during the steaming step. The presence of lignin fraction co-extracted with hemicelluloses in basic conditions (lignin-hemicellulose complexes), may restrict the dissolution of certain hemicellulose fractions especially for (STEX SPS) and could affect their molecular mass.

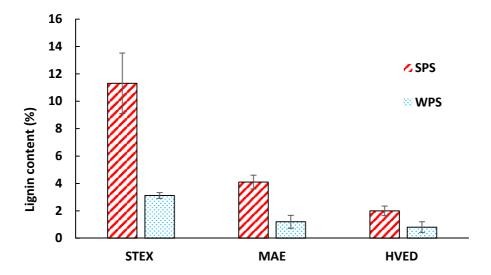


Fig. 4. Lignin content of extracted hemicelluloses

3.3 Characterization of films

The extracted hemicelluloses from each pretreatment and from both conditions (SPS and WPS) were used to prepare films by a casting procedure in the presence of 40% of sorbitol used as a plasticizer. The resulting films (Fig. 5) have been analyzed in terms of oxygen permeability, mechanical strength and light transmittance and then compared to starch film.




Fig. 5. Aspect of film made from hemicelluloses extracted from SPS.

3.3.1 Mechanical strength

Results of mechanicals tests are given in Table 1. Elongation at break is the ratio between changed length and initial length after breakage of the film (elastic and plastic deformations). This factor indicates the ability of the film to resist to the changes of the shape without cracking. The highest elongation was found for MAE SPS (6.55%) followed by HVED SPS (6.3%), HVED WPS (5.65%) and MAE WPS (4.95%). The elongation of starch film was 8.45%. Films from STEX showed low elongation, especially for STEX WPS, which is due principally to the low molecular weight of hemicelluloses ($M_w \sim 14$ kDa). Considering the films composition (cf. Fig. 4), the higher lignin content of films obtained after STEX SPS might be responsible for their lower mechanical properties. In accordance with Westbye et al. (2007), the relatively high lignin content in the hemicelluloses extract ($\approx 11\%$ w/w, Fig. 4) could impact the film formation and decrease its mechanical performance because of lignin agglomeration and uniform dispersion that had a negative effect on the mechanical strength of films.

Tensile tests measure the force required to break the sample and the extent to which the specimen stretches or elongates to that breaking point. The tensile strength of films was

interestingly found to be independent on the type of pretreatment and the composition of 369 hemicelluloses. In comparison, the tensile strength of films from hemicelluloses extracted 370 from SPS was higher than those from WPS. Thus, the tensile strength of HVED SPS (16.48 371 MPa) films was higher compared to STEX SPS and MAE SPS films (8.85 and 8.44 MPa 372 respectively). 373 Mikkonen et al. [5] have found that the tensile strength and the elongation at break of films is 374 dependent on the degree of polymerization (DP) of hemicellulose chains. The elongation at 375 break of guar gum-based films reached a maximum at medium low polymerization, and the 376 tensile strength reached a maximum at medium high and medium low polymerization. In our 377 study a DP between 254 and 406 was found to be the optimum value for high elongation at 378 break (> 4.95 %) which match with HVED SPS, HVED WPS, MW WPS and MAE WPS 379 films. The high amount of lignin in STEX SPS films reduces its elongation at break. The 380 highest value of tensile strength was for HVED SPS films (16.48 MPa) which means that DP 381 of 338 is the optimum value for high tensile strength. 382 Young's modulus (E) is a mechanical property that measures the stiffness of a solid material. 383 The values of E was very close for all films made from hemicelluloses extracted in basic 384 medium due to their high DP (>238). For STEX WPS film, the Young's modulus is very low 385 (E = 42.4 MPa) due to the lowest DP of hemicelluloses (DP = 85). 386 The mechanical properties of pure spruce hemicellulose films can be improved by mixing 387 them with other polysaccharides. For example, addition of microfibrillated cellulose (MFC) as 388 reinforcement can enhance film performance. GGM from spruce reinforced with MFC gave 389 films with a high Young's modulus (0.8–1 GPa) and elongation at break at 3–5% [43]. 390 Arabinoxylan from rye blended with MFC resulted in higher film characteristics (Young's 391 modulus: 2–2.5 GPa and elongation at break: 5–10%) [44]. 392

Table 1: Mechanical properties of hemicellulose films

	Young's Modulus (MPa)		Tensile Strength (MPa)		Elongation at break (%)	
	Average	SD	Average	SD	Average	SD
HVED WPS	149.5	19.1	3.0	0.2	5.7	0.3
HVED SPS	402.4	5.0	16.5	1.3	6.3	0.5
MAE WPS	255.1	20.1	5.2	0.0	5.0	0.3
MAE SPS	331.4	15.0	8.4	2.8	6.6	0.4
STEX WPS	42.4	2.3	0.9	0.1	3.3	0.0
STEX SPS	366.3	0.2	8.9	0.0	0.1	0.1
Starch	1279.1	46.1	23.1	2.2	8.5	0.0

3.3.2 Oxygen permeability

Polysaccharides are generally a good oxygen barrier. The hydrogen bonds of polysaccharides contribute to good packing of the material and thus a low permeability of gas. The oxygen permeability (OP) of prepared films is shown in Table 2. The results show that values of the OP of films from hemicelluloses are lower than 10 cm³.µm.day⁻¹.kPa⁻¹, thus they can be considered as a good oxygen barrier for food packaging [45]. The oxygen permeability of films made from hemicelluloses extracted from SPS is slightly lower than those extracted from WPS. The high amount of lignin present in these films and the sugar composition of hemicelluloses can explain this difference. In fact, it was reported that the presence of lignin and native intermolecular and intramolecular hemicelluloses—lignin interactions in hemicellulose-based coatings applied on polyethylene terephthalate films decrease the OP up to more than 5-fold compared with the coatings obtained with purified spruce hemicelluloses

[46]. This property of lignin could provide a new application of spruce hemicelluloses without 407 delignification of wood or high refining procedure. In this sense, the pretreatment with STEX 408 of SPS might be thought to be more advantageous compared to other pretreatments since the 409 lignin contents of these hemicelluloses was significantly higher and could lead to better 410 oxygen barrier properties on the basis of our results and those reported by Zhu Ryberg et al. 411 [46] and Bahcegul et al. [47]. 412 The type of pretreatment (STEX, MAE, HVED) did not significantly affect the OP of the 413 resulting films. The OP of spruce hemicellulose films in our study are near to films from 414 AcGGM-alginate (0.6 cm³.µm.day⁻¹kPa⁻¹) [4], Rye bran arabinoxylan (0.87 cm³ µm.day⁻¹ 415 ¹.kPa⁻¹at 50 % RH) [48] and lower than those from Konjac tuber glucomannan (6.1 cm³. 416 μm.day⁻¹.kPa⁻¹at 50 % RH) [30], Locust bean galactomannan (18 cm³. μm.day⁻¹.kPa⁻¹at RH 417 50-75%) [30]. Furthermore the OP obtained for those films are lower than those of 418 conventional petroleum-based barrier materials at (23 °C - 50 % RH), such as polyethylene 419 terephthalate 1,000-5,000 cm³.µm.m⁻².day⁻¹.atm⁻¹ which correspond to 10-50 cm³.µm.m⁻².day⁻¹ 420 ¹.kPa⁻¹, and polypropylene 50,000-10,000 cm³.µm.m⁻².day⁻¹.atm⁻¹ which correspond to 500-421 100 cm³.um.m⁻².day⁻¹.kPa⁻¹ [49]. 422

423

424

425

426427

428

429

Table 2: Oxygen permeability of films

	OP (cm ³ .μm. r	OP (cm ³ .µm. m ⁻² .day ⁻¹ . kPa ⁻¹)		
Film	Average	SD		
HVED SPS	0.75	2.25E-03		
HVED WPS	0.83	2.25E-03		
STEX SPS	0.73	4.50E-03		
STEX WPS	0.80	2.25E-03		
MAE SPS	0.67	0.00E+00		
MAE WPS	0.81	2.25E-03		
Starch	0.7	0.00E+00		

3.3.3 Light transmittance

Light exposure may lead to some adverse effects on foods. It is well known that the light exposure may catalyze some reactions which are considered to be complex in nature and the most-pronounced effects are observed with light in the lower wavelengths of the visible spectrum and in the UV spectrum [50]. The damage caused by light exposure on food may be summarized as the oxidation of fats and oils, the formation of unpleasant off-flavors, losses of vitamins A, B, C and the discoloration of pigments [50]. Fig. 6 shows that hemicellulose-based films block the light transmission mostly in UV region (190-400 nm). In accordance with the lignin contents and the colors of the films, WPS- films are almost transparent in the visible area of spectrum in contrast to films produced from hemicelluloses extracted in basic medium (11.3, 4.1 and 2 % for STEX-SPS, MAE-SPS and HVED-SPS hemicelluloses respectively). Film from starch did not affect the light transmittance significantly in the UV

region. All GGM containing films showed a drop in the UV region (278 nm). Films rich with ARX and lignin are opaque in the UV region of the spectra.

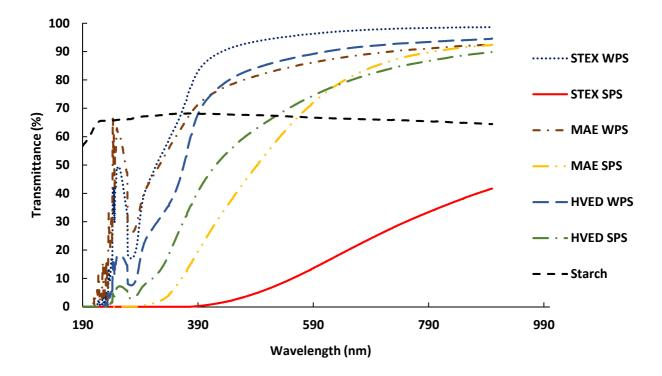


Fig. 6. Light transmittance of films

Conclusion

The extraction of polymeric hemicelluloses by steam explosion, high voltage electrical discharges and microwave assisted extraction pretreatments of impregnated spruce sawdust was investigated. The study has shown that the impregnation in water have promoted the solubilization of GGM with low lignin content (% ASL < 3.12 %) while the impregnation in basic solution has promoted the solubilization of ARX with a higher lignin contamination (2 < ASL % < 11.5). The results have shown that the operating conditions of pretreatment especially temperature and pH, were the main reason behind the differences of yield and molar mass observed between pretreatments. STEX was found to be more efficient for the extraction of high amounts of low molecular mass hemicellulose chains followed by MAE and HVED. Films prepared from hemicelluloses with high content of lignin (STEX SPS) present a good barrier property and a very low light transmittance, but weaker mechanical strength. Films from HVED pretreatments also present a good barrier to oxygen and have a good mechanical characteristic compared to MAE and STEX films.

Acknowledgment:

This work was financially supported by SOFREN Company and ANRT "Agence National de la Recherche et de la Technologie". The authors appreciate the financial support from SOFREN and ANRT. LERMAB is supported by the French National Research Agency through the Laboratory of Excellence ARBRE (ANR-12- LABXARBRE-01). LIBio is acknowledged for the assistance in films characterization.

482

483

References

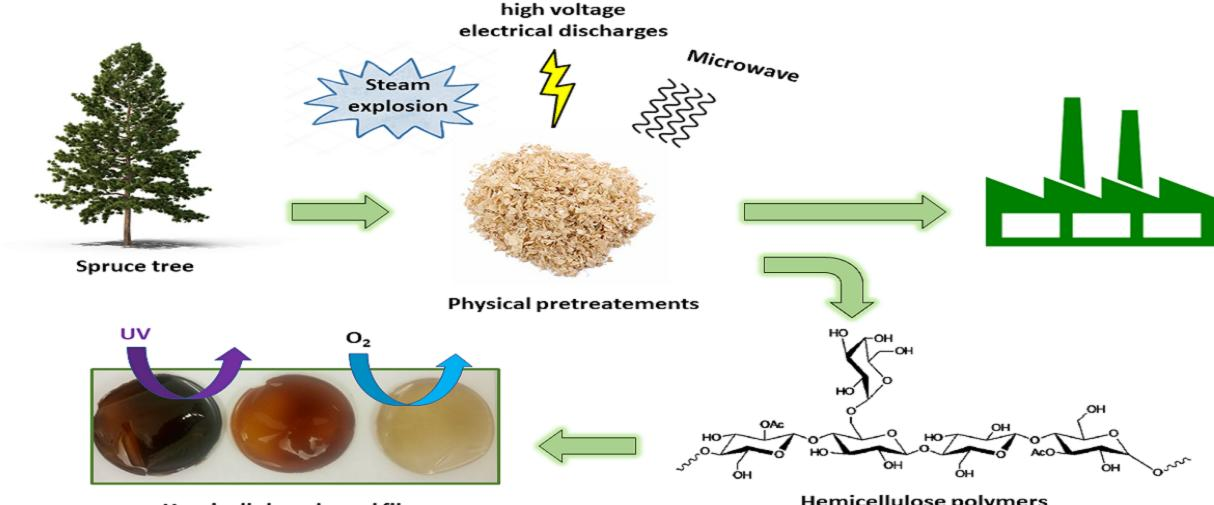
- 484 [1] A.F. Pomes, Zein in encyclopedia of polymer science and technology, Plast. Resins Rubbers 485 Fibers. 15 (1971) 125–132.
- N.M.L. Hansen, D. Plackett, Sustainable Films and Coatings from Hemicelluloses: A Review, Biomacromolecules. 9 (2008) 1493–1505. https://doi.org/10.1021/bm800053z.
- 488 [3] K.S. Miller, J.M. Krochta, Oxygen and aroma barrier properties of edible films: A review, 489 Trends Food Sci. Technol. 8 (1997) 228–237. https://doi.org/10.1016/S0924-2244(97)01051-0.
- J. Hartman, A.-C. Albertsson, M.S. Lindblad, J. Sjöberg, Oxygen barrier materials from
 renewable sources: Material properties of softwood hemicellulose-based films, J. Appl. Polym.
 Sci. 100 (2006) 2985–2991. https://doi.org/10.1002/app.22958.
- 493 [5] K.S. Mikkonen, H. Rita, H. Helén, R.A. Talja, L. Hyvönen, M. Tenkanen, Effect of 494 Polysaccharide Structure on Mechanical and Thermal Properties of Galactomannan-Based Films, 495 Biomacromolecules. 8 (2007) 3198–3205. https://doi.org/10.1021/bm700538c.
- 496 [6] A. Andersson, T. Persson, G. Zacchi, H. Stålbrand, A.-S. Jönsson, Comparison of diafiltration 497 and size-exclusion chromatography to recover hemicelluloses from process water from 498 thermomechanical pulping of spruce, Appl. Biochem. Biotechnol. 137–140 (2007) 971–983. 499 https://doi.org/10.1007/s12010-007-9112-9.
- T. Hannuksela, P. Fardim, B. Holmbom, Sorption of spruce O-acetylated galactoglucomannans onto different pulp fibres, Cellulose. 10 (2003) 317–324. https://doi.org/10.1023/A:1027399920427.
- T. Hannuksela, C. Hervé du Penhoat, NMR structural determination of dissolved O-acetylated galactoglucomannan isolated from spruce thermomechanical pulp, Carbohydr. Res. 339 (2004) 301–312. https://doi.org/10.1016/j.carres.2003.10.025.
- 506 [9] Pranovich, Separation and preparative isolation of galactoglucomannan from TMP-water., Rep. C13-95 A° Bo Akad. Univ. Lab. For. Prod. Chem. TurkuA° Bo Finl. (1995).
- 508 [10] T. Song, A. Pranovich, B. Holmbom, Hot-water extraction of ground spruce wood of different particle size, BioResources. 7 (2012) 4214–4225. https://doi.org/10.15376/biores.7.3.4214-4225.
- 510 [11] S. Willför, R. Sjöholm, C. Laine, M. Roslund, J. Hemming, B. Holmbom, Characterisation of 511 water-soluble galactoglucomannans from Norway spruce wood and thermomechanical pulp, 512 Carbohydr. Polym. 52 (2003) 175–187. https://doi.org/10.1016/S0144-8617(02)00288-6.
- 513 [12] Sjöström, Wood Chemistry, Elsevier, 1993. https://doi.org/10.1016/C2009-0-03289-9.

- 514 [13] P. Alvira, E. Tomás-Pejó, M. Ballesteros, M.J. Negro, Pretreatment technologies for an efficient
- bioethanol production process based on enzymatic hydrolysis: A review, Bioresour. Technol.
- 516 101 (2010) 4851–4861. https://doi.org/10.1016/j.biortech.2009.11.093.
- 517 [14] C. Conde-Mejía, A. Jiménez-Gutiérrez, M. El-Halwagi, A comparison of pretreatment methods
- for bioethanol production from lignocellulosic materials, Process Saf. Environ. Prot. 90 (2012)
- 519 189–202. https://doi.org/10.1016/j.psep.2011.08.004.
- 520 [15] J. Krogell, E. Korotkova, K. Eränen, A. Pranovich, T. Salmi, D. Murzin, S. Willför,
- 521 Intensification of hemicellulose hot-water extraction from spruce wood in a batch extractor –
- 522 Effects of wood particle size, Bioresour. Technol. 143 (2013) 212–220.
- 523 https://doi.org/10.1016/j.biortech.2013.05.110.
- 524 [16] P. Capek, M. Kubacková, J. Alföldi, L. Bilisics, D. Lisková, D. Kákoniová,
- Galactoglucomannan from the secondary cell wall of Picea abies L. Karst, Carbohydr. Res. 329
- 526 (2000) 635–645.
- 527 [17] I. Gabrielii, P. Gatenholm, W.G. Glasser, R.K. Jain, L. Kenne, Separation, characterization and
- 528 hydrogel-formation of hemicellulose from aspen wood, Carbohydr. Polym. 43 (2000) 367–374.
- 529 https://doi.org/10.1016/S0144-8617(00)00181-8.
- 530 [18] S.F. Curling, P.A. Fowler, C.A.S. Hill, Development of a method for the production of
- hemicellulosic gels from Sitka spruce, Carbohydr. Polym. 69 (2007) 673-677.
- https://doi.org/10.1016/j.carbpol.2007.02.003.
- 533 [19] C. Alvarez-Vasco, X. Zhang, Alkaline hydrogen peroxide pretreatment of softwood:
- Hemicellulose degradation pathways, Bioresour. Technol. 150 (2013) 321–327.
- 535 https://doi.org/10.1016/j.biortech.2013.10.020.
- 536 [20] I. Anugwom, P. Mäki-Arvela, P. Virtanen, S. Willför, R. Sjöholm, J.-P. Mikkola, Selective
- extraction of hemicelluloses from spruce using switchable ionic liquids, Carbohydr. Polym. 87
- 538 (2012) 2005–2011. https://doi.org/10.1016/j.carbpol.2011.10.006.
- 539 [21] T. Song, A. Pranovich, I. Sumerskiy, B. Holmbom, Extraction of galactoglucomannan from
- spruce wood with pressurised hot water, Holzforschung. 62 (2008) 659–666.
- 541 https://doi.org/10.1515/HF.2008.131.
- 542 [22] G. Gallina, Á. Cabeza, H. Grénman, P. Biasi, J. García-Serna, T. Salmi, Hemicellulose
- extraction by hot pressurized water pretreatment at 160oC for 10 different woods: Yield and
- molecular weight, J. Supercrit. Fluids. (2017). https://doi.org/10.1016/j.supflu.2017.10.001.
- 545 [23] T.A. Gulbrandsen, I.A. Johnsen, M.T. Opedal, K. Toven, K. Øyaas, A. Pranovich, J.-P. Mikkola,
- B.H. Hoff, Extracting hemicelluloses from softwood and bagasse as oligosaccharides using pure
- water and microwave heating, Cell Chem Tech. 49 (2015) 117–126.
- 548 [24] M. Palm, G. Zacchi, Extraction of hemicellulosic oligosaccharides from spruce using microwave
- oven or steam treatment, Biomacromolecules. 4 (2003) 617–623.
- 550 https://doi.org/10.1021/bm020112d.

- 551 [25] J. Lundqvist, A. Teleman, L. Junel, G. Zacchi, O. Dahlman, F. Tjerneld, H. Stålbrand, Isolation
- and characterization of galactoglucomannan from spruce (Picea abies), Carbohydr. Polym. 48
- 553 (2002) 29–39. https://doi.org/10.1016/S0144-8617(01)00210-7.
- 554 [26] M. Chadni, O. Bals, I. Ziegler-Devin, N. Brosse, N. Grimi, Microwave-assisted extraction of
- high-molecular-weight hemicelluloses from spruce wood, Comptes Rendus Chim. (2019).
- 556 https://doi.org/10.1016/j.crci.2019.07.002.
- 557 [27] M. Chadni, N. Grimi, O. Bals, I. Ziegler-Devin, N. Brosse, Steam explosion process for the
- selective extraction of hemicelluloses polymers from spruce sawdust, Ind. Crops Prod. 141
- 559 (2019) 111757. https://doi.org/10.1016/j.indcrop.2019.111757.
- 560 [28] M. Chadni, N. Grimi, I. Ziegler-Devin, N. Brosse, O. Bals, High voltage electric discharges
- treatment for high molecular weight hemicelluloses extraction from spruce, Carbohydr. Polym.
- 562 222 (2019) 115019. https://doi.org/10.1016/j.carbpol.2019.115019.
- 563 [29] NREL/TP-510-42618, B. Hames, R. Ruiz-Peinado, C. Scarlata, W.J. Sluiter, D. Templaton, A.D.
- 564 Crocker, M.D. Sluiter, Determination of structural carbohydrates and lignin in biomass,
- Technical Report NREL/TP-510-42618, National Renewable Energy Laboratory, Golden, CO,
- 566 (2010). https://www.scienceopen.com/document?vid=a3e04a5d-b049-4506-9739-b0c71a39b992
- 567 (accessed October 8, 2018).
- 568 [30] K.S. Mikkonen, M.I. Heikkilä, H. Helén, L. Hyvönen, M. Tenkanen, Spruce
- galactoglucomannan films show promising barrier properties, Carbohydr. Polym. 79 (2010)
- 570 1107–1112. https://doi.org/10.1016/j.carbpol.2009.10.049.
- 571 [31] Z. Hu, Z. Wen, Enhancing enzymatic digestibility of switchgrass by microwave-assisted alkali
- pretreatment, Biochem. Eng. J. 38 (2008) 369–378. https://doi.org/10.1016/j.bej.2007.08.001.
- 573 [32] N. Boussetta, M. Turk, C. De Taeye, Y. Larondelle, J.L. Lanoisellé, E. Vorobiev, Effect of high
- voltage electrical discharges, heating and ethanol concentration on the extraction of total
- polyphenols and lignans from flaxseed cake, Ind. Crops Prod. 49 (2013) 690–696.
- 576 https://doi.org/10.1016/j.indcrop.2013.06.004.
- 577 [33] J.R. Sarkis, N. Boussetta, C. Blouet, I.C. Tessaro, L.D.F. Marczak, E. Vorobiev, Effect of pulsed
- electric fields and high voltage electrical discharges on polyphenol and protein extraction from
- sesame cake, Innov. Food Sci. Emerg. Technol. 29 (2015) 170–177.
- 580 https://doi.org/10.1016/j.ifset.2015.02.011.
- 581 [34] N. Boussetta, Intensification de l'extraction des polyphénols par électrotechnologies pour la
- valorisation des marcs de champagne, Compiègne, 2010. http://www.theses.fr/2010COMP1899
- 583 (accessed July 17, 2017).
- 584 [35] D.D.S. Perez, P. Huber, A. Janodet, A. Soranzo, A. Guillemain, M. Schelcher, Impact of the
- extraction conditions and wood species on the chemical composition of hemicelluloses, ATIP
- 586 Assoc. Tech. L'Industrie Papet. 65 (2011) 14–20.

- 587 [36] A. Svärd, E. Brännvall, U. Edlund, Rapeseed straw polymeric hemicelluloses obtained by
- extraction methods based on severity factor, Ind. Crops Prod. 95 (2017) 305-315.
- 589 https://doi.org/10.1016/j.indcrop.2016.10.038.
- 590 [37] A. Ebringerová, Structural Diversity and Application Potential of Hemicelluloses, Macromol.
- 591 Symp. 232 (2005) 1–12. https://doi.org/10.1002/masy.200551401.
- 592 [38] K.A. Andrewartha, D.R. Phillips, B.A. Stone, Solution properties of wheat-flour arabinoxylans
- and enzymically modified arabinoxylans, Carbohydr. Res. 77 (1979) 191–204.
- 594 https://doi.org/10.1016/S0008-6215(00)83805-7.
- 595 [39] I. CROON, The 4-O-methyl-D-glucuronic acid groups of birch xylan during sulphate pulping,
- 596 TAPPI J. 44 (1961) 870–874.
- 597 [40] C. Xu, A.-S. Leppänen, P. Eklund, P. Holmlund, R. Sjöholm, K. Sundberg, S. Willför,
- Acetylation and characterization of spruce (Picea abies) galactoglucomannans, Carbohydr. Res.
- 599 345 (2010) 810–816. https://doi.org/10.1016/j.carres.2010.01.007.
- 600 [41] S. Kishani, F. Vilaplana, W. Xu, C. Xu, L. Wågberg, Solubility of Softwood Hemicelluloses,
- Biomacromolecules. 19 (2018) 1245–1255. https://doi.org/10.1021/acs.biomac.8b00088.
- 602 [42] T. Song, A. Pranovich, B. Holmbom, Effects of pH control with phthalate buffers on hot-water
- extraction of hemicelluloses from spruce wood, Bioresour. Technol. 102 (2011) 10518–10523.
- 604 https://doi.org/10.1016/j.biortech.2011.08.093.
- 605 [43] K.S. Mikkonen, J.S. Stevanic, C. Joly, P. Dole, K. Pirkkalainen, R. Serimaa, L. Salmén, M.
- Tenkanen, Composite films from spruce galactoglucomannans with microfibrillated spruce wood
- cellulose, Cellulose. 18 (2011) 713–726. https://doi.org/10.1007/s10570-011-9524-0.
- 608 [44] K.S. Mikkonen, L. Pitkänen, V. Liljeström, E. Mabasa Bergström, R. Serimaa, L. Salmén, M.
- Tenkanen, Arabinoxylan structure affects the reinforcement of films by microfibrillated
- 610 cellulose, Cellulose. 19 (2012) 467–480. https://doi.org/10.1007/s10570-012-9655-y.
- 611 [45] J.M. (University of C.-D.) Krochta, C. De Mulder-Johnston, Edible and biodegradable polymer
- films: challenges and opportunities, Food Technol. USA. (1997). http://agris.fao.org/agris-
- search/search.do?recordID=US9729236 (accessed June 12, 2017).
- 614 [46] Y.Z. Zhu Ryberg, U. Edlund, A.-C. Albertsson, Conceptual Approach to Renewable Barrier
- Film Design Based on Wood Hydrolysate, Biomacromolecules. 12 (2011) 1355–1362.
- 616 https://doi.org/10.1021/bm200128s.
- 617 [47] E. Bahcegul, H.E. Toraman, N. Ozkan, U. Bakir, Evaluation of alkaline pretreatment
- temperature on a multi-product basis for the co-production of glucose and hemicellulose based
- films from lignocellulosic biomass, Bioresour, Technol. 103 (2012) 440–445.
- 620 https://doi.org/10.1016/j.biortech.2011.09.138.
- 621 [48] Z. Sárossy, Production and Utilization of Hemicelluloses from Renewable Resources for
- Sustainable Advanced Products, Danmarks Tekniske Universitet, Risø Nationallaboratoriet for
- Bæredygtig Energi, 2011.

- [49] C. Maes, W. Luyten, G. Herremans, R. Peeters, R. Carleer, M. Buntinx, Recent Updates on the
 Barrier Properties of Ethylene Vinyl Alcohol Copolymer (EVOH): A Review, Polym. Rev. 58
 (2018) 209–246. https://doi.org/10.1080/15583724.2017.1394323.
- [50] M. Bekbölet, Light Effects on Food, J. Food Prot. 53 (1990) 430–440.
 https://doi.org/10.4315/0362-028X-53.5.430.



Hemicellulose-based films

Hemicellulose polymers