

Seroprevalence of antibodies to Legionella among elderly people living in French nursing homes

Magali Deloge-Abarkan, Nathalie Diguio, Paul Tossa, Zmirou-Navier Denis, P Hartemann, Laurence Mathieu

▶ To cite this version:

Magali Deloge-Abarkan, Nathalie Diguio, Paul Tossa, Zmirou-Navier Denis, P Hartemann, et al.. Sero-prevalence of antibodies to Legionella among elderly people living in French nursing homes. EWGLI, 2005, Rome, Italy. hal-03746712

HAL Id: hal-03746712 https://hal.univ-lorraine.fr/hal-03746712v1

Submitted on 5 Aug 2022

HAL is a multi-disciplinary open access archive for the deposit and dissemination of scientific research documents, whether they are published or not. The documents may come from teaching and research institutions in France or abroad, or from public or private research centers. L'archive ouverte pluridisciplinaire **HAL**, est destinée au dépôt et à la diffusion de documents scientifiques de niveau recherche, publiés ou non, émanant des établissements d'enseignement et de recherche français ou étrangers, des laboratoires publics ou privés.

Seroprevalence of antibodies to Legionella among elderly people living in French nursing homes.

INTRODUCTION and AIM OF THE STUDY

MATERIAL AND METHOD

Participants are recruited in 25 nursing homes in East of France between October 2003 and December 2004. More than 500 subjects agreed to participate in the present study and provided blood samples (one blood sample/pers.) at the end of a 4 months follow-up period. Information on age, gender, smoking and disease histories (respiratory and immunizing) is also collected.


The anti-Legionella antibody titers measured by indirect immunofluorescence (Pr. J. Etienne Lyon, France) are: anti-Legionella pneumophila (serogroups 1 to 10), anti-L. micdadei, anti-L. bozemanii, anti-L. dunoffii, anti-L. jordanis, anti-L. gormanii, anti-L. longbeachae (serogroups 1 and 2) and anti-L. anisa antibodies. The antibody titers' detection limit is 1/16 for anti-Legionella pneumophila (serogroups 1 to 6) antibodies, and 1/64 for the others.

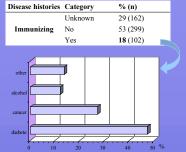
DESCRIPTION OF ELDERLY POPULATION

The voluntary subjects are on average 81.6 years old. More half of the population are women (71%) and nonsmokers (65%).


Characteristics	Category	% (n)
Age	< 50	0(1)
	50 - 69	13 (74)
	70 - 89	63 (357)
	<u>≥</u> 90	19 (107)
Sex	Men	28 (155)
	Women	71 (400)
Smoker	Yes	8 (41)
	No	65 (364)
Ex-smoker	Yes	8 (43)
	No	57 (319)

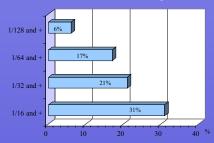
The majority of the population (53%) presents any disease history (neither respiratory, nor immunizing). The most found pathologies respiratory and immunizing are COBP (42%) and diabete (47%).




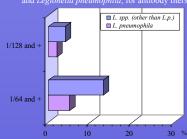


• SEROPREVALENCE OF ANTIBODIES TO Legionella

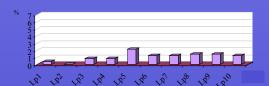




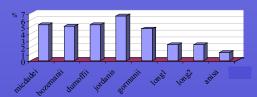




69% of the elderly population have anti-Legionella antibody titers lowest than detection limit. Seroprevalence for all antibody titers of 1/32 or less was 14%, greater than prevalences observed in european studies of blood donors (< 10%: Bornstein et al. [1986]; 0.3%: Franzin and Scramuzza [1995]). For antibody titers $\geq 1/64$, this elderly population has a higher prevalence for Legionella spp. (13%) than for L. pneumophila (5%). 6% of the subjects have an antibody titers $\geq 1/128$ but no case of legionellosis was detected during the epidemiologic follow-up.



Mainly anti-L.p.5 antibodies (2%), followed by anti-L.p.8 antibodies (>1%) and anti-L.p.9 antibodies (>1%) are identified, for antibody titers greater than 1/64.



Mainly anti-L. jordanis antibodies (7%), followed by anti-L. dumoffii antibodies (5%) and anti-L. micdadei antibodies (5%) are identified, for antibody titers greater than 1/64.

ACKNOWLEDGMENTS

The authors are grateful to Pr. Jerome Etienne and his research team who have done all the serological analysis of this study.
This research was supported by the Agence Française de Sécurité Sanitaire Environnementale (AFSSE) and the Direction Générale de la Santé (DGS). It was conducted in collaboration with the Centre Technique et Scientifique du Bătiment (CSTB), Veolia Environnement and with the INSERM-CIC. This work was sponsored in part by the Agence de l'Environnement et de la Maitrise de l'Energie (ADEME) and Electricité de France (EDF).





















