

Biomedical Event Extraction Based on Transformers and Knowledge Graphs

Laura A. Zanella Calzada

▶ To cite this version:

Laura A. Zanella Calzada. Biomedical Event Extraction Based on Transformers and Knowledge Graphs. Computer Science [cs]. Université de Lorraine, 2023. English. NNT: 2023LORR0235. tel-04516694

HAL Id: tel-04516694 https://hal.univ-lorraine.fr/tel-04516694

Submitted on 22 Mar 2024 $\,$

HAL is a multi-disciplinary open access archive for the deposit and dissemination of scientific research documents, whether they are published or not. The documents may come from teaching and research institutions in France or abroad, or from public or private research centers. L'archive ouverte pluridisciplinaire **HAL**, est destinée au dépôt et à la diffusion de documents scientifiques de niveau recherche, publiés ou non, émanant des établissements d'enseignement et de recherche français ou étrangers, des laboratoires publics ou privés.



AVERTISSEMENT

Ce document est le fruit d'un long travail approuvé par le jury de soutenance et mis à disposition de l'ensemble de la communauté universitaire élargie.

Il est soumis à la propriété intellectuelle de l'auteur. Ceci implique une obligation de citation et de référencement lors de l'utilisation de ce document.

D'autre part, toute contrefaçon, plagiat, reproduction illicite encourt une poursuite pénale.

Contact bibliothèque : ddoc-theses-contact@univ-lorraine.fr (Cette adresse ne permet pas de contacter les auteurs)

LIENS

Code de la Propriété Intellectuelle. articles L 122. 4 Code de la Propriété Intellectuelle. articles L 335.2- L 335.10 <u>http://www.cfcopies.com/V2/leg/leg_droi.php</u> <u>http://www.culture.gouv.fr/culture/infos-pratiques/droits/protection.htm</u>



Biomedical Event Extraction Based on Transformers and Knowledge Graphs

THÈSE

présentée et soutenue publiquement le 15 décembre 2023

pour l'obtention du

Doctorat de l'Université de Lorraine

(mention informatique)

par

Laura A. Zanella Calzada

Composition du jury

<i>Président</i> :	Thierry Charnois	Pr. Université de Paris 13
Rapporteurs :	Natalia Grabar Anne Vilnat	C.R. CNRS, Université de Lille Pr. Université Paris-Saclay
Examinateurs :	Claire Gardent Mathieu Roche Thierry Charnois	D.R. CNRS, Université de Lorraine D.R. CIRAD Pr. Université de Paris 13
Directeur :	Yannick Toussaint	Pr. Université de Lorraine

Laboratoire Lorrain de Recherche en Informatique et ses Applications — UMR 7503

Mis en page avec la classe thesul.

Acknowledgements

Yannick, merci beaucoup ! Merci de m'avoir donné l'opportunité d'entrer dans le monde du doctorat. Merci pour toutes les discussions, les enseignements, les défis, ton amitié et tout ce processus que tu as vécu avec moi. Je sais que tu sais, mais parfois c'était difficile et frustrant. D'autres fois, je me sentais vraiment épanouie. Il n'y a rien dans cette étape que je regrette.

Merci à mon jury d'avoir accepté de participer à cette soutenance de thèse. Merci Anne Vilnat et Natalia Grabar pour la révision de ma thèse et pour tous vos commentaires. Merci également à Claire Gardent, Mathieu Roche et Thierry Charnois d'avoir accepté d'être mes examinateurs.

Merci au LORIA. J'ai beaucoup apprécié mon séjour ici. Mes collègues, qui sont devenus mes amis (je ne les nommerai pas, vous savez qui vous êtes), sont la meilleure partie. Je vous aime beaucoup. Merci pour toute la compagnie et le soutien, ce chemin est beaucoup moins solitaire et difficile grâce à vous. Merci de m'avoir patiemment écouté dans les moments difficiles, à cause de la thèse ou d'autres choses de la vie. Merci pour toutes les sorties, la compagnie, les bonnes discussions et les rires. Un merci spécial à tous ceux qui m'ont aidé à relire et corriger mon manuscrit, vous êtes magnifiques ! Merci à Caro, Floriane, Isabelle et à toutes les personnes de la cantine et de la cafétéria de toujours nous accueillir avec un immense sourire. Quoi qu'il en soit, je ne pourrai jamais finir de dire combien je suis reconnaissant d'avoir retrouvé tous ces gens.

Merci à ma maman, qui me soutient toujours dans tous mes projets. Merci de croire en moi plus qu'en moi-même. Je sais que la distance est difficile. Tu me manques tous les jours et je t'aime plus que tu ne peux l'imaginer.

«Gracias a mi mamá, que siempre me apoya en todos mis proyectos. Gracias por creer más en mí que yo misma. Yo sé que la distancia es dura. Te extraño todos los días y te amo más de lo que te puedas imaginar.»

Un merci infini à toutes les personnes qui m'ont aidé à m'intégrer dans ce pays et qui m'ont permis de me sentir à ma place. Le processus d'adaptation à une nouvelle culture, un nouvel emploi et une nouvelle vie n'est pas toujours facile. Encore moins si ce processus débute par une pandémie.

A., mais quelle belle surprise ! Merci d'être ici.

I dedicate this thesis to all the women who have gone far from home to pursue their dreams.

Especially to my mom.

Je dédie cette thèse à toutes les femmes parties loin de chez elles pour poursuivre leurs rêves.

Spécialement à ma maman.

Dedico esta tesis a todas las mujeres que han ido lejos de casa para perseguir sus sueños.

Especialmente a mi mamá.

Résumé

L'extraction d'événements biomédicaux peut être divisée en trois sous-tâches principales : (1) la détection de déclencheurs d'événements, (2) l'identification d'arguments et (3) la construction d'événements. Dans cette étude, pour la première sous-tâche, nous analysons un ensemble de modèles de langage transformer couramment utilisés dans le domaine biomédical afin d'évaluer et de comparer leur capacité à détecter les déclencheurs d'événements. Nous affinons les modèles en utilisant sept corpus annotés manuellement pour évaluer leurs performances dans différents sous-domaines biomédicaux. SciBERT s'est révélé être le modèle le plus performant, présentant une légère amélioration par rapport aux modèles de référence. Pour la deuxième sous-tâche, nous construisons un graphe de connaissances (KG, en anglais) à partir des corpus biomédicaux et intégrons ses KG embeddings à SciBERT pour enrichir son information sémantique. Nous démontrons que l'ajout des KG embeddings au modèle améliore la performance de l'identification d'arguments d'environ 20 %, et d'environ 15 % par rapport à deux modèles de référence. Pour la troisième sous-tâche, nous utilisons le modèle génératif, ChatGPT, basé sur des invitations, pour construire l'ensemble final d'événements extraits. Nos résultats suggèrent que l'affinage d'un modèle transformateur pré-entraîné à partir de zéro avec des données biomédicales et générales permet de détecter les déclencheurs d'événements et d'identifier des arguments couvrant différents sous-domaines biomédicaux, améliorant ainsi sa généralisation. De plus, l'intégration des KGembeddings dans le modèle peut significativement améliorer la performance de l'identification d'arguments d'événements biomédicaux, surpassant les résultats des modèles de référence.

Mots-clés: Extraction d'événements biomédicaux, Détection de déclencheurs d'événements, Identification d'arguments, Modèles de langage transformer, Graphe de connaissances.

Abstract

Biomedical event extraction can be divided into three main subtasks; (1) event trigger detection, (2) argument identification and (3) event construction. In this work, for the first subtask, we analyze a set of transformer language models that are commonly used in the biomedical domain to evaluate and compare their capacity for event trigger detection. We fine-tune the models using seven manually annotated corpora to assess their performance in different biomedical subdomains. SciBERT emerged as the highest-performing model, presenting a slight improvement compared to baseline models. For the second subtask, we construct a knowledge graph (KG) from the biomedical corpora and integrate its KG embeddings to SciBERT to enrich its semantic information. We demonstrate that adding the KG embeddings to the model improves the argument identification performance by around 20 %, and by around 15 % compared to two baseline models. For the third subtask, we use the generative model, ChatGPT, based on prompts to construct the final set of extracted events. Our results suggest that fine-tuning a transformer model that is pre-trained from scratch with biomedical and general data allows to detect event triggers and identify arguments covering different biomedical subdomains, and therefore improving its generalization. Furthermore, the integration of KG embeddings into the model can significantly improve the performance of biomedical event argument identification, outperforming the results of baseline models.

Keywords: Biomedical Event Extraction, Event Trigger Detection, Argument Identification, Transformer Language Models, Knowledge Graphs.

Contents

List of	Figures	xi
List of	Tables	xv
Glossa	ry	xvii
Introd	uction	1
1	Proposal and contributions	4
2	Thesis overview	6
Chapt	er 1	
Biome	dical information extraction and current limitations 9)
1.1	Main steps in biomedical information extraction	10
1.2	Pre-processing	10
1.3	Feature processing	11
	1.3.1 Rich text features	11
	1.3.2 Vector representations of text	11
	1.3.3 Word embeddings based on neural networks	12
1.4	Model formulation and Training	14
	1.4.1 Biomedical named entity recognition	14
	1.4.2 Biomedical relation extraction	21
	1.4.3 Biomedical event extraction	24
1.5	Post-processing	29
1.6	Current limitations of biomedical information extraction	29
Chapt	er 2	
	ormer language models for biomedical event extraction 31	-
2.1	Pre-trained transformer language models	31
	2.1.1 Foundation principles of transformer models	

Contents

	2.1.2	Core concepts of transformer models		34
	2.1.3	BERT: a pre-trained transformer model		38
2.2	Biome	edical language models based on BERT		40
	2.2.1	Biomedical event extraction using transformer models		43
	2.2.2	Challenges of transformer models in the biomedical domain		45
Chapt	er 3			
Knowl	edge g	raphs and biomedical information extraction	47	
3.1	KG d	efinition		48
3.2		mbeddings		49
	3.2.1	Translational distance models		49
	3.2.2	Semantic matching models		52
	3.2.3	Neural network models		54
3.3	Mode	l training and evaluation		57
3.4	Link 1	prediction based on KG embeddings		59
3.5	Disco	vering biomedical knowledge using KG embeddings		60
Chapt	er 4			
Compa	aring p	pre-trained transformer models for event trigger detection	63	
4.1	Fine-t	cuning transformer models to detect event triggers		64
	4.1.1	Corpora		65
	4.1.2	Syntactic and lexical features added for detecting triggers		66
	4.1.3	Transformer language models used for comparison		66
	4.1.4	Evaluation metrics		67
4.2	Exper	iments settings		67
	4.2.1	Data pre-processing		67
	4.2.2	Implementation details		67
4.3	Result	ts and perspectives		68
	4.3.1	Fine-tuning transformer models to detect biomedical event triggers		68
	4.3.2	Conclusion and perspectives		71
Chapt	er 5			
Integra	ating I	KGs into transformer models for argument identification	73	
5.1	Integr	rating KG embeddings into transformer models to identify arguments		74
	5.1.1	Corpora		75

	5.1.4	Evaluation metrics	76
5.2	Exper	iments settings	77
	5.2.1	Data pre-processing	77
	5.2.2	KG construction	78
	5.2.3	Implementation details	79
5.3	Result	ts and perspectives	79
	5.3.1	KG embeddings calculation based on link prediction	79
	5.3.2	Incorporating KG embeddings to transformer models	82
	5.3.3	Conclusion and perspectives	82
Chapt	er 6		
Evalua	ating t	he knowledge embedded by the transformer model and KG 87	
6.1	Detec	ting biomedical event triggers with a transformer model	88
	6.1.1	Category grained performance analysis	88
	6.1.2	Performance comparison with baseline models	90
	6.1.3	Use case: validation of event trigger detection in a biomedical text	91
6.2	Identi	fying biomedical arguments with a KG-enriched transformer model	93
	691	Catagory grained performance analyzig	04

	6.2.1	Category grained performance analysis	94
	6.2.2	Symbolic representation of role predictions	95
	6.2.3	Performance comparison with baseline models	97
	6.2.4	Use case: validation of argument identification in a PubMed abstract	98
6.3	Conclu	usion and perspectives	103

Chapter 7

Explor	atory	study: extracting biomedical events from PubMed abstracts	105
7.1	Can w	we discover knowledge about biomolecules with event extraction? \ldots .	106
7.2	Exper	iments settings	107
	7.2.1	Manual selection of PubMed abstracts	107
	7.2.2	Trigger detection and argument identification based on the proposed me	odels 108
	7.2.3	Event construction based on prompts	109
7.3	Result	ts and Discussion	111
7.4	Concl	usion and Perspectives	120
Conclu	isions	and Perspectives	121
Public	ations		127

ix

Contents

Appen	dix A Supplementary materials	129
A.1	Corpora	129
A.2	Entity, trigger and role types used for the experiments	131
A.3	Data statistics	133
Appen	dix B Predictions of roles for argument identification	137
B.1	Statistics of roles in the CG development set	137
B.2	Predictions of roles	138
Appen	dix C Examples of exploratory study	141
C.1	PMID: 15707690	141
C.2	PMID: 22884864	143
C.3	PMID: 31374144	145
C.4	PMID: 22610280	148
C.5	PMID: 26986801	150
Résum	é étendu	153
6	Proposition et contributions	157
7	Aperçu de la thèse	158
Bibliog	graphy	161

List of Figures

1	Example of a sentence annotated with named entities through NER	1
2	Example of a sentence annotated with relations through RE	2
3	Example of a sentence annotated with an event through EE	2
1.1	Pipeline followed for biomedical information extraction.	10
1.2	Example of sentence annotated with biomedical named entities	15
1.3	Example of an FFNN model (Figure taken from www.research gate.net/figure/ $\ $	
	$Sample-of-a-feed-forward-neural-network_fig1_234055177).$	17
1.4	$Example \ of \ a \ CNN \ model \ (Figure \ taken \ from \ www.researchgate.net/figure/$	
	$Structure-of-a-typical-convolutional-neural-network-CNN_fig3_323938336).\ .\ .\ .$	18
1.5	$Example \ of \ a \ LSTM \ model \ (Figure \ taken \ from \ www.linkedin.com/pulse/$	
	$look-rnns-lstm-gru-attention-mechanism-ayushee-mittal). \ . \ . \ . \ . \ . \ . \ . \ . \ . \$	18
1.6	Example of biomedical RE (Figure taken from [Mahendran et al., 2021])	21
1.7	Example of syntactic parse tree (Figure taken from spacy.io/usage/visualizers).	22
1.8	Example of GCN model (Figure taken from tkipf.github.io/	
	$\operatorname{graph-convolutional-networks})$	24
1.9	Example of event extraction; the -Reg (negative regulation) event has the Locl	
	(<i>localization</i>) nested event as argument.	25
1.10	Comparison between biomedical RE and biomedical EE (Figure taken from [Frisoni	
	et al., 2021])	25
2.1	Example of transformer encoder.	33
2.2	BERT architecture based on a transformer model (Figure taken from Khalid et al.,	
	2021])	38
2.3	Example of transformer model (Figure taken from en.wikipedia.org/wiki/	
	Transformer_(machine_learning_model))	39
2.4	Representation of pre-training and fine-tuning of BERT (Figure taken from [Devlin	
	et al., 2018])	40

2.5	Overview of the pre-training and fine-tuning of BioBERT (Figure taken from [Lee et al., 2020]).	41
3.1	General pipeline to represent the calculation of KG embeddings (Figure taken from [Nicholson and Greene, 2020]).	49
3.2	Representations of TransE, TransH, and TransR (Figure taken from [Wang et al., 2017b]).	51
3.3	Representations of RESCAL, DistMult, and HolE (Figure taken from [Wang et al., 2017b]).	53
3.4	Representations of SME, NTN, MLP, and NAM (Figure taken from [Wang et al., 2017b]).	57
3.5	Overview of biomedical applications using KGs (Figure taken from [Nicholson and Greene, 2020]).	60
4.1	Overview of the workflow followed to detect event triggers	64
4.2	F1-score using a linear classifier and a Bi-LSTM classifier (without adding extra features).	69
4.3	Fine-tuning SciBERT-Bi-LSTM	
	by cumulatively adding the corpora.	71
4.4	Fine-tuning SciBERT-Bi-LSTM	
	on the different corpus.	71
5.1	Overview of the workflow followed to identify arguments	75
5.2	Statistics of the dataset, (a) trigger types, (b) entity types, and (c) relation types.	78
5.3	Example of sentence annotated with biomedical events	79
6.1	Examples of sentences with annotated event triggers	90
6.2	Abstract with manually annotated triggers (PMID:19338980)	92
6.3	Detection of biomedical event triggers with DeepEventMine (PMID:19338980). $\ .$	92
6.4	Detection of biomedical event triggers with SciBERT- Bi - $LSTM$ (CG) fine-tuned	0.9
6.5	in the CG corpus (PMID:19338980)	92
0.0	seven corpora (PMID:19338980).	92
6.6	Examples of sentences with annotated event triggers.	95
6.7	Abstract with manually annotated relations (PMID:19338980).	99
6.8	Identification of biomedical arguments with DeepEventMine (PMID:19338980).	99
6.9	Identification of biomedical arguments with SciBERT- <i>Bi-LSTM</i> fine-tuned in the	
-	seven corpora (PMID:19338980)	100

6.10	Identification of biomedical arguments with SciBERT- $KG_{tr,r,ar}$ fine-tuned in the
	seven corpora (PMID:19338980)
6.11	Identification of biomedical arguments with $SciBERT$ - Bi - $LSTM$ (CG) trained in
	the CG corpus (PMID:19338980)
6.12	Identification of biomedical arguments with SciBERT- $KG_{tr,r,ar}$ (CG) fine-tuned in
	the CG corpus (PMID:19338980)
7.1	Approach followed for EE from PubMed abstracts
7.2	Manual annotation of the abstract PMID: 30584274
7.3	$\label{eq:matrix} {\rm Automatic annotation \ of \ biomedical \ entities \ with \ DeepEventMine \ (PMID: \ 30584274).112}$
7.4	Detection of biomedical event triggers with DeepEventMine (PMID: 30584274). . 113
7.5	Detection of biomedical event triggers with SciBERT- Bi - $LSTM$ (PMID: 30584274). 113
7.6	Identification of biomedical arguments with DeepEventMine (PMID: $30584274).$. 114
7.7	Identification of biomedical arguments with SciBERT- Bi - $LSTM$ (PMID: 30584274).115
7.8	Identification of biomedical arguments with SciBERT- $KG_{tr,r,ar}$ (PMID: 30584274). 116
7.9	Automatic event extraction with DeepEventMine (PMID: 30584274) 117
7.10	Automatic event extraction with SciBERT-Bi-LSTM (PMID: 30584274) 118
7.11	Automatic event extraction with SciBERT- $KG_{tr,r,ar}$ (ours) (PMID: 30584274) 119
	20
A 1	Sample of events in the CG corpus Figure taken from 39 129
A.1 A 2	Sample of events in the CG corpus. Figure taken from 39
A.2	Sample of events in the EPI corpus. Figure taken from 40
A.2 A.3	Sample of events in the EPI corpus. Figure taken from 40 .130Sample of events in the PC corpus. Figure taken from 44 .130
A.2 A.3 A.4	Sample of events in the EPI corpus. Figure taken from 40 .130Sample of events in the PC corpus. Figure taken from 44 .130Sample of events in the MLEE corpus. Figure taken from 45 .130
A.2 A.3 A.4 A.5	Sample of events in the EPI corpus. Figure taken from ⁴⁰ .130Sample of events in the PC corpus. Figure taken from ⁴⁴ .130Sample of events in the MLEE corpus. Figure taken from ⁴⁵ .130Graph of the number of samples per entity type.133
A.2 A.3 A.4 A.5 A.6	Sample of events in the EPI corpus. Figure taken from ⁴⁰ .130Sample of events in the PC corpus. Figure taken from ⁴⁴ .130Sample of events in the MLEE corpus. Figure taken from ⁴⁵ .130Graph of the number of samples per entity type.133Graph of the number of samples per role type.133
A.2 A.3 A.4 A.5 A.6	Sample of events in the EPI corpus. Figure taken from ⁴⁰ .130Sample of events in the PC corpus. Figure taken from ⁴⁴ .130Sample of events in the MLEE corpus. Figure taken from ⁴⁵ .130Graph of the number of samples per entity type.133
A.2 A.3 A.4 A.5 A.6	Sample of events in the EPI corpus. Figure taken from ⁴⁰ .130Sample of events in the PC corpus. Figure taken from ⁴⁴ .130Sample of events in the MLEE corpus. Figure taken from ⁴⁵ .130Graph of the number of samples per entity type.133Graph of the number of samples per role type.133
A.2 A.3 A.4 A.5 A.6 A.7	Sample of events in the EPI corpus. Figure taken from 40.130Sample of events in the PC corpus. Figure taken from 44.130Sample of events in the MLEE corpus. Figure taken from 45.130Graph of the number of samples per entity type.133Graph of the number of samples per role type.133Graph of the number of samples per trigger type.134
A.2 A.3 A.4 A.5 A.6 A.7 B.1	Sample of events in the EPI corpus. Figure taken from 40.130Sample of events in the PC corpus. Figure taken from 44.130Sample of events in the MLEE corpus. Figure taken from 45.130Graph of the number of samples per entity type.133Graph of the number of samples per role type.133Graph of the number of samples per trigger type.134Statistics of roles in the development set of the CG corpus.137
 A.2 A.3 A.4 A.5 A.6 A.7 B.1 C.1 	Sample of events in the EPI corpus. Figure taken from ⁴⁰ .130Sample of events in the PC corpus. Figure taken from ⁴⁴ .130Sample of events in the MLEE corpus. Figure taken from ⁴⁵ .130Graph of the number of samples per entity type.133Graph of the number of samples per role type.133Graph of the number of samples per trigger type.134Statistics of roles in the development set of the CG corpus.137Manual annotation of the abstract PMID: 15707690.141Automatic event extraction with DeepEventMine (PMID: 15707690).141
 A.2 A.3 A.4 A.5 A.6 A.7 B.1 C.1 C.2 	Sample of events in the EPI corpus. Figure taken from ⁴⁰ .130Sample of events in the PC corpus. Figure taken from ⁴⁴ .130Sample of events in the MLEE corpus. Figure taken from ⁴⁵ .130Graph of the number of samples per entity type.133Graph of the number of samples per role type.133Graph of the number of samples per trigger type.134Statistics of roles in the development set of the CG corpus.137Manual annotation of the abstract PMID: 15707690.141Automatic event extraction with DeepEventMine (PMID: 15707690).141
 A.2 A.3 A.4 A.5 A.6 A.7 B.1 C.1 C.2 C.3 	Sample of events in the EPI corpus. Figure taken from ⁴⁰ .130Sample of events in the PC corpus. Figure taken from ⁴⁴ .130Sample of events in the MLEE corpus. Figure taken from ⁴⁵ .130Graph of the number of samples per entity type.133Graph of the number of samples per role type.133Graph of the number of samples per trigger type.134Statistics of roles in the development set of the CG corpus.137Manual annotation of the abstract PMID: 15707690.141Automatic event extraction with DeepEventMine (PMID: 15707690).142
 A.2 A.3 A.4 A.5 A.6 A.7 B.1 C.1 C.2 C.3 C.4 	Sample of events in the EPI corpus. Figure taken from 40 .130Sample of events in the PC corpus. Figure taken from 44 .130Sample of events in the MLEE corpus. Figure taken from 45 .130Graph of the number of samples per entity type.133Graph of the number of samples per role type.133Graph of the number of samples per trigger type.134Statistics of roles in the development set of the CG corpus.137Manual annotation of the abstract PMID: 15707690.141Automatic event extraction with DeepEventMine (PMID: 15707690).142Automatic event extraction with SciBERT (PMID: 15707690).142Automatic event extraction with SciBERT-KG _{tr,r,ar} (ours) (PMID: 15707690).142
 A.2 A.3 A.4 A.5 A.6 A.7 B.1 C.1 C.2 C.3 C.4 C.5 	Sample of events in the EPI corpus. Figure taken from 40 .130Sample of events in the PC corpus. Figure taken from 44 .130Sample of events in the MLEE corpus. Figure taken from 45 .130Graph of the number of samples per entity type.133Graph of the number of samples per role type.133Graph of the number of samples per trigger type.134Statistics of roles in the development set of the CG corpus.137Manual annotation of the abstract PMID: 15707690.141Automatic event extraction with DeepEventMine (PMID: 15707690).142Automatic event extraction with SciBERT- $KG_{tr,r,ar}$ (ours) (PMID: 15707690).143Manual annotation of the abstract PMID: 22884864.143
 A.2 A.3 A.4 A.5 A.6 A.7 B.1 C.1 C.2 C.3 C.4 C.5 C.6 	Sample of events in the EPI corpus. Figure taken from 40 .130Sample of events in the PC corpus. Figure taken from 44 .130Sample of events in the MLEE corpus. Figure taken from 45 .130Graph of the number of samples per entity type.133Graph of the number of samples per role type.133Graph of the number of samples per trigger type.134Statistics of roles in the development set of the CG corpus.137Manual annotation of the abstract PMID: 15707690.141Automatic event extraction with SciBERT (PMID: 15707690).142Automatic event extraction with SciBERT- $KG_{tr,r,ar}$ (ours) (PMID: 15707690).143Automatic event extraction with DeepEventMine (PMID: 22884864).143
 A.2 A.3 A.4 A.5 A.6 A.7 B.1 C.1 C.2 C.3 C.4 C.5 C.6 C.7 	Sample of events in the EPI corpus. Figure taken from 40 .130Sample of events in the PC corpus. Figure taken from 44 .130Sample of events in the MLEE corpus. Figure taken from 45 .130Graph of the number of samples per entity type.133Graph of the number of samples per role type.133Graph of the number of samples per role type.133Graph of the number of samples per trigger type.134Statistics of roles in the development set of the CG corpus.137Manual annotation of the abstract PMID: 15707690.141Automatic event extraction with DeepEventMine (PMID: 15707690).142Automatic event extraction with SciBERT- $KG_{tr,r,ar}$ (ours) (PMID: 15707690).143Automatic event extraction with DeepEventMine (PMID: 22884864).143Automatic event extraction with SciBERT (PMID: 22884864).143Automatic event extraction with SciBERT (PMID: 22884864).143

C.10 Automatic event extraction with DeepEventMine (PMID: 31374144)	145
C.11 Automatic event extraction with SciBERT (PMID: 31374144)	146
C.12 Automatic event extraction with SciBERT- $KG_{tr,r,ar}$ (ours) (PMID: 31374144)	147
C.13 Manual annotation of the abstract PMID: 22610280	148
C.14 Automatic event extraction with DeepEventMine (PMID: 22610280)	148
C.15 Automatic event extraction with SciBERT (PMID: 22610280)	149
C.16 Automatic event extraction with SciBERT- $KG_{tr,r,ar}$ (ours) (PMID: 22610280)	149
C.17 Manual annotation of the abstract PMID: 26986801	150
C.18 Automatic event extraction with DeepEventMine (PMID: 26986801)	150
C.19 Automatic event extraction with SciBERT (PMID: 26986801)	151
C.20 Automatic event extraction with SciBERT- $KG_{tr,r,ar}$ (ours) (PMID: 26986801)	152
21 Exemple de NER	154
22 Exemple de RE	154
23 Exemple de EE	155

List of Tables

4.1	Statistics of the biomedical corpora.	65
4.2	Pretrained language models based on transformers used for comparison	67
4.3	Results of the models' fine-tuning for event detection. Results values and time are	
	obtained from a single run.	70
5.1	Statistics of the biomedical corpora.	75
5.2	Scoring functions of the knowledge graph models used	76
5.3	Statistics of the triples obtained from the knowledge graph constructed.	79
5.4	Macro-average performance of biomedical argument identification (RE) evaluated	
	on the test corpora	82
5.5	Results of link prediction using semantic entity types.	84
5.6	Results of link prediction using entity instances	85
6.1	Performance of event detection for each trigger type	89
6.2	Comparison of results of biomedical event trigger detection (NER) on the CG corpus.	90
6.3	Error analysis of event trigger detection.	93
6.4	Performance of argument identification for each role type	94
6.5	Symbolic representation of role predictions on the CG corpus (validation dataset).	96
6.6	Comparison of results of biomedical argument identification (RE) on the CG corpus.	97
6.7	Error analysis of event argument identification.	103
A.1	Statistics of the corpora. The Shared Tasks did not release the gold data of the	
	test sets	135
A.2	Statistics of the corpora. The Shared Tasks do not release the gold data of the	
	test sets	135
B.1	Prediction of roles of each model on the CG corpus (validation dataset) 1	138
B.2	Prediction of roles of each model on the CG corpus (validation dataset) 1	139

List of Tables

Glossary

Bi-LSTM Bidirectional Long Short Term Memory.

 $\mathbf{CG}\xspace$ Cancer Genetics.

DL Deep Learning.

 ${\bf EE}\,$ Event Extraction.

EPI Epigenetics and Post-translational Modifications.

GE11 GENIA 2011.

GE13 GENIA 2013.

ID Infectious Diseases.

KG Knowledge Graph.

LSTM Long Short Term Memory.

ML Machine Learning.

 $\mathbf{MLEE}\,$ Multi-Level Event Extraction.

NER Named Entity Recognition.

NLP Natural Language Processing.

PC Pathway Curation.

 ${\bf RE}\,$ Relation Extraction.

Glossary

Introduction

A significant part of the world's biomedical knowledge is documented in natural language text, 1 ranging from scientific publications and medical reports to electronic health records and biomedical 2 literature. These documents containing biomedical knowledge are steadily increasing, making it 3 difficult to read them at the same speed as they are produced. Therefore, much of this information 4 remains stagnant in details in the text that are not exploitable for further analysis or application. 5 Effectively harnessing and utilizing this information in its unstructured format presents a major 6 challenge. Natural Language Processing (NLP) techniques offer powerful tools and methodologies 7 to unlock the potential of this textual knowledge by transforming it into a structured format 8 that is suitable for computer manipulation and analysis. This process, known as *information* 9 *extraction*, plays a crucial role in converting unstructured text into actionable insights. 10 Information extraction techniques allow researchers and domain experts to extract struc-11 tured knowledge from biomedical texts, making it available for various computational analyses, 12 knowledge discovery, and decision support systems. By automatically identifying and extracting 13 relevant information, such as biomedical entities and their relationships, these techniques can be 14 implemented for advanced data mining ends, semantic search, literature-based discovery, clinical 15 decision support, and drug discovery. Among the techniques to extract information are Named 16 Entity Recognition (NER), Relation Extraction (RE), and Event Extraction (EE). NER involves 17 the scanning of unstructured text to identify entities for term normalization and classification into 18 pre-defined categories, e.g., proper names, organizations, dates, and locations. These categories 19

can be related to a specific domain, e.g., Figure 1¹ shows a sentence annotated with two named
entities in the biomedical domain, Simple chemical and Gene or gene product.

Simple_chemical Gene or gene product Binding of dimemorfan to sigma-1 receptor and its effects.

Figure 1: Example of a sentence annotated with named entities through NER.

When NER is applied to the biomedical domain, entities are usually categorized into genes and proteins, drugs, adverse effects, diseases, tissues, organs, pathways, or metabolites. Nevertheless,

¹The visualization of the annotated sentence is done using the visualization tool brat (brat.nlplab.org/)

the non-standard usage of abbreviations, synonymous, homonyms, ambiguities, and multi-words
entities makes biomedical NER a challenging task.

RE is a task that usually follows NER. Its purpose is to identify which entities are connected to find meaningful interactions. Figure 2 shows an example where the two named entities recognized earlier are related with the *Agonist* relation type. The term "Agonist" refers to a substance that binds to a receptor and activates it to produce a biological response. In this context, if *dimemorfan* binds to the *sigma-1 receptor* and leads to a response or activation, it would be considered an agonist for the *sigma-1 receptor*.

> Simple_chemical Agonist Gene or gene product Binding of dimemorfan to sigma-1 receptor and its effects.

Figure 2: Example of a sentence annotated with relations through RE.

For instance, in biomedical RE the identification of interactions between proteins allows to 32 construct networks of protein-protein interactions. In the same way, the location of gene-disease 33 relations can bridge molecular and phenotype information. These relation networks give the 34 possibility of exploring connections that were previously unknown and associating them with 35 established relationships. However, one of the main problems in biomedical RE is that it loses 36 worthy details about the context while trying to keep accurate interactions between biologically 37 relevant entities. This can cause the practical usefulness of the extracted relations to be limited. 38 Some of the details that can be missed in RE are sub-relations (e.g. At Loc, to refer to the location 39 of the event) and co-participation of more than two entities that cover separated functions (e.g. 40 while gene 1 is the regulation cause, protein 1 and protein 2 are affected by this regulation) 41 [Perera et al., 2020]. 42

EE is a more expressive method to capture natural language statements that allow to formally represent biological processes, such as the study of biomolecular mechanisms or epigenetic changes. Figure 3 shows an example where the two named entities recognized earlier are the arguments of the *Binding* event. The event is built from the trigger word "Binding". One of the arguments, referring to the *Simple_chemical* entity, plays the role of *Theme* (answering the question "What was bound?"). The other argument, referring to the *Gene_or_gene_product* entity, plays the role of *Site* (answering the question "Where did the bind occur?").

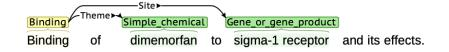


Figure 3: Example of a sentence annotated with an event through EE.

Currently, events are the most complex units of information that can be extracted from text, 50 since they can capture *n*-ary dynamic relations between entities and also between events [Frisoni 51 et al., 2021]. Events' structures are composed of multiple participants with a specific semantic role, 52 including nested events and overlapping definitions. In RE, the structure is composed only of the 53 pair of participants that form the relation. In this way, events provide flexibility to interconnect 54 entities allowing to construct a finer description taking into account all the elements of the context. 55 The dynamic properties make events the closest equivalent to information extracted directly from 56 humans [Zerva and Ananiadou, 2015]. Therefore, EE allows to obtain exhaustive, interpretable, 57 and quantifiable interactions describing implicit and emerging knowledge that otherwise would 58 be buried in the text. 59

A biomedical event is constructed from an event trigger and one or more arguments that 60 orbit around the trigger. Event triggers generally refer to nouns or verbs that express an action, 61 circumstance, or eventuality, while the arguments refer either to biomedical entities or to other 62 events, called nested events. To acquire these elements and build an event, the task is usually 63 divided into three main subtasks, event trigger detection, argument identification, and event 64 construction. Event trigger detection recognizes and classifies the trigger words into a set of 65 predefined types of event triggers, while argument identification recognizes and classifies the roles 66 between the event triggers and their respective arguments [Shen et al., 2019]. Event construction 67 refers to the unmerging of the arguments that correspond to the same event, i.e., overlap events 68 are merged into a unified node along with its corresponding set of outgoing edges Björne and 69 Salakoski, 2011]. 70

Event trigger detection has a fundamental role in the construction of events. Indeed, the triggers are the targets that allow us to know that an event may exist [Cui et al., 2020]. This subtask is usually considered as classification problem, where each word needs to be classified into a predefined set of trigger types. The difficulty for trigger detection comes from the sensitivity to the domain or subdomain (text can present specialized language), linguistic forms (triggers can be single words, multi-words, discontinuous markers), and ambiguity on the trigger class (a trigger word can be given different trigger classes) [Zerva and Ananiadou, 2015].

Argument identification can be considered a multi-category classification problem, where the directed relation between a trigger and an entity or other event needs to be classified into a predefined set of role types. When these arguments are correctly identified, the event extracted has the potential to provide a reliable means of improving domain knowledge. One of the main complexities in identifying arguments is that they can be part of one or multiple events (one-to-one and one-to-multiple relations), where they play the same or different roles.

Among the main challenges in EE is to identify where events are located in the text and to classify them, since events can belong to different categories, assuming different roles [Ramponi et al., 2020]. This causes the failure to retrieve some of the information incomplete or erroneous.

Introduction

Although such errors may not always be vitally important, they can be extremely detrimental when the information is used for a biomedical application, as they can lead to erroneous or unhelpful claims. This is one of the main reasons why the development and improvement of automatic biomedical information extraction models is a key issue in scientific research.

Transformer language models have been widely adopted to try to reduce errors in event 91 extraction due to their positive achievements in performance for solving different types of NLP 92 tasks. BERT [Devlin et al., 2018], which stands for Bidirectional Encoder Representations from 93 Transformers, is a language model designed to pre-train bidirectional representations of words, 94 taking into account the semantics by considering both the left and right directions of the text. 95 From this pre-training, BERT can be fine-tuned by including additional layers on top of the 96 model to solve new specific tasks. Furthermore, several domain-specific BERT variants have 97 been developed by being trained on large corpora with the same context, such as the biomedical 98 domain. However, since the learning of the models is limited to the specific domain in which they 99 were trained, they present limitations in performance when using them in different biomedical 100 subdomains. 101

To improve the integration of domain knowledge, knowledge graph (KG) models have been 102 implemented along with language models for different information tasks in the biomedical domain 103 [Huang et al., 2020, Yang et al., 2020, Dasgupta et al., 2021, Roy and Pan, 2021, Milošević and 104 Thielemann, 2023]. Biomedical KGs are a resource for the integration of one or more sources 105 of information (often manually curated datasets) into a graph, where biomedical entities are 106 represented by nodes and the relations between them by edges [Nicholson and Greene, 2020]. KG 107 models integrate nodes and edges into a low-dimensional vector space, known as embeddings while 108 preserving the structure of the KG and its semantic information. This vector space plays a pivotal 109 role in the automated augmentation of the KG, where the process involves predicting missing 110 connections between nodes, commonly referred to as a link prediction task. The objective of link 111 prediction is to infer new relations between the entities, based on the previously learned relations 112 from the graph. By leveraging the semantic information encoded in the embeddings, the system 113 can infer and incorporate new relationships, thus enhancing the overall comprehensiveness and 114 utility of the graph. Therefore, with the new connections found, new information is integrated 115 into the graph, and knowledge is enhanced. 116

¹¹⁷ 1 Proposal and contributions

¹¹⁸ In this thesis, we analyze the performance of five previously trained transformer language mod-¹¹⁹ els for two EE subtasks, even trigger detection and argument identification. We first identify ¹²⁰ whether transformer models allow the detection of event triggers in different biomedical sub-¹²¹ domains. Then, we enrich the semantic information of the best-performing model with KG

embeddings to assess whether integrating these embeddings improves the model's ability to 122 identify biomedical arguments and their roles. For this purpose, BERT, BioBERT, SciBERT, 123 PubMedBERT, and BioMedRoBERTa are fine-tuned using two different classifiers, a linear 124 layer, and a Bidirectional Long Short Term Memory (Bi-LSTM) layer, to detect biomedical 125 event triggers. These BERT variants are chosen for comparison since they share the same 126 BERT architecture but have previously been pre-trained with different data in the biomedical 127 and/or general domain, showing positive results in biomedical information extraction tasks [Lee 128 et al., 2020, Beltagy et al., 2019, Erdengasileng et al., 2022]. Models are learned using seven 129 manually annotated data sets merged, which are Cancer Genetics 2013 (CG) [Nédellec et al., 130 2013], Epigenetics and Post-translational Modifications 2011 (EPI) [Ohta et al., 2011], GENIA 131 2011 (GE11) [Kim et al., 2011], GENIA 2013 (GE13) [Kim et al., 2013], Infectious Diseases 2011 132 (ID) [Pyysalo et al., 2011], Pathway Curation 2013 (PC) [Nédellec et al., 2013] and Multi-Level 133 Event Extraction (MLEE) [Pyysalo et al., 2012]. These corpora were originally developed for 134 the event extraction task in different biomedical subdomains. In addition to these data, two 135 features are included as lexical and syntactical extra-information to the models, the stems and 136 the parts-of-speech (POS), respectively. Then, a KG is constructed from the biomedical events 137 contained in the biomedical corpora, and its KG embeddings are computed. These embeddings 138 are integrated into the transformer language model to classify the roles between the previously 139 identified triggers and the biomedical entities and/or other triggers, to detect the event arguments. 140 141

¹⁴² The main contributions of this thesis are summarized as follows:

- Evaluation and comparison of five transformer language models based on BERT for the detection of biomedical event triggers in EE;
- Assessment of whether adding lexical and syntactic information for fine-tuning the models
 improves biomedical event detection for EE;
- Proposal of a novel strategy to integrate KG embeddings into transformer language models
 to identify biomedical event arguments in EE;
- Empirical analysis of the impact of merging different annotated corpora to detect biomedical
 event triggers and identify arguments on different biomedical subdomains.

¹⁵¹ 2 Thesis overview

¹⁵² This thesis is structured as follows:

• Chapter 1. The goal of this chapter is to explore the advancements in biomedical information extraction using NLP techniques, including biomedical EE. We describe the stateof-the-art approaches and methodologies employed in information extraction to overcome current challenges and extract valuable knowledge from biomedical texts;

 Chapter 2. This chapter describes the advancements made in biomedical EE using transformer language models, including BERT and some of its biomedical variants. We discuss the principles and methodologies underlying transformer-based approaches, highlighting the adaptations and advancements made for biomedical EE. By examining the capabilities and limitations of transformer language models, we aim to provide a comprehensive understanding of their application in extracting biomedical events from unstructured textual data;

- Chapter 3. This chapter focuses on the recent developments in utilizing KGs for biomedical knowledge discovery. We explore the principles and methodologies followed in KGs and their potential applications in the biomedical domain. By examining the capabilities and limitations of KGs, we aim to provide a comprehensive understanding of their role in extracting and organizing biomedical knowledge from unstructured textual data;
- Chapter 4. This chapter describes the two first contributions of the thesis, where we 169 compare the pre-training strategies of BERT and four of its variants, and their impact 170 on event extraction on different biomedical subdomains. We analyze and evaluate how 171 their different pre-training characteristics, such as the initial weights and training data, can 172 influence the detection of biomedical event triggers. In addition, we assess the integration of 173 lexical and syntactic information into the models to improve the detection of event triggers. 174 Through this evaluation, we can observe how the pre-training of these models indeed affects 175 trigger detection, which is an important point to consider when choosing the model to 176 perform this task. Also, we find that the addition of extra information does not improve 177 significantly the performance of the models for this task; 178

Chapter 5. In this chapter we present the third contribution, where we explore a novel approach to enhance argument identification on different biomedical subdomains using a KG-enriched transformer model. By merging the embeddings from transformer models and KGs, we aim to discover meaningful relations between event triggers and their corresponding arguments;

- Chapter 6. In this chapter we describe the fourth contribution, a qualitative and quantitative evaluation of the information integrated in the embeddings calculated with the transformer model and the KG. We develop a performance analysis of the detection of triggers and identification of arguments according to the different subdomains. In addition, we compare our model with baseline models and we show a use case of the application of the model in a biomedical text;
- Chapter 7. In this chapter we present an exploratory study focused on the extraction of biomedical events from biomolecular text. Our approach involves applying the proposed model, which combines embeddings from a transformer model and KGs to a set of biomedical abstracts chosen by an interdisciplinary biomolecular team. We also include the use of the generative language model, ChatGPT, to make the final construction of the events extracted. This study has as purpose to identify the potential application of our model in automating EE from complex biomedical texts.

Introduction

Chapter 1

Biomedical information extraction and current limitations

Contents

1.1 Main steps in biomedical information extraction 10	
1.2 Pre-processing 10	
1.3 Feature processing 11	
1.3.1 Rich text features	
1.3.2 Vector representations of text	
1.3.3 Word embeddings based on neural networks $\ldots \ldots \ldots \ldots \ldots \ldots 12$	
1.4 Model formulation and Training 14	
1.4.1 Biomedical named entity recognition	
1.4.2 Biomedical relation extraction	
1.4.3 Biomedical event extraction	
1.5 Post-processing	
1.6 Current limitations of biomedical information extraction 29	

¹ Overview

Biomedical information extraction encompasses a sequence of procedures employing specialized
methods. Initially, Named Entity Recognition (NER) is commonly employed, succeeded by
Relation Extraction (RE) to discern the connections between significant biological entities within
the biomedical domain. Event Extraction (EE) serves as an integrative technique, unifying the
preceding two methods into a cohesive framework, thereby generating intricate units of knowledge
that describe biological mechanisms.

The following sections describe the steps comprising a comprehensive information extraction
pipeline based on NER, RE and EE. We discuss challenges in these methods and explore feature
extraction techniques and modeling methods.

¹¹ 1.1 Main steps in biomedical information extraction

¹² The main steps followed in biomedical information extraction systems are shown in Figure 1.1.

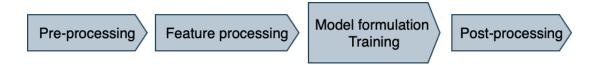


Figure 1.1: Pipeline followed for biomedical information extraction.

The pre-processing step refers to the data cleaning, tokenization, and normalization, to reduce 13 ambiguities in the step of feature processing. In the feature processing step the main objective is 14 to extract features that represent the text that is analyzed. For this, the text is converted into 15 an appropriate representation so the system can read it and the modeling can be applied. The 16 representation of the features can vary according to the modeling method. While dictionary and 17 rule-based methods can use features in their textual format, Machine Learning (ML) methods need 18 the text to be represented as real-value numbers. Once the features are processed, they are used 19 for the training of the models and then, the output obtained may go through a post-processing 20 step to reduce errors. 21

²² 1.2 Pre-processing

Pre-processing steps include data cleaning, tokenization, removing stop words (e.g., "the", "a", 23 "for", etc.), stemming (e.g., "changing" \rightarrow "chang"), lemmatization (e.g., "changing" \rightarrow "change"), 24 sentence boundary detection and case normalization. However, the usage of these steps varies 25 based on the application and the approach followed. In the case of NER, for example, the pre-26 processing steps that are usually applied comprise data cleaning, tokenization, name normalization, 27 abbreviation, and head noun resolving measures. The main purpose of these steps is to reduce 28 problems related to the data (e.g., noise, bias, missing data, sparseness) in the processing of 29 the features [Perera et al., 2020]. Following the work of Mitrofan and Ion [Mitrofan and Ion, 30 2017], the standard pre-processing pipeline for biomedical information extraction consists of 31 applying sentence splitting followed by word segmentation. This second step can be done by 32 applying tokenization, part-of-speech (POS) tagging, and grouping the tokens that present similar 33 meanings (based on linguistic rules). 34

³⁵ 1.3 Feature processing

Feature processing refers to the extraction of information in the form of features that represent 36 the text that will be analyzed. The processing applied to these features depends on the system 37 and the application for which they will be used. Systems that are based on rules and dictionaries 38 mainly use orthographic and morphological features that are focused on word formations. For 39 example, regular expressions to identify words beginning, suffixes, and prefixes, counting the 40 number of characters and phrases based on the analysis of POS. The type of features extracted 41 through this processing can be classified into three main categories, rich text features, vector 42 representations of text, and word embeddings based on neural networks. The details of each 43 category are described in Section 1.3.1, Section 1.3.2, and Section 1.3.3, respectively. 44

45 1.3.1 Rich text features

The rich text features that are the most commonly used for biomedical information extractionare described below.

Linguistic features focus on the text syntax, containing information about the sentence structuresor the POS tags.

Orthographic features are related to the word formation, attempting to capture indicative
 characteristics of the words, e.g., the presence of a particular symbol or digit suggesting the
 presence of a named entity.

Morphological features contain information about the common characteristics that identify the
 essence of an entity, such as suffixes, prefixes, or n-grams.

- ⁵⁵ Contextual features take into account the characteristics of the preceding and succeeding tokens⁵⁶ of a word to enhance its representation.
- Finally, lexicon features contain extra information about the domain, e.g., synonyms and trigger
 words that belong to specific fields [Campos et al., 2012].

⁵⁹ 1.3.2 Vector representations of text

In ML systems, feature processing focuses on extracting vector representations of text, i.e., realvalue word representations, also known as word embeddings [Levy and Goldberg, 2014]. Among the simplest representations of words are bag-of-words, POS tagging with term frequencies, and one-hot encoding (binary representation). More complex formulations also include dimensional reduction, e.g. distributional or clustering-based representations [Turian et al., 2010].

Chapter 1. Biomedical information extraction and current limitations

One-hot vector word representation is the most basic method of word embedding. It consists of assigning a binary vector of length N to each word in a vocabulary of size N. The binary vector assigns one to the component that corresponds to the index of the word and zero to the rest. The disadvantage of this representation is the size of the vectors, since the larger the vocabulary, the larger the dimensions and sparsity of the word embeddings [Braud and Denis, 2015].

The clustering-based word representation consists of having clusters of words that describe information contextually similar. This approach presents affinities with one-hot vector word representation but in this case, the dimension of the vectors and the sparsity are reduced. Besides, it includes contextual information [Tang et al., 2014].

The distributional word representation is based on co-occurrence matrices with statistical approximations that extract latent semantic information. For this approach, the pre-processing consists of filtering the stop-words to avoid the high frequencies of unrelated words affecting the results. The rest of the words are represented in a co-occurrence matrix, where the rows represent the words in the vocabulary, and the columns represent the counts of each vector. Then, the dimension of the matrix is reduced by applying a statistical approximation (or unsupervised learning function) [Turian et al., 2010, Sahlgren, 2006].

81 1.3.3 Word embeddings based on neural networks

⁸² Currently, the state-of-the-art methods to process and extract features for biomedical information ⁸³ extraction applications are word embeddings based on neural networks, since they capture deep ⁸⁴ details of the syntax and semantics of text [Wang et al., 2020b]. Here, word embeddings are ⁸⁵ real-value vectors representing words learned under an unsupervised or semi-supervised approach ⁸⁶ from a text corpus.

There word representations can be categorized into context-independent word embeddings and 87 context-dependent word embeddings. For the first category, the vector of a word will be the same 88 regardless of the context. For the second category, the vector of a word will vary depending on 89 the context, e.g. the vector embedding of the word *park* in "I went to the park last weekend." will 90 be different from the same word in "I want to park my car next to yours.". In the first category 91 park has the same word vector in both sentences, even if the meaning is not the same. The main 92 models of context-independent word embeddings and context-dependent word embeddings are 93 described in Section 1.3.3.1 and Section 1.3.3.2, respectively. 94

95 1.3.3.1 Context-independent word embeddings

Word2Vec [Mikolov et al., 2013a] is one of the first-word representation models based on a
two-layer shallow neural network. The main idea behind the model is to take a text as input,
create a vocabulary from this text, and produce a multidimensional vector representation for

each word in the vocabulary as output. The word vectors are positioned in the vector space in a 99 way that words with common contextual meaning are close to each other. Word2Vec can follow 100 two different algorithms to obtain the word embeddings according to the application, Continuous 101 Bag-of-Words (CBoW) and Continuous Skip-Gram. In CBoW the principle is to predict the 102 current word based on a window that encloses its close contextual words in the space, without 103 considering the order of those words. Conversely, Continuous Skip-Gram uses the current word 104 to predict the words that are contextually close to it. Therefore, the output obtained from the 105 neural network is a vector that represents a word for CBoW or a vector that represents a set of 106 words for Continuous Skip-Gram. 107

In GloVe [Pennington et al., 2014], which stands for Global Vectors, the word representation 108 captures the global statistics of the text, contrary to Word2Vec which captures the local statistics. 109 This model is based on an unsupervised learning algorithm that evaluates the word-word co-110 occurrence probabilities of a text looking for the interpretation of the semantic dependence 111 between the words. In other words, GloVe is trained using log-bi-linear modeling with weighted 112 least-squared error to learn the contextual word vectors. The contextual distance between the word 113 vectors creates a linear sub-structural pattern in the vector space, that is defined as logarithmic 114 probability. Therefore, GloVe learns the contextual word vectors in a way that the logarithmic 115 probability of the word-word occurrences equals the dot product of the word vectors. 116

FastText is an extension of Word2Vec, introduced by Facebook Research [Bojanowski et al., 117 2017]. In this model, the learning of the word vector representations is based on N-gram 118 characters. For example, to obtain the vector embedding of the word *cellular* using a 3-gram 119 character representation, the representation would be $\langle ce, cel, ell, llu, lul, ula, lar, ar \rangle$, where '<' 120 and '>' indicate the boundaries of the word. The N-grams are then used to train the model based 121 on the Skip-gram algorithm for the computation of the word embeddings. One of the advantages 122 of FastText is that it is very effective in representing suffixes and prefixes, and also the meaning 123 of short words, rare words, and even words that are not present in the vocabulary, since it learns 124 from characters and not from words. 125

126 1.3.3.2 Context-dependent word embeddings

ELMo, which stands for Embedding from Language Models, is a word representation model developed by AllenNLP [Peters et al., 2018]. Following the principle of FastText, ELMo uses a character representation of the text as input to a Convolutional Neural Network (CNN), which is then passed to a two-layer Bidirectional Long Short Term Memory (Bi-LSTM) model. In this way, the embedding vectors contain information about a specific word and its context (the words before and after the specific word). One of the main advantages of ELMo is that it successfully addresses polysemy, which is not especially the case with FasText. An example of polysemy is shown in "The head of my team was calling me this morning." and "He turned his head to get a better view of the painting.", where the word *head* does not have the same sense, since in the first sentence it refers to the boss of the team while in the second it refers to the body part.

GPT stands for Generative Pre-Training and it is a model developed by OpenAI [Radford 137 et al., 2018]. Its architecture is based on an auto-regressive transformer decoder, where each 138 token is predicted and conditioned on the previous token. Here, an encoder is not required 139 because the previous tokens are received by the decoder itself. GPT learning consists of two steps, 140 generative pre-training, and discriminative fine-tuning, both of which can be done following an 141 unsupervised approach. One advantage of this model is its ability to generate long sequences of 142 text without decreasing accuracy or coherence. However, its performance for classification tasks 143 is comparatively inferior to tasks related to text generation. 144

BERT is a more recent model, similar to GPT, developed by Google AI [Devlin et al., 2018] 145 that has shown positive results in different biomedical information extraction applications Peng 146 et al., 2019, Zhao et al., 2021, Nejadgholi et al., 2020, Chen et al., 2022a]. It learns through 147 a transformer model the contextual token embeddings of a sentence bidirectionally, i.e., from 148 both left and right. The architecture of the transformer model consists of a set of encoders and 149 decoders and it is trained with the task of Masked Language Modeling to predict the original 150 text. BERT was first pre-trained in an unsupervised way using English corpora from the general 151 domain and, then, fine-tuned for a specific task using labeled data. This model and some of its 152 variants will be described in more depth later. 153

¹⁵⁴ 1.4 Model formulation and Training

After obtaining the word vector representations through feature processing, the next step is to train a model for a specific information extraction task, such as biomedical NER (Section 1.4.1), biomedical RE (Section 1.4.2), and biomedical EE (Section 1.4.3).

158 1.4.1 Biomedical named entity recognition

Biomedical NER is a task focused on extracting keywords from biomedical texts to identify and classify biomedical concepts, called named entities, such as genes, proteins, diseases, treatments, and pathways. Figure 1.2² shows the example of a sentence annotated with four biomedical named entities, *GGP* (which stands for *gene or gene product*), *Organism substance*, *Cancer* and *Organism*.

²The visualization of the annotated sentence is done using the visualization tool brat (brat.nlplab.org/)



Figure 1.2: Example of sentence annotated with biomedical named entities.

Biomedical NER methods can be mainly divided into four categories, rule-based (Sec-164 tion 1.4.1.1), dictionary-based (Section 1.4.1.2), ML-based (Section 1.4.1.3), and hybrid models 165 (Section 1.4.1.4). However, the current state-of-the-art systems are especially focused on ML 166 and hybrid models, where rules and dictionaries are combined with ML learning methods. In 167 biomedical NER supervised learning is mainly used for ML approaches since they are based on 168 manual annotations made by experts in the domain. Although semi-supervised and unsupervised 169 learning is also used less importantly. The earliest approaches of biomedical NER include Support 170 Vector Machines (SVM), Hidden Markov Models (HMM), and Decision Tree models, while the 171 most recent are focused on deep learning (DL) models with sequential data, Conditional Random 172 Fields (CRF), and, more recently, on prompts [Perera et al., 2020]. 173

174 1.4.1.1 Rule-based models

The main principle of rule-based models is to use hand-crafted rules based on orthographic and morphological features to identify and classify named entities. For example, to identify proper names in a text in English, a simple rule would be to identify named entities starting with a capital letter. Therefore, the named entities usually present features like upper-case letters, symbols, digits, suffixes, and prefixes, that can be captured with regex expressions, for example. Rules also include POS features, where POS taggers can be used to fragment sentences to capture noun phrases that represent named entities.

Rule-based models are specially designed for cases where the entity categories and entity 182 boundaries are well-defined, showing both high precision and recall. One of the first rule-based 183 biomedical NER approaches is PASTA (Protein Activate Site Template Acquisition) [Gaizauskas 184 et al., 2003], a system that heuristically classifies named entities. Here, the biomedical documents 185 are first analyzed to identify the sections presenting technical text. This text is then split 186 into tokens and analyzed to identify semantic and syntactic features and from this extract 187 morphological and lexical features. A set of hand-crafted rules are created to identify and classify 188 entities into 12 categories of technical terms. 189

However, purely rule-based models are not very numerous. Rather, the models use heuristic rules combined with dictionaries [Wei et al., 2012, Eftimov et al., 2017], since this has shown better results in performance. One advantage of combining these methods is that rules compensate for exact dictionary matches and dictionaries refine the results extracted with the rules. On the other hand, the main weak points of rule-based systems are the time-consuming process of hand-crafting the rules looking to cover all patterns of interest and the null effectiveness in unseenterms.

197 1.4.1.2 Dictionary-based models

In the case of dictionary-based models, the principle is to use large databases of named entities belonging to different categories taken as references to locate and classify entities in text. One of the strategies followed by this approach is to scan the text for the exact matching of words with the terms in the dictionary to detect the named entities. However, even if this strategy is precise for biomedical NER, the recall tends to be lower.

To handle this issue the dictionaries have been expanded, increasing biomedical terms, their synonyms, spelling, and word order differences. Also, some systems use flexible or fuzzy matching, where they automatically generate extended dictionaries to take into account spelling variations and partial matches.

An example of a dictionary-based system is Polysearch [Cheng et al., 2008], an association min-207 ing tool. This approach combines several comprehensive dictionary thesauri to tag and normalize 208 entities. Whatizit [Rebholz-Schuhmann, 2013] is an online available tool that annotates text with 209 separate modules for different named entity types. This system is based on vocabularies extracted 210 from standard databases. For example, WhatizitChemical uses a vocabulary from ChEBI³ and 211 OSCAR3⁴, WhatizitDisease uses diseases terms from a vocabulary extracted from MedlinePlus⁵, 212 WhatizitDurgs uses a vocabulary extracted from DrugBrank⁶ and WhatizitOrganism uses a 213 vocabulary extracted from the NCBI taxonomy⁷. Another dictionary-based model is LINNAEUS 214 [Gerner et al., 2010]. It recognizes and normalizes named entities of species and applies regex 215 heuristics to solve ambiguities. 216

More recent tools have been developed under a hybrid approach using dictionaries since the combination of other methods together with dictionaries has shown improvement in performance. Besides, since the evaluation of these systems uses exact and fuzzy matching, the main requirement for high performance is to compose an extended dictionary with possible related terms.

221 1.4.1.3 ML-based models

Currently, ML models are the most frequently used for biomedical NER due to their positive
results in performance. Overall, the systems based on ML or hybrid approaches combining ML
with rule-based or dictionary-based models are the present state-of-the-art methods. ML can

³www.ebi.ac.uk/chebi/

⁴www-pmr.ch.cam.ac.uk/wiki/Oscar3

⁵medlineplus.gov

⁶go.drugbank.com

⁷www.ncbi.nlm.nih.gov/Taxonomy/taxonomyhome.html/

²²⁵ follow three methodologies, supervised, semi-supervised, and unsupervised learning.

In supervised learning the training of the models is done using labeled data. The first 226 supervised ML methods were based on SVM [Makino et al., 2002], HMM [Shen et al., 2003], 227 Decision Trees, and Naive Bayesian methods [Nobata et al., 1999]. CRF [Lafferty et al., 2001], 228 which considers the probability of contextual dependency words, is a method that has been 229 considered as a milestone of these models. Here, the independence assumptions made by Bayesian 230 inference and directed graphical models are shifted away. CRFs are a case of conditionally-trained 231 finite-state machines, where the final result is a statistical-graphical model that has shown high 232 performance in sequential data. It makes it a good option for tasks of language modeling, such as 233 NER. 234

DL [LeCun et al., 2015, Emmert-Streib et al., 2020] or neural network systems have become state-of-the-art models in several information extraction tasks, including biomedical NER [Furrer et al., 2019, Zhu et al., 2018]. Among the first DL architectures used for extracting biomedical entities are Feed Forward Neural Networks (FFNNs), Recurrent Neural Networks (RNNs), and CNNs.

FFNNs are the earliest neural network models, introduced by Bengio et al. [Bengio et al., 240 2000], who focused on "fighting the curse of dimensionality". This model learns from a distributed 242 continuous space of word vectors to estimate the conditional probability of each word appearing 243 with the others. However, one constraint of this model is that it is limited to pre-defined contextual 244 information and it is not compatible with timing and sequential information, so language cannot 245 be represented as a sequence of words but as a probable word space. Figure 1.3 shows the simplest 246 form of an FFNN, a single-layer perceptron.

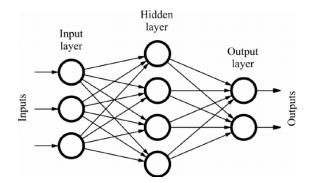


Figure 1.3: Example of an FFNN model (Figure taken from www.researchgate.net/figure/Sample-of-a-feed-forward-neural-network fig1 234055177).

On the other hand, CNNs are models used to extract contextual information from word embeddings. Figure 1.4 shows an example of the structure of a typical CNN, where two convolutional layers apply a filter to the input data, and a fully connected layer is added at the

end for the prediction task. A pioneering application in language modeling with CNNs was 250 introduced by Kim et al. [Kim et al., 2016]. This approach involves representing English words 251 as character embeddings, which are subsequently inputted into a CNN. The neural model filters 252 the embeddings to create feature vectors that represent the words. This work was later extended 253 to the biomedical domain by Zhu et al. [Zhu et al., 2018], who obtained and combined the 254 embeddings of characters, words, and POS tags from biomedical text. The embedding vectors 255 are fed to a CNN with multiple filters, giving as output a vector that represents the local features 256 of each term. This output is finally tagged using a CRF layer. 257

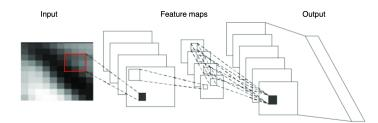


Figure 1.4: Example of a CNN model (Figure taken from www.researchgate.net/figure/ Structure-of-a-typical-convolutional-neural-network-CNN fig3 323938336).

RNNs were also explored to represent language as a collection of sequential tokens. LSTM, 258 a variation of RNNs, is the most frequently used for modeling language. The architecture of 259 LSTMs contains memory cells, which can learn long-term dependencies by retaining information 260 long time and controlling which inputs and outputs are preserved or forgotten in the memory. 261 Figure 1.5 shows an example of the structure of a LSTM model with three units. Each LSTM 262 unit is composed of three gates. The first of the three gates, called the forget gate is the one that 263 decides which information is discarded from the current internal state using a sigmoid function. 264 The second gate called the input gate, updates the internal state with new information using a 265 sigmoid function and a Tanh function combined. The last gate, called output gate, creates the 266 hidden representation to be passed to the next step based on the current internal state. 267

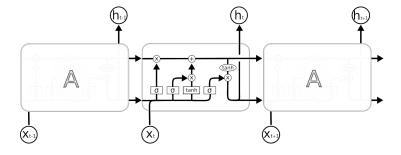


Figure 1.5: Example of a LSTM model (Figure taken from www.linkedin.com/pulse/look-rnns-lstm-gru-attention-mechanism-ayushee-mittal).

Bidirectional LSTMs (Bi-LSTMs) are an extension of LSTMs that learn from past and future 268 information, instead of only learning from past data as in LSTMs. This bidirectional learning 269 helps to better enrich and give more freedom for the development of a contextual language model 270 [Li et al., 2016]. Later, different works [Habibi et al., 2017, Yoon et al., 2019, Wang et al., 271 2019, Giorgi and Bader, 2020, Weber et al., 2020] proposed to combine Bi-LSTMs and CRFs 272 using the embeddings of words and characters showing positive effects in performance. The main 273 idea behind these works is to first obtain the word embeddings from a pre-trained model and 274 a Bi-LSTM to obtain the character embeddings for each word sequence. Both embeddings are 275 combined and given as input to a Bi-LSTM, followed by a CRF layer. The objective of the CRF 276 layer is to classify each word based on an IOB (Inside-Outside-Beginning) approach. An example 277 of this approach is shown below. 278

279

's- **VEGF** in **peripheral blood samples** was analyzed in 40 **RCC** ...' 'O' 'B-GGP' 'O' 'B-Org subs' 'I-Org_subs' 'I-Org_subs' 'O' 'O' 'O' 'O' 'B-Cancer'

The words that appear in bold in the sentence are the named entities identified and classified into the entity types shown in the labels below the words. For example, the label B- Org_subs of the word "peripheral" indicates that this word is the beginning of the named entity of the type Org_subs . Then, the labels I- Org_subs of the subsequent words "blood" and "samples", indicate that these words are inside of the same named entity of the type Org_subs . Therefore, it results in a multi-word named entity of the type Org_subs . The words in the sentence that are not in bold are labeled as O, indicating that they are not a named entity.

The most recent models developed for biomedical NER are based on transfer learning, a method where a model developed for a task is used to improve the generalization on a different task [Pan and Yang, 2010]. One of the main advantages of this approach is that it has shown positive performance, particularly for cases where the labeled data is reduced [Symeonidou et al., 2019]. BERT [Devlin et al., 2018] is one of the earliest models using this approach, achieving outstanding results in several NLP tasks, including NER.

The architecture of BERT has been used to develop similar models that are specific to the biomedical domain, such as BioBERT [Lee et al., 2020]. This model was trained on PubMed abstracts and PMC (PubMed Central)⁸ articles for different tasks, achieving high performance in biomedical NER on multiple benchmarks [Symeonidou et al., 2019]. Transformer models and other BERT-derived models that have been developed specifically for the biomedical domain are described in more detail in Chapter 2.

Semi-supervised learning is an approach mostly used when the amount of unlabeled data in the available data collection is larger than the labeled data, which is very often the case in the

⁸www.ncbi.nlm.nih.gov/pmc/

biomedical domain. Here, the tasks are extended to the development of a model that maps the 301 unlabeled data to the labels provided by the labeled data. An example of this approach is the 302 work of Munkhdalai et al. [Munkhdalai et al., 2015], who used it to incorporate chemical and 303 biomedical knowledge into the BANNER [Leaman and Gonzalez, 2008] system for NER. The 304 system runs in two parts, in the first part it processes the labeled data using NLP techniques 305 to extract rich features, i.e., word and character n-grams, lemma, and orthographic information. 306 In the second part, it pre-processes the unlabeled data and extracts word representations using 307 hierarchical clustering and Word2Vec. Then, both representations extracted from the labeled and 308 unlabeled data are used to train a CRF model. 309

On the other hand, unsupervised methods are used when only unlabeled data is available. This 310 learning presents the advantage of organizing unseen information without previous processing. 311 Following this approach, Zhang et Elhadad [Zhang and Elhadad, 2013] proposed a system 312 based on seed knowledge and signature similarities between entities. The seed knowledge is 313 taken from the seed concepts, semantic types, and semantic groups of the UMLS (Unified 314 Medical Language System)⁹ for each entity type, e.g., cell types, DNA, RNA, and proteins. This 315 information represents the domain knowledge. This candidate corpus is processed to obtain 316 word representation vectors based on a clustering technique, which is later used to generate the 317 signature similarity vectors for each entity class. The intuition behind these vectors is that the 318 same class has contextually similar words. They finally calculate the similarities of the candidate 319 signatures of the named entities and the signatures of the entity class for comparison. Similarly, 320 Sabbir et al. [Sabbir et al., 2017] proposed an approach for a word disambiguation system using 321 a knowledge base of concepts from the UMLS. Their results showed that unsupervised learning 322 can deal with ambiguous biomedical entities. 323

324 1.4.1.4 Hybrid models

Hybrid models combine rule-based models, dictionary-based models, and ML-based models to 325 gain performance. Most of the models combine ML with either dictionaries or rules, showing 326 an improvement, especially in recall. OrganismTagger [Naderi et al., 2011] is a hybrid model 327 that uses binomial rules of species to tag organisms. It uses also an SVM model to capture the 328 organism names that do not follow these rules for optimization. Following this idea, SR4GN 329 [Wei et al., 2012] is a system that uses rules to tag species and then, a dictionary to evaluate the 330 accuracy of the entities tagged. Other tools based on hybrid models are Gimli [Campos et al., 331 2013], Chemspot [Rocktäschel et al., 2012] and DNorm [Leaman et al., 2013], which use CRFs 332 with a thesaurus of taxonomy, while OGER++ [Furrer et al., 2019] uses FFNNs and a dictionary 333 and Soomro et al. [Soomro et al., 2017] use ML models and rules. 334

⁹www.nlm.nih.gov/research/umls/index.html.

335 1.4.2 Biomedical relation extraction

Biomedical RE is the task that usually follows NER. The main objective is to identify the association between the biomedical named entities. Among the principal interests of the ongoing biomedical RE research is to find the roles of genes and the interaction of proteins in different biological processes. Figure 1.6 shows the example of a sentence annotated with two directed relations of the type *Inhibitor*. These relations represent the fact that the word "benzamidine", annotated as a *Simple_chemical* named entity *inhibits* the two named entities of the type *GGP* (which stands for *Gene or gene product*).



Inhibition of binding of both plasminogen and plasmin to gp330 by benzamidine was similar.

Figure 1.6: Example of biomedical RE (Figure taken from [Mahendran et al., 2021]).

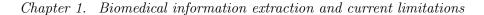
The techniques used to extract relations are classified into three main categories, co-occurrencebased models (Section 1.4.2.1), rule-based models (Section 1.4.2.2), and ML-based models (Section 1.4.2.3).

346 1.4.2.1 Co-occurrence-based models

Approaches based on co-occurrence are the earliest and simplest models for RE. Its principle is to consider that entities are associated if they occur together in the text. The more frequently the entities occur together, the higher the probability that they are associated. For example, Chen et al. [Chen et al., 2008] introduce a method based on co-occurrence statistics to calculate and evaluate the associations between diseases and relevant drugs from clinical text and biomedical literature.

353 1.4.2.2 Rule-based models

Models based on rules use the syntactic and semantic information of the text for RE. For example, 354 after applying POS tagging, these methods can look for verbs and prepositions that correlate 355 two nouns or noun phrases labeled as named entities to identify an association between them. 356 Figure 1.7 shows the syntactic parse tree of a simple sentence. The arrows connecting the words 357 represent the syntactic dependency between them and below the words are shown the POS tags. 358 The work of Fundel et al. [Fundel et al., 2007] proposes to use syntactic parse trees to identify 359 in the sentences noun phrases and a verb that associates them, indicating a relationship. An 360 example of a list of verbs can be considered to show implications between nouns, e.g., a list of 361 verbs including "regulates", "increases", "influences", and "catalyzes". 362



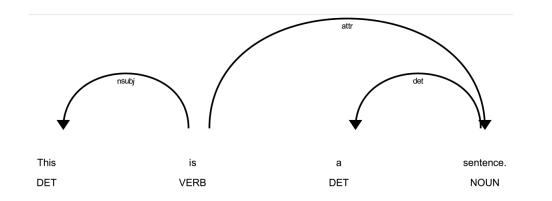


Figure 1.7: Example of syntactic parse tree (Figure taken from spacy.io/usage/visualizers).

363 1.4.2.3 ML-based models

These models, as in the case of NER, are mainly used in a supervised manner. An annotated corpus with pre-defined relations is often used to learn the model to extract relations. However, the main challenge of this approach is to acquire the annotated data. The datasets that are currently considered as baselines for the development of these models have been generated by BioCreative and BioNLP competitions [Sahu et al., 2019, Van Mulligen et al., 2012, Shardlow et al., 2018]. Which have been of great support to develop more accurate and effective models of biomedical RE.

SVMs were the first ML models to be used primarily for biomedical RE as they showed high 371 performance on text classification tasks and a low tendency to overfit. The crucial process in 372 this model is feature selection since accuracy and relationship mining depend on features. One of 373 the earliest methods using SVM [Özgür et al., 2008] proposed to combine different methods to 374 evaluate and find an appropriate kernel function to predict gene-disease relations. The kernel 375 function is based on a similarity measure of the distances between the paths of two genes in a 376 dependency parse tree. Later, it is proposed to extend the last study using an ensemble of SVMs 377 trained in small samples of data [Bhasuran and Natarajan, 2018]. They included a Word2Vec 378 representation combined with semantic and syntactic features, which improved the performance 379 of extracting disease-gene associations. 380

Other traditional ML models used for biomedical RE are Naive-Bayes [Jensen et al., 2014], Max-entropy based classifier with Latent Dirichlet Allocation (LDA) [Quan et al., 2016] and CRF Bundschus et al., 2008].

³⁸⁴ DL approaches have become the most used for biomedical RE since they do not require ³⁸⁵ complicated feature processing and present positive results in performance. The most widely used ³⁸⁶ DL methods include CNNs, RNNs, transformers, and hybrid models of these models combined ³⁸⁷ [Jettakul et al., 2019, Zhang et al., 2019, Hong et al., 2020, Raza and Schwartz, 2023]. The ³⁸⁸ information given as input to the models includes sentence-level, word-level, and lexical-level

features, which are represented as vectors, and the position of the named entities. The vectors are 389 calculated from a pre-trained word and positional vector space obtained from single or multiple 390 corpora. Also, the information on the shortest path between entities from dependency graphs, 391 POS tags, and chunk tags are commonly used as input features. The first approaches use CNNs 392 having as input features the dependency paths of the sentences represented with a vector word 393 space. Since these models require that all the input samples present the same size in the training, 394 the instances with a smaller size are padded with zeros. CNN layers are followed by a pooling 395 layer, and the output is used as input to a classification layer, which is usually an FFNN layer 396 with soft-max activation function [Hua and Quan, 2016]. 397

LSTM models, including Bi-LSTM, have also been used to learn features of sentences. One of 398 the advantages of these models compared to CNNs, is that they do not require all the samples 399 at the input to have the same size. In addition, they work well with long sentences since the 400 input is sequentially processed, which helps to associate named entities that are far from each 401 other in the text. The work of Hsieh et al. [Hsieh et al., 2017] propose to extract drug-drug and 402 protein-protein interactions using Bi-LSTM. Then, Zhang et al. [Zhang et al., 2018] extend the 403 last work comparing different architectures using two hierarchical layers. The first architecture 404 uses two simple RNNs, the second one two Gated Recurrent Units (GRUs), and the last one two 405 Bi-LSTMs, being the model with the best performance. The work of Zheng et al. [Zheng et al., 406 2018] proposes a Convolutional Recurrent Neural Network (CRNN) to extract chemical-disease 407 relations. CRNN is a hierarchical hybrid model composed of a CNN followed by a soft-max and 408 two Bi-LSTM layers. One of the main interests of using a hybrid architecture is to combine 409 the CNN's ability to learn local lexical and syntactic features in short sentences and the RNN's 410 capacity to learn dependency features in long sentences with complicated sequences of words. 411

In addition to RNNs, Graph Neural Networks (GNN) have also been used to encode syntactic 412 and semantic relationships preserving the structure of graphs. These models are designed to 413 operate on graphs looking to capture dependencies by passing messages between the nodes. One 414 advantage of GNNs is that they can cover deeper contextual information in the nodes since the 415 features are calculated from all the neighboring nodes. Graph Convolutional Networks (GCNs) 416 [Kipf and Welling, 2016] are a more recent approach for RE based on GNNs and CNNs, that 417 use graphs as input, representing the text and preserving its structure. Figure 1.8 shows the 418 example of a GCN model with two hidden layers. In graphs, named entities represent the nodes 419 and syntactic or semantic structures that connect them are the edges. An advantage of this 420 representation is that it can identify patterns that indicate significant associations. The work of 421 Zhao et al. [Zhao et al., 2019] presents a model that combines GCNs and a Bi-GRU layer used to 422 identify drug-drug interactions, finding that it outperformed other similar methods. 423

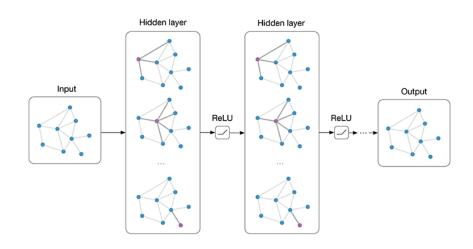


Figure 1.8: Example of GCN model (Figure taken from tkipf.github.io/graph-convolutional-networks/).

424 1.4.3 Biomedical event extraction

Biomedical EE aims at detecting the existence of events in the text and, if it is the case, to 425 discover the semantic-related information that commonly answers questions such as who, when, 426 where, what, why and how. According to Frisoni et al. [Frisoni et al., 2021], an event can be 427 defined as a specific occurrence of something that happens and involves an arbitrary number of 428 attributes and participants covering a specific semantic role, depending on the event type. The 429 interaction (i.e., dynamic relation) modeled by an event represents or leads to some state change. 430 The main purpose of extracting biomedical events is to be able to have detailed information 431 on the behavior of biomolecules and their constant changes that are spread in the literature. 432 Among the biomedical events that can be extracted are expression, transcription, localization, 433 binding, phosphorylation, and regulation. 434

The structure of an event consists of three main elements, an event trigger, one or more 435 event arguments, and their corresponding argument roles. The event trigger is a textual mention 436 that expresses the occurrence of an event, being commonly a verb or a noun. Event arguments 437 are named entities serving as participants or attributes with specific roles in the events. These 438 argument roles are the semantic relationships between the arguments and the event in which 439 they participate [Xiang and Wang, 2019]. Events can be also taken as arguments of other events, 440 called nested events, while if the arguments consist only of biomedical named entities, they are 441 called flat events. 442

Figure 1.9¹⁰ shows the example of a sentence containing two biomedical events, *-Reg* (which stands for *Negative regulation*) and *Locl* (which stands for *Localization*). The event constructed from the trigger word "excretion" of type *Locl* (the event is given the same type as the trigger)

 $^{^{10}}$ The visualization of the annotated sentence is done using the visualization tool brat (brat.nlplab.org/).

presents as a single argument the biomedical entity of type D/C (which stands for "Drug or compound"), playing the role of Th (which stands for *Theme*). This role allows answering the question "What is excreted?". On the other hand, the event constructed from the trigger word "reduces" of the type *-Reg*, presents two arguments. The first argument is a biomedical entity of the type *Drug or compound*, playing the role of *Cause*. This role allows answering the question "What causes the reduction?". The second argument is the nested event *Locl* described before, playing the role of *Theme*, answering the question "What is reduced?".

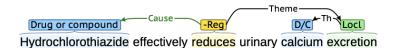


Figure 1.9: Example of event extraction; the *-Reg* (*negative regulation*) event has the *Locl* (*localization*) nested event as argument.

Biomedical EE and RE are tasks that share some similarities, such as extracting information from the text and transforming it into structured relational knowledge. However, RE focuses on discovering semantic information between two named entities forming directed or non-directed binary relations. In contrast, EE allows finding n-ary relations between a trigger and its arguments (named entities or other triggers).

Figure 1.10 shows the example of two biomedical sentences (a) and (b) annotated with relations (left side) and events (right side). In sentence (a) the RE system is not able to capture essential contextual information, such as "over-expressed", which is a condition for the relation of the type +Reg to be true. While the EE system considers the context words to build the events. In sentence (b) RE builds two binary relations that provide incomplete information, while EE builds a single event with three arguments, taking into account the context to indicate the role of each argument.

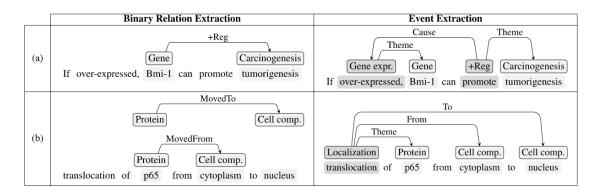


Figure 1.10: Comparison between biomedical RE and biomedical EE (Figure taken from [Frisoni et al., 2021]).

EE is usually divided into three main subtasks, event trigger detection, argument identification,
and event construction.

Event trigger detection identifies and classifies the trigger words into a set of predefined types of event triggers, while argument identification identifies and classifies the roles between the event triggers and their respective arguments [Shen et al., 2019]. Finally, event construction refers to the unmerging of the arguments that correspond to the same event for its construction [Björne and Salakoski, 2011].

Event trigger detection has a fundamental role in the construction of events. Indeed, the 472 triggers are the targets that allow us to know that an event may exist [Cui et al., 2020]. This 473 subtask is usually considered a classification problem, where each word needs to be classified into 474 a predefined set of trigger types. The difficulty in detecting triggers comes from the sensitivity to 475 the domain or subdomain (text can present very specialized language), linguistic forms (triggers 476 can be single words, multi-words, discontinuous markers), and ambiguity on the trigger class 477 (a trigger word can be given different trigger classes) [Zerva and Ananiadou, 2015]. Among the 478 solutions to tackle these problems, it is proposed to include extra features to provide syntactic 479 information about the text, such as the parts-of-speech (POS) tags (token function in meaning 480 and grammar within the sentence), which have been demonstrated to help detect event triggers 481 [Shen et al., 2019]. 482

Argument identification is also considered a multi-category classification problem, where the 483 directed relation between a trigger and an entity or other event needs to be classified into a 484 predefined set of role types. One of the main complexities in identifying arguments is that they 485 can be part of one or multiple events (one-to-one and one-to-multiple relations), where they 486 play the same or different roles. Following the work of Ramponi et al. [Ramponi et al., 2020], 487 event trigger detection is the main source of errors in event extraction, where around 31 % of the 488 errors correspond to non-detection of triggers and 28 % to over-detection of triggers. Further, the 489 non-detection of arguments represents around 23 % of errors, and the over-detection of arguments 490 around 7 %. 491

Various models have been developed to address these subtasks and attempt to overcome these errors. They can be classified into three categories: rule-based models (Section 1.4.3.1), ML-based models (Section 1.4.3.2), and hybrid models (Section 1.4.3.3).

495 1.4.3.1 Rule-based models

Analogously to biomedical NER and biomedical RE the earliest models attempting biomedical
EE used human-crafted templates to match the events. Templates are constituted of rules or
patterns that encode domain and linguistic knowledge, specific lexical items, and semantic classes.
Following this approach, KrakeN [Akbik and Löser, 2012] identifies n-ary facts using hand-written

extraction rules based on dependency parses. Similarly, Exemplar [Mesquita et al., 2013] is a system to detect relations between triggers and multiple arguments with their corresponding roles. Later, it was introduced NESTIE [Bhutani et al., 2016] to identify nested relations using manually designed rules based on dependency parse trees. Then, MONTEE [de Vroe et al., 2021] was introduced to identify the modality of events (i.e. that indeed took place or did not take place) and their degree of uncertainty. Their system is based on a modality lexicon and a set of dependency graph patterns.

Rule-based models exhibit high extraction accuracy when rules are meticulously refined. However, they come with drawbacks. They tend to be costly to create and upkeep. They lack flexibility and struggle with generalizability across different domains, potentially limiting their ability to handle semantics.

511 1.4.3.2 ML-based models

Most of the biomedical EE methods are developed based on ML models, mainly following supervised learning. The ground truth labels used to train the models are obtained from manual or semi-automatic annotated corpora. Among the information that can be extracted from these annotated data are the lexical (e.g., n-grams, lemmas, POS tags), syntactic (e.g., dependency parsing relations), and semantic (e.g., synonyms and event/entity types) features.

The earliest ML approaches adopted pipeline architectures and classifiers based on SVM. The 517 first version of the Turku Event Extraction System (TEES-SVM) [Björne and Salakoski, 2011], 518 one of the first state-of-the-art biomedical EE models, reformulates biomedical EE as a graph 519 construction problem decomposed in sequential nodes and edges that are classified with SVMs. 520 EventMine [Miwa and Ananiadou, 2013] is another system based on SVMs that obtained the 521 first and second ranks in two biomedical tasks from BioNLP'13 [Pyysalo et al., 2015]. In the case 522 of [Liu et al., 2013b], they decomposed EE into a sequence of binary classification problems of 523 relations extracted (using a (trigger, argument) structure). When the events presented multiple 524 arguments, they multiplied the number of samples by the number of arguments and added a 525 fusion step to extend the tuples. 526

More recent works use DL models, which present the advantage of automatically extracting 527 features that in traditional ML models need to be manually defined. In the work of Nguyen and 528 Grishman [Nguyen and Grishman, 2015] was introduced a pioneering approach that employs 529 CNNs with non-consecutive convolution for event trigger detection, spanning various domains. 530 The advantage of this model is that it addresses the limitation of CNNs, which tend to model 531 words consecutively, potentially overlooking non-consecutive words that hold significance for event 532 detection. Then, TEES-CNN was introduced [Björne and Salakoski, 2018], an upgraded version 533 of TEES-SVM that incorporates CNNs and word embeddings to extract biomedical events. Wang 534

et al. [Wang et al., 2017a] proposed also a CNN model with multiple distributed features that include semantic information and the word-entity distance in a dependency tree.

RNNs have also been widely used for biomedical EE. In the work of Nguyen et al. Nguyen 537 et al., 2016], it was developed an RNN model based on Bi-GRUs. Similarly, Jagannatha et al. 538 [Jagannatha and Yu, 2016] employed Bi-LSTMs and Bi-GRUs for extracting event triggers from 539 Electronic Health Records (EHR). They utilized a skip-gram model trained on biomedical data 540 to acquire word embeddings and then compared the system's performance with that obtained 541 using CRF. Additionally, Rahul et al. [Rahul et al., 2017] proposed the use of RNNs for detecting 542 biomedical event triggers. They integrated word and entity type embeddings as features, without 543 relying on any hand-designed features. Given that event trigger detection is typically done at the 544 sentence level, some works [Duan et al., 2017, Zhao et al., 2018] investigated enhancing context 545 information by incorporating the complete document representation. Both studies advocate 546 employing RNNs to extract cross-sentence features, all without relying on external resources. 547

On the other hand, Nguyen and Grishman [Nguyen and Grishman, 2018] introduced a GCN model that exploits syntactic dependency relations, using dependency trees to link words to their informative context for event detection. In Yan et al. [Yan et al., 2019], it is proposed a GCN model that integrates aggregative attention to effectively model and aggregate multi-order syntactic representations of sentences. In the case of Cui et al. [Cui et al., 2020], they augmented the GCN with a relation-aware concept, which leverages syntactic relation labels to model the connections between words.

In addition to conventional neural network models, the integration of pre-trained language 555 models based on transformers has become common in event detection due to their ability to 556 enhance the performance of existing systems. DeepEventMine [Trieu et al., 2020] stands as an 557 end-to-end event extraction system composed of four primary modules: BERT model, trigger 558 and entity detection and classification, relation extraction, and event identification. BERT serves 559 as the foundational model for each module, supplemented by the addition of a linear layer. A 560 key objective of this system is to enhance the extraction of nested events, a feat it accomplished 561 by achieving a new state-of-the-art performance across seven biomedical nested event extraction 562 tasks. The work of Portelli et al. [Portelli et al., 2021] proposed a comparison between six 563 transformers models, BERT and five of its variants, for the identification of Adverse Drugs and 564 Events (ADEs). They showed that span-based pre-training, from spanBERT [Joshi et al., 2020], 565 provides an improvement in the recognition of ADEs, and that the pre-training of the models 566 in the specific domain is particularly useful in comparison to training the models from scratch. 567 In the case of Ramponi et al. [Ramponi et al., 2020], they developed BEESL, a neural network 568 model based on a sequence labeling system for the extraction of events. Their system converts 569 the event structures into a format of sequence labeling and uses BERT as a language model. Also, 570 Chen [Chen, 2021] proposed the Multi-Source Transfer Learning-based Trigger Recognizer system, 571

which is an extension of transfer learning using multiple source domains. All the datasets from the different domains are used to jointly train the neural network, achieving a higher recognition performance in the biomedical domain, and showing a wide coverage of events.

575 1.4.3.3 Hybrid models

Various hybrid models integrating different approaches for biomedical EE have been proposed. 576 For instance, Liu et al. [Liu et al., 2013a] implemented exact and approximate subgraph matching 577 techniques to search for isomorphisms between graph-based patterns and sentence dependency 578 graphs, enabling the extraction of biomedical events. Furthermore, Wang et al. [Wang et al., 579 2018] introduced a Bi-LSTM with CRF model for detecting biomedical event triggers. In the 580 work of He et al. [He et al., 2021], event trigger detection was divided into two stages. They 581 used a Bi-LSTM model with an attention mechanism for event trigger detection, coupled with 582 a passive-aggressive online algorithm for event categorization. Additionally, Abdulkadhar et 583 al. [Abdulkadhar et al., 2021] leveraged graph-based kernels and lexico-syntactic patterns for 584 event trigger detection and argument identification. This involved the combination of Multiscale 585 Laplacian Graph (MLG) and Feature-based Linear Graph (FLG) kernels. These approaches 586 conducted a comprehensive analysis of the structure of biomedical sentences across multiple scales, 587 capturing topological relationships between event nodes and various token-based, sentence-based. 588 parsing-based, and domain-specific features. 589

⁵⁹⁰ 1.5 Post-processing

Post-processing serves as the final step in the information extraction pipeline, aiming to enhance the quality and precision of system output through various processes. This includes tasks like resolving abbreviation ambiguities, disambiguating classes and terms, and addressing issues with parenthesis matching. For instance, in biomedical NER, post-processing involves identifying co-referring terms of an untagged named entity and labeling them with the appropriate class. In the context of biomedical EE, post-processing can be employed to assess argument candidates of partial events, ultimately aiding in the completion of constructed events.

⁵⁹⁸ 1.6 Current limitations of biomedical information extraction

There are many current limitations on biomedical information extraction systems. In the case of biomedical NER, one of the main challenges is the large number of synonyms, alternative expressions, or abbreviations with non-standard terms of the same word that induce the explosion of word vocabulary, e.g., the expressions *HIV-1 enhancer* and *HIV 1 enhancer* [Gridach, 2017]. Oppositely, the same word or sentence can refer to more than one type of named entity, causing an ambiguity or polysemy problem. For example, the term *TNF alpha* can correspond to the *protein* type or the *DNA* type, depending on the context. Moreover, many entities are composed of long sequences of tokens, complicating the detection of boundaries [Zhao et al., 2021].

Biomedical RE systems encounter similar issues. The variation in the non-standard expressions 607 of biomedical entities may represent a limitation in RE as in NER. Also, the availability of well-608 annotated biomedical data is reduced since it requires domain expertise for manual annotation. 609 Therefore, it becomes difficult to have enough data for the training of more complex DL models. 610 Extracting biomedical events introduces further challenges, such as the existence of multiple 611 events with the same word trigger but different types or the same argument participating in 612 different events with different roles. Also, it requires capturing complex relations, i.e., n-ary 613 and nested relations, connected to a trigger, defining multi-relational structures. These complex 614 relations may involve long-range dependencies, where arguments are distant from each other or 615 the trigger [Frisoni et al., 2021]. Moreover, the frequent use of linguistic modalities to express 616 uncertainty in biomedical texts requires careful consideration for constructing accurate biomedical 617 events. For example, in the phrase "We examined whether [...]" it can be understood that the 618 subject is under examination and it is not an affirmation, while the phrase "The results suggest that 619 [...]", expresses speculation [Zerva and Ananiadou, 2015]. Addressing these challenges is crucial 620 for advancing biomedical information extraction and enabling more precise and comprehensive 621 biomedical knowledge extraction. 622

Furthermore, the evolving nature of biomedical research and the continuous influx of new scientific literature pose additional challenges for biomedical information extraction systems. Keeping up with the latest advancements, terminology, and domain-specific knowledge requires regular updates and adaptations of these systems. Additionally, the integration of diverse data sources, such as electronic health records, clinical trial data, and biomedical literature, presents a need for interoperability and harmonization of information extraction approaches across different data modalities.

Despite these challenges, significant progress has been made in the development of biomedical information extraction systems. The combination of ML techniques, NLP algorithms, and domainspecific knowledge has shown promising results in extracting valuable information from biomedical texts. Continued research efforts and collaborations between domain experts, data scientists, and computational linguists hold the potential to further enhance the performance and applicability of these systems.

Chapter 2

Transformer language models for biomedical event extraction

Contents

2.1 Pre-	trained transformer language models	31
2.1.1	Foundation principles of transformer models	32
2.1.2	Core concepts of transformer models	34
2.1.3	BERT: a pre-trained transformer model	38
2.2 Bior	2.2 Biomedical language models based on BERT	
2.2.1	Biomedical event extraction using transformer models $\ldots \ldots \ldots$	43
2.2.2	Challenges of transformer models in the biomedical domain	45

¹ Overview

² Transformer models have shown an important impact on various NLP tasks, leveraging self-³ attention mechanisms and parallel processing to achieve notable results. With their ability to ⁴ capture long-range dependencies and contextual information, transformer models have achieved ⁵ remarkable success in tasks such as information extraction, sentiment analysis, and text generation. ⁶ This chapter explores the fundamental principles, architecture, and training procedures of ⁷ transformer language models, aiming to describe their implications in NLP and biomedical ⁸ applications.

⁹ 2.1 Pre-trained transformer language models

Pre-trained language models that are based on transformers, e.g., BERT, RoBERTa, and T5, have
started a new approach in modern NLP. These models acquire the advantages of transformers,

¹² transfer learning, and self-supervised learning.

Transfer learning refers to a model that transfers the knowledge learned from a source task 13 into a new task. For example, in computer vision, models are trained using a large set of labeled 14 images. Then, these pre-trained models are used for similar tasks when the datasets are reduced. 15 Among the main advantages of reusing these pre-trained models is that they learn language 16 representations that are useful across different tasks and also avoid having to train downstream 17 models from scratch. However, in NLP it is difficult to train models using large sets of data 18 since annotated databases are small. To solve this problem, transformer language models are 19 pre-trained using self-supervised learning on large unlabeled datasets. Self-supervised learning 20 consists of using labels that are created automatically based on the common patterns extracted 21 from the input data, and not manually as in supervised learning. After the model is pre-trained 22 over a large set of text, it can be used for different downstream tasks through a process of 23 fine-tuning by adding task-specific layers. 24

This adaptable framework allows for efficient and effective utilization of pre-trained transformer models across a wide range of NLP applications. The next section delves into the foundational principles of transformers, providing a deeper understanding of their inner workings and capabilities.

29 2.1.1 Foundation principles of transformer models

Transformer models, such as BERT, comprise two fundamental elements: the embedding layer 30 and the transformer encoding layers. The embedding layer processes input tokens and produces a 31 vector for each token. Within this layer, there are three or more sub-layers, each dedicated to 32 generating a specific type of embedding for every input token. The initial sub-layer transforms 33 the input tokens into a sequence of vectors. The subsequent sub-layers contribute supplementary 34 details, such as the token's position within the input text. The final representation X for the 35 given input tokens $x_1, x_2, ..., x_n$ is calculated by summing the embedding from all the sub-layers, 36 as shown in Equation (2.1), assuming that only three embedding types are summed, $I \in \mathbb{R}^{n \times e}$, 37 $P \in \mathbb{R}^{n \times e}$ and $S \in \mathbb{R}^{n \times e}$. Here $X \in \mathbb{R}^{n \times e}$ represents the final input embeddings matrix, n 38 represents the number of tokens and e represents the dimension of the embeddings. 39

$$X = I + P + S \tag{2.1}$$

This representation is then passed through a sequence of transformer encoder layers. Each transformer encoder layer consists of three key components: a Multi-Head Self Attention (MHSA) mechanism, a Position-Wise Feed Forward Network (PFN), and Add and Norm operations, as observed in Figure 2.1.

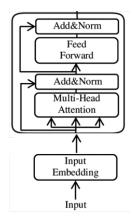


Figure 2.1: Example of transformer encoder.

MHSA independently applies self-attention multiple times in the input sequence to relate all 44 the tokens to each other. Self-attention has shown to be a better alternative than convolution and 45 recurrent layers to encode global contextual information [Kalyan et al., 2022]. In self-attention, 46 each input token vector is updated with the contextual information applying a weighted sum of all 47 the token vectors. These weights are obtained through attention scores. The input representation 48 matrix X is then transformed into three matrices, Query $(Q \in \mathbb{R}^{n \times q})$, Key $(K \in \mathbb{R}^{n \times k})$ and 49 Value $(V \in \mathbb{R}^{n \times v})$, using three weight matrices $W^Q \in \mathbb{R}^{e \times q}$, $W^K \in \mathbb{R}^{e \times k}$ and $W^V \in \mathbb{R}^{e \times v}$. Here 50 $q = k = v = \frac{e}{h}$, where h represents the number of self-attention heads. If only one self-attention 51 layer is used, the meaning of a word would mainly depend on the word itself. Then, by applying 52 self-attention multiple times in parallel using the different weight matrices, as in MHSA, it is 53 possible to take into account multiple positions while encoding a word. 54

PFN consists of two linear layers with a non-linear activation function, which may vary 55 depending on the model. This step is applied to each input token vector, sharing the same set of 56 parameters in all of them. Then, in the Add and Norm layer, Add represents residual connection 57 and Norm represents layer normalization. Add and Norm are applied to both, MHSA and PFN, 58 to avoid vanishing and exploding gradient problems. Therefore, for each transformer encoder 59 layer, the input tokens are updated by the encoding of the global contextual information. In that 60 way, the sequence of transformer encoders allows the models to encode deeper information. This 61 encoding is done with Equation (2.2) and Equation (2.3), where LN refers to layer normalization, 62 \dot{E}_{m-1} represents the output after applying Add and Norm to the output from MHSA and E_m 63 represents the output after applying Add and Norm to the output from PFN in the m^{th} encoder 64 layer. Overall, E_m is the output from the m^{th} encoder layer with E_{m-1} as input, and the input 65 for the first layer is $E_0 = X$. 66

$$\hat{E}_{m-1} = LN(E_{m_1} + MHSA(E_{m-1}))$$
(2.2)

33

$$E_m = LN(\hat{E}_{m-1} + PFN(\hat{E}_{m-1}))$$
(2.3)

⁶⁷ 2.1.2 Core concepts of transformer models

The main core concepts of pre-trained language models based on transformers correspond to the embedding vectors (Section 2.1.2.1), the pre-training methods (Section 2.1.2.2), and the fine-tuning methods (Section 2.1.2.3).

71 2.1.2.1 Embeddings

The embeddings are representations of data in a low-dimensional space. In pre-trained language models based on transformers, embeddings can be categorized into two types: main embeddings and auxiliary embeddings. Main embeddings are responsible for mapping the input sequence to a sequence of vectors, capturing the primary information. Whilst auxiliary embeddings provide supplementary and valuable information that enhances the understanding of the input data [Gopalakrishnan et al., 2019].

In the main embeddings, the mapping of the sequence of words into a sequence of vectors 78 can be done based on characters (character embeddings), subwords (subword embeddings), or 79 codes (code embeddings). Character embeddings or char-based embeddings, are designed to 80 represent individual characters within a vocabulary, including letters, punctuation symbols, special 81 characters, and numbers. These embeddings are initialized randomly and then refined through 82 model pre-training. The primary benefit of character embeddings lies in their compact vocabulary 83 size, which solely encompasses characters. However, a drawback is the increased duration of 84 pre-training. As the sequence length expands when using character-level embeddings, the pre-85 training process becomes more time-consuming, resulting in slower model training. The subword 86 embeddings involve constructing a vocabulary that includes characters, as well as the most 87 common subwords and words. The principle of constructing a subword embedding vocabulary is 88 to represent frequent words as complete words, while rare words are represented using meaningful 89 subword units. The size of subword embedding vocabularies is typically moderate since they 90 leverage subwords to capture infrequent and misspelled words. Several popular algorithms used for 91 generating subword embedding vocabularies include Byte-Pair Encoding (BPE), Byte-Level BPE, 92 Word-Piece, Unigram, and Sentencepiece. In the case of code embeddings, they are designed to 93 encode sequences of codes into corresponding vectors. These embeddings are employed in models 94 that are specifically tailored for scenarios where the input is not a sequence of words, but rather 95 information represented as sequences of codes. The number of code embeddings incorporated in 96 these models varies depending on the specific implementation. For instance, a model can focus 97 solely on disease codes. Whereas another may include embeddings for a broader range of codes, 98

⁹⁹ encompassing disease, medication, procedure, and clinical notes [Kalyan et al., 2022].

In summary, main embeddings serve as representations of the input sequence in a lower-100 dimensional space, capturing the essential information. Whereas auxiliary embeddings enrich the 101 main embeddings by providing additional information to enhance the model's learning capabilities. 102 To obtain a representation vector for each input token, the main embedding is combined with 103 two or more auxiliary embeddings, allowing the model to leverage the comprehensive information 104 encoded in these embeddings. Some examples of auxiliary embeddings are position embeddings, 105 segment embeddings, age embeddings, gender embeddings, and semantic group embeddings. 106 In the case of position embeddings, they enrich the representation of each token in the input 107 sequence by incorporating its positional information. Since transformer models lack convolution 108 or recurrence layers that can inherently capture token order, position embeddings are used to 109 explicitly encode the token's position in the sequence. These embeddings can either be pre-defined 110 or learned during the model's pre-training, allowing the model to effectively capture the positional 111 relationships between tokens. 112

113 2.1.2.2 Pre-training

Pre-training based on self-supervised learning involves large volumes of unlabeled data. The pre-training allows the model to learn language patterns and representations that will be useful across tasks. Besides, it avoids initializing the training of other models from scratch and overfitting when the data is reduced [Zhao et al., 2021].

Pre-training methods can be classified into three categories, mixed-domain, domain-specific, 118 and task adaptive. In mixed-domain pre-training, the model is trained using general and in-119 domain text. If initially the model was pre-trained over the general domain and then adapted to 120 the biomedical domain, it is called continual pre-training. This is the approach generally adopted 121 in the biomedical domain. For example, in the case of BioBERT, its pre-training is initialized 122 with the BERT weights and then, further pre-trained on PubMed abstracts and PubMed Central 123 (PMC) full-text articles. If both domains are combined for the whole pre-training, it is called 124 simultaneous pre-training. This approach is especially used when the in-domain text is reduced. 125 Generally, the in-domain data is over-sampled to ensure a balanced pre-training. 126

In domain-specific pre-training, the model is pre-trained using only in-domain data, increasing the in-domain vocabulary. For example, PubMedBERT was trained from scratch using PubMed abstracts and PMC full-text articles. Finally, in task adaptive pre-training the model is pre-trained using task-specific unlabeled data to learn both domain and task-specific knowledge. This type of pre-training is less expensive in comparison to the two last pre-training methods since it requires a relatively small corpus of unlabeled sentences related to the task.

During the pre-training process, models learn language representations based on the supervision

given by the pre-training task. This pre-training task is a pseudo-supervised task, where the labels are generated automatically. Depending on the approach, the pre-training tasks are classified into three main categories, word-level, phrase-level, and sentence-level. Among the most commonly used pre-training tasks are masked language modeling (MLM), replaced token detection (RTD), sentence boundary objective (SBO), next sentence prediction (NSP), and sentence order prediction (SOP).

MLM refers to predicting the missing tokens based on the left and right contexts. Here, for a 140 given sequence x with the tokens $x_1, x_2, ..., x_m$, a subset of tokens are randomly chosen and 141 replaced with a special token, e.g., [MASK], to corrupt the input. RTD involves verifying if 142 a token in the input was replaced or not. Here, some input tokens are replaced using words 143 predicted from a generator network, and then the model acts as a discriminator, looking to predict 144 the status of the words as replaced or not. These two approaches are developed at the word level. 145 SBO, which is developed at the phrase level, consists of predicting an entire masked span based on 146 the context. Initially, a span of tokens is randomly chosen and masked. Then, the model is asked 147 to predict those masked tokens based on the token representations at the boundary. The main 148 difference between this approach and MLM is that MLM predicts the masked token based on the 149 final hidden vector of that masked token, while in SBO, the model predicts the masked token based 150 on the final hidden vectors of the boundary tokens and the position embeddings of the masked 151 token. In NSP the pre-training is done at the sentence level, involving the prediction of whether 152 two sentences are consecutive or not. This classification task is also called a two-way sentence 153 pair. SOP is also a sentence-level classification task, focused on modeling inter-sentence coherence. 154 This approach is also a two-way sentence pair classification. Together with these pre-training 155 tasks, the auxiliary pre-training tasks help to enrich models' knowledge using manually annotated 156 in-domain sources. For example, the biomedical meta-thesaurus Unified Medical Language System 157 (UMLS)¹¹ has been used to inject biomedical knowledge by further pre-training models in the 158 domain, such as BioBERT and PubMedBERT. 159

Pre-training plays a crucial role in equipping the model with general or in-domain knowledge
that can be applied to various tasks. However, to achieve optimal performance on a specific task,
the model must acquire task-specific knowledge with the additional process of fine-tuning.

163 2.1.2.3 Fine-tuning

The task-specific knowledge is acquired through a process known as fine-tuning, where the model is trained on task-specific datasets. Pre-trained language models based on transformers incorporate task-specific layers on top of the pre-trained transformer. For instance, in text classification, the model requires both a contextual encoder to learn contextual representations of input tokens

¹¹www.nlm.nih.gov/research/umls/index.html

and a classifier to project the final sequence vector and generate the probability distribution.
The classifier acts as the task-specific layer, typically implemented as a softmax layer in text
classification.

Fine-tuning methods can be broadly categorized into two approaches, intermediate fine-tuning 171 (IFT) and multi-task fine-tuning. The IFT approach allows the model to learn knowledge specific 172 to the domain or the task from large corpora and improve the performance on small target 173 datasets. IFT can be done in four different ways, (1) same task different domain, (2) same task 174 same domain, (3) different task same domain, and (4) different task different domain. Firstly 175 the source and the target datasets are from the same task but correspond to different domains. 176 The model can be first fine-tuned using a general domain dataset and then, fine-tuned on a small 177 in-domain dataset. The second way uses the source and target datasets from the same task and 178 domain. Thirdly the source and the target datasets are from different tasks but in the same 179 domain. This allows the model to obtain more specific knowledge about the domain improving 180 the performance on in-domain target tasks. For the last way, the source and the target datasets 181 are from different tasks and different domains. 182

The multi-task fine-tuning approach allows the model to be fine-tuned on multiple tasks 183 simultaneously. In this setup, the embedding and transformer encoder layers are shared across all 184 tasks, while each task is associated with its dedicated task-specific layer. The use of multi-task 185 fine-tuning enables the model to acquire both domain-specific and task-specific reasoning abilities 186 by leveraging information from multiple tasks. Additionally, the larger training set resulting from 187 the inclusion of multiple tasks helps mitigate the risk of overfitting. This fine-tuning approach 188 proves particularly valuable in low-resource scenarios, which are frequently encountered in the 189 biomedical domain. In addition, utilizing a single model for multiple tasks eliminates the need to 190 deploy separate models for each task, leading to significant savings in computational resources, 191 time, and deployment costs. However, it is important to acknowledge that multi-task fine-tuning 192 does not guarantee optimal results in all cases. In situations where the initial fine-tuning does not 193 yield the desired outcomes, an iterative approach can be employed, repeatedly applying multi-task 194 fine-tuning to identify the most effective subset of tasks. This iterative process allows for the 195 refinement and optimization of the model's performance [Kalyan et al., 2022]. 196

Following these core concepts, different models of transformers have been developed for various purposes. One of the notable models that emerged from this progression is BERT, which introduced bidirectional context and pre-training on vast amounts of text data. The details of this model are described below.

201 2.1.3 BERT: a pre-trained transformer model

BERT [Devlin et al., 2018] is a contextualized word representation model based on a masked 202 language model pre-trained with bidirectional transformers [Lee et al., 2020]. The architecture 203 of BERT is based on the multi-layer bidirectional transformer model. It presents two model 204 sizes, $BERT_{BASE}$ (shown in Figure 2.2), with 12 layers and 768 hidden size embeddings (110 205 million trained parameters in total), and $BERT_{LARGE}$, with 24 layers and 1024 hidden size 206 embeddings (340 million parameters). Initially, BERT tokenizes the input text into words or 207 sub-words to calculate the embeddings based on WordPiece, with a vocabulary of 30,000 tokens. 208 The first token of each statement is a special classification token ([CLS]) and its final hidden 209 state represents the aggregate sequence representation that is used for classification tasks. The 210 sequence of these input tokens is constituted with initial vectors that are the combination of the 211 token embeddings, the (token) position embeddings, and the segment embeddings (text segment 212 to which the token corresponds) through element-wise summation. The embeddings of extra 213 features can be computed and included in this summation, such as the POS embeddings (token 214 function in meaning and grammar within the sentence) Shen et al., 2019. 215

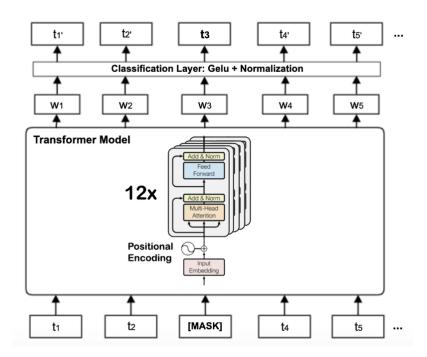


Figure 2.2: BERT architecture based on a transformer model (Figure taken from [Khalid et al., 2021]).

The embeddings are then passed to a set of layers of transformer modules. Figure 2.3 shows the example of a transformer encoding layer. It is mainly composed of two parts, an encoder and a decoder. The encoder processes the input word embeddings to generate encodings that contain complex information from the inputs. These encodings are passed to the decoder layer, which uses the contextual information from the encodings to generate an output sequence. Each transformer layer generates a contextual representation of every token by summing the non-linear transformation of the tokens' representations from the previous layer. This representation is weighted by the attention calculated using the representations of the previous layer as a query. The last layer generates the contextual representations for all the tokens, where the information of the whole text span is combined [Gu et al., 2021].

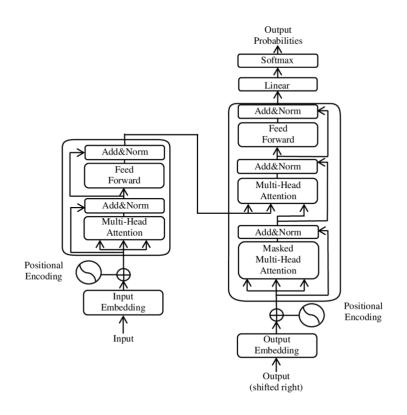
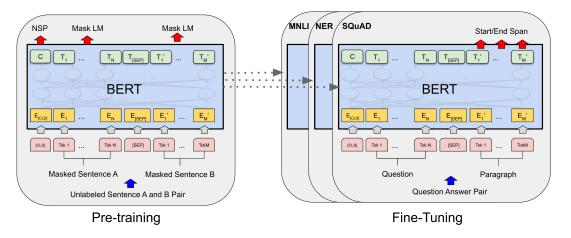


Figure 2.3: Example of transformer model (Figure taken from en.wikipedia.org/wiki/Transformer_(machine_learning_model)).

The framework of BERT is composed of two stages, pre-training, and fine-tuning, as shown in 226 Figure 2.4. In the pre-training, BERT is trained on unlabeled data over two unsupervised tasks, 227 MLM and NSP. In MLM, 15 % of the tokens are randomly masked of all WordPiece tokens in 228 each sequence. Then, these tokens are replaced 80 % of the time with the [MASK] token, 10 % 229 of the time with a random token, and 10~% of the time the token is unchanged. The tokens that 230 were replaced with [MASK] are used to predict the original token using cross-entropy loss. In 231 NSP, the model is pre-trained for a binary NSP task, where choosing sentences A and B for each 232 sample, 50 % of the time B is the next sentence following A and 50 % of the time it is a random 233 sentence. The data used for this pre-training correspond to the BookCorpus [Zhu et al., 2015] 234



235 (800 million words) and English Wikipedia (2,500 million words).

Figure 2.4: Representation of pre-training and fine-tuning of BERT (Figure taken from [Devlin et al., 2018]).

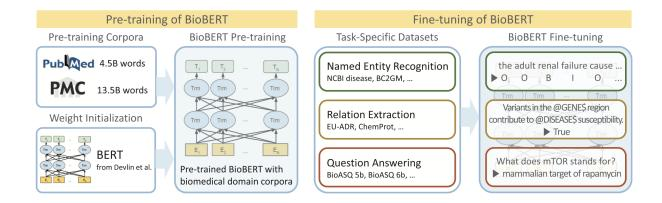
For the fine-tuning step, the model is initialized with the parameters from the pre-training 236 which are fine-tuned with labeled data from downstream tasks, e.g., QA or NER. This step 237 is relatively inexpensive in comparison to pre-training. Here, BERT uses the self-attention 238 mechanism to encode the sequence of tokens and model downstream tasks. For each task, 239 the model receives the task-specific inputs and fine-tune all the parameters end-to-end. The 240 representation of the tokens is finally fed into an output layer relative to a specific task. For 241 instance, the [CLS] representation is fed to a classification layer for tasks such as sentiment 242 analysis or RE. There is a specific fine-tuned model for each downstream task, even if all of 243 them are initialized with the same pre-trained parameters. Therefore, the architecture of BERT 244 may present minimal differences between the pre-trained architecture and the final downstream 245 architecture, depending on the downstream task [Koroteev, 2021]. 246

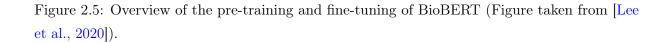
247 2.2 Biomedical language models based on BERT

Building upon the BERT framework, other transformer-based language models have emerged,
pre-trained not only on general domain data but also on specific domains like biomedical data.
This specialized pre-training allows for more effective adaptation to in-domain tasks within the
biomedical field.

Intuitively, pre-training the models with biomedical data would help for biomedical applications. This has been shown by prior works, where pre-training using text from PubMed has allowed a better performance in biomedical NLP tasks [Peng et al., 2019, Beltagy et al., 2019, Lee et al., 2020]. Biomedical pre-trained language models present key differences from the original BERT model. For example, the hyperparameters specific to biomedical models have been fine-tuned

to optimize their performance on biomedical text data. These hyperparameters include batch 257 size, learning rate, and the number of training epochs, tailored to the specific characteristics of 258 biomedical text corpora. For instance, the input vocabulary of these models is expanded to include 259 biomedical terms, such as medical entities, disease names, and gene/protein mentions, enabling 260 better representation of biomedical concepts. This expanded vocabulary ensures that the models 261 capture the nuances and domain-specific information present in biomedical texts. Additionally, 262 biomedical models often leverage domain-specific external resources, such as biomedical ontologies 263 or databases. These resources help enrich the models' contextual understanding, enabling them to 264 capture the intricacies of relationships between biomedical entities and domain-specific knowledge. 265 BioBERT [Lee et al., 2020] was the first pre-trained transformer model that incorporated 266 large-scale biomedical corpora for its pre-training, being initialized from BERT, as shown in 267 Figure 2.5. This model uses WordPiece tokenization for the input in its pre-training to mitigate 268 the OOV issue, since any new word can be represented with frequent subwords. Then, for 269 its fine-tuning, it uses the base architecture of BERT requiring minor modifications for the 270 different downstream tasks. However, it outperforms BERT in three main tasks in the biomedical 271 domain, NER, RE, and QA. Where, for example, in the case of NER it directly learns WordPiece 272 embeddings in both, pre-training and fine-tuning. This suggests that pre-training BERT on 273 biomedical corpora indeed helps to better understand complex biomedical texts. After BioBERT 274 more than 40 different biomedical models have been proposed, becoming the first choice for 275 biomedical NLP tasks. Among the most used models for biomedical purposes are SciBERT 276 [Beltagy et al., 2019], PubMedBERT [Gu et al., 2021], and BioMedRoBERTa [Liu et al., 2019]. 277





SciBERT [Beltagy et al., 2019] is another language model based on BERT, pre-trained on a large multi-domain corpus of scientific texts. This model uses a new vocabulary from scientific

text using WordPiece tokenization for the input. The corpus is a random sample of 1.14 million 280 full scientific articles from Semantic Scholar¹² and PMC, where 18~% of them are in the computer 281 science domain and 82 % are in the biomedical domain. SciBERT uses the architecture and 282 configuration of BERT and starts its pre-training from scratch. For the fine-tuning, it follows 283 almost the same architecture, optimization, and hyperparameters used in BERT for five NLP 284 tasks, including NER, RE, and text classification. According to the task, minimal changes are 285 applied, e.g., for text classification and RE, a linear classification layer is added on the top 286 of BERT to classify the *[CLS]* token. While for NER, each token is classified using a linear 287 classification layer with softmax output. In comparison to BERT, SciBERT obtains higher or very 288 similar performance for the different NLP tasks in the general domain. While, in comparison to 289 BioBERT, SciBERT obtains a higher or slightly lower performance in NER and RE for different 290 biomedical corpus. 291

PubMedBERT [Gu et al., 2021] is a model pre-trained from scratch using a biomedical 292 vocabulary from PubMed. It is pre-trained on a corpus that collects 14 million PubMed abstracts 293 and it uses the same architecture of BERT. For fine-tuning, PubMedBERT uses hyperparameters 294 tuned for each specific task and selects a set of common hyperparameters for the different datasets 295 and the out-domain and in-domain language models. The performance of this model was evaluated 296 alongside six other BERT-based models, including the original, across six distinct downstream 297 tasks including NER, RE, QA, and document classification. Notably, this model demonstrated 298 superior performance across most tasks, with the most significant improvement observed when 299 compared to BERT-based models pre-trained exclusively on out-domain text. 300

BioMedRoBERTa [Gururangan et al., 2020] is a domain-adaptive pre-training approach 301 based on ROBERTA [Liu et al., 2019], which uses the same architecture as BERT but different 302 hyperparameters and training data size. Here, ROBERTA had a second phase of pre-training 303 on an unlabeled large corpus of biomedical text. This supplementary pre-training was also 304 extended to three other domains: computer science, news, and reviews. Within the biomedical 305 domain, the model's performance was evaluated on two classification tasks: RE and abstract 306 sentence roles. Additionally, an alternative strategy was explored for scenarios where resources 307 for domain-adaptive pre-training were not accessible, opting for a task-adapting pre-training 308 approach. They show the effectiveness of adapting the model to a task corpus using simple data 309 selection techniques. The main contribution of this model is to show that multi-phase adaptive 310 pre-training allows to gain in task performance significantly. 311

¹²www.semanticscholar.org

312 2.2.1 Biomedical event extraction using transformer models

Pre-trained language models based on transformers are often involved in the extraction of events 313 since they have been shown to improve the performance of other current systems. In the work of 314 Wang et al. [Wang et al., 2020c] is presented BEE, an approach to identify biomedical events 315 based on a QA system. They described the task as a set of questions that are iteratively answered 316 using SciBERT. These questions are represented by a template that defines different types of 317 questions and their sequence, following a recursive procedure. The two main question types have 318 as purpose of detecting event triggers and arguments. They compared their proposal with TEES 319 SVM [Björne and Salakoski, 2013] and TEES CNN [Björne and Salakoski, 2018], surpassing both 320 systems and obtaining an F1-score of 0.62 using the GENIA 2011 [Kim et al., 2011] corpus and 321 0.59 using the PC [Nédellec et al., 2013] corpus. One of the state-of-the-art systems for biomedical 322 event extraction is DeepEventMine [Trieu et al., 2020], an end-to-end method that consists of four 323 main modules; BERT model, trigger and entity detection and classification, relation extraction, 324 and event identification. For each of the modules, BERT is used as a base model, and a linear layer 325 is added. One of the main objectives of this system is improving the extraction of nested events, 326 where it has achieved the new SOTA performance on seven biomedical nested event extraction 327 tasks, including CG [Nédellec et al., 2013] with an F1-score of 61.74, GE13 [Kim et al., 2013] with 328 56.72, PC [Nédellec et al., 2013] with 57.72 and EPI [Ohta et al., 2011] with 65.57. Proposing an 329 alternative approach, Ramponi et al. [Ramponi et al., 2020] developed BEESL, a neural network 330 model based on a sequence labeling system for the extraction of events. The system converts 331 the event structures into a format of sequence labeling and uses BERT as language model. On 332 the other hand, Chen [Chen, 2021] proposed the Multi-Source Transfer Learning-based Trigger 333 Recognizer system, which is an extension of transfer learning using multiple source domains. All 334 the datasets from the different domains are used to jointly train the neural network, achieving a 335 higher recognition performance in the biomedical domain, and having a wide coverage of events. 336

To address the recurrent issue of low recall in biomedical event extraction systems due to 337 unrecognized events, Su et al. [Su et al., 2022] proposed a multi-task approach using transformer 338 models. Here, the lexical and syntactic information of the data encoded is shared by multiple 339 subtasks, including trigger detection and argument identification. In addition, they added an 340 auxiliary subtask to identify proteins that participate in the events, helping to decrease the 341 errors related to these specific events. The third subtask corresponds to event construction, 342 where they especially focused on complex nested events. This end-to-end method allowed to 343 balance the precision and recall of biomedical event extraction and outperformed the recall of 344 DeepEventMine [Trieu et al., 2020] on two biomedical datasets by 4.65 % and 5.0 %. MTTLADE 345 [El-allaly et al., 2021] is a multi-task learning method developed for the specific case of extracting 346 events of Adverse Drug Events (ADEs). This system converted the ADEs extraction task into 347

a dual-task sequence labeling that consists of extracting the ADEs source mention and the 348 ADEs attribute-relation. Both tasks are processed simultaneously using a multi-task transfer 349 learning approach based on the representations obtained from a pre-trained transformer model 350 and then fine-tuned for the specific task. For this, they evaluated five pre-trained transformer 351 models for comparison. In the last step, MTTLADE produces sequences for each task to extract 352 ADEs mentions and relations. They finally concluded that combining transfer and multi-task 353 learning is an effective method to extract intricate ADEs. Later, it was proposed BEEDS Wang 354 et al., 2022, a new approach to extract events based on their last system, BEE. This method 355 consists of a three-step pipeline following a document retriever, a document reader, and an entity 356 normalizer using transformer models. The events are extracted as triples that involve protein or 357 gene entities and stored in a knowledge base. To mitigate the problem of having reduced data, 358 they applied data augmentation using a distant supervision approach. Levitated Context Markers 359 (LCMs) [Vasilakes et al., 2023] is an adaptation of levitated markers, originally used for RE tasks. 360 LCMs focus on word sub-spans that are related to events using an attention mechanism and 361 also use the global input representations from transformer models simultaneously. The levitated 362 markers are related to a single disposition event to force the model to be focused on potentially 363 useful sub-spans. In addition, they showed that sparse attention allows to provide interpretable 364 predictions through the detection of relevant context cues. 365

Selecting a transformer model from the models available in the literature can be challenging. 366 as it is often unclear which one provides the best performance and the underlying rationale 367 for this choice. To tackle this, Portelli et al. [Portelli et al., 2021] compared BERT and five 368 of its variants for the identification of ADEs. They showed that span-based pre-training, from 369 spanBERT, provides an improvement in the recognition of ADEs, and that the pretraining of 370 the models in the specific domain is particularly useful in comparison to train the models from 371 scratch. Following this approach, Scaboro et al. [Scaboro et al., 2023] performed an evaluation of 372 19 transformer models for ADEs extraction on informal text based on posts and tweets. They 373 compared the performance of the models adding a CRF and a LSTM layers, and applied a feature 374 importance technique to correlate the performance of the models with the features that describe 375 them. In their analysis, they considered the model category, pre-training domain, training from 376 scratch, and model size. From their results, they conclude that Auto-Encoding models are the 377 best technique for ADEs extraction, and text-generation models do not perform well on long 378 texts or texts with multiple ADEs. Besides, when all the features in the models are the same, 379 larger models present the highest performance. For the pre-training, if the models use social 380 media text, the performance consistently increases, while using medical text is only effective on 381 more formal language. 382

As described in the works above, transformer models have achieved significant advancement in biomedical event extraction. Different transformer-based architectures, such as BERT, BioBERT,

PubMedBERT, and T5, have demonstrated the ability to tackle the complexities of event 385 extraction, showing remarkable capabilities in understanding and capturing intricate relationships 386 between biomedical entities, events, and their contextual information. BERT-based models have 387 demonstrated their ability to pre-train in large corpora of biomedical text, enabling them to 388 effectively handle small and unbalanced datasets during fine-tuning. In contrast to BERT-based 389 models, the T5-based generative models have shown lower performance in event extraction. 390 However, these models have shown significant performance in other complex tasks requiring 391 generation capabilities. Taking advantage of the potential of transformer models, it is possible 392 to seek improvement in biomedical event extraction models. This can lead to increased medical 393 knowledge discovery, drug development, and patient care. 394

³⁹⁵ 2.2.2 Challenges of transformer models in the biomedical domain

As mentioned before, the two primary approaches for developing pre-trained language models 396 based on transformers are mixed-domain and domain-specific pre-training. These approaches 397 involve extensive pre-training on large volumes of in-domain text using high-performance GPUs 398 or TPUs over an extended period. While these approaches have shown great success in developing 399 pre-trained language models, they come with high computational costs and long pre-training 400 duration [Poerner et al., 2020]. For instance, adapting general BERT to the biomedical domain 401 using eight GPUs in BioBERT took approximately ten days. Additionally, domain-specific pre-402 training is more resource-intensive as it requires learning model weights from scratch. Therefore, 403 there is a need for cost-effective domain adaptation methods to tailor general BERT models to the 404 biomedical domain. Two such low-cost domain adaptation methods are task adaptive pre-training 405 and extending the embedding layer. Task adaptive pre-training involves further pre-training 406 on task-related unlabeled instances. This method allows models to acquire both domain and 407 task-specific knowledge by pre-training on a relatively small task-related unlabeled corpus. While 408 extending the embedding layer, the general transformer models can be adapted to the biomedical 409 domain by refining the embedding layer through the addition of new in-domain vocabulary. 410 The new in-domain vocabulary can be generated, for example, either by using Word2Vec over 411 in-domain text and aligning it with the general word-piece vocabulary, or by generating it using 412 word-piece over in-domain text [Kalyan et al., 2022]. 413

Further, the size of the data that is used for pre-training affects how well the model learns to represent the language. It is generally not possible to have biomedical databases large enough for models to generalize and be useful across different tasks. A possible solution to these scenarios is to apply simultaneous pre-training, training the models with combined in-domain and general data [Wada et al., 2020]. Also, having access to large volumes of data for fine-tuning the models allows to learn enough knowledge to perform well in specific NLP tasks. However, in the biomedical

Chapter 2. Transformer language models for biomedical event extraction

domain, there are few and small manually annotated databases that can be used as target data. 420 Some of the proposed solutions to deal with the small size of the target data are intermediate fine-421 tuning or multi-task fine-tuning, being the second approach more widely used in the biomedical 422 domain. There is also the data augmentation option, which allows to create new samples from 423 existing ones. The new instances created are similar to the original data, being especially useful 424 when these are few. Two approaches that have been used in the biomedical domain for data 425 augmentation are back translation and the use of in-domain ontologies. Semi-supervised learning 426 also allows data augmentation from pseudo-labeled instances, since the model that is fine-tuned 427 with the original data is used to annotate the in-domain unlabeled data. This process can be 428 repeated multiple times until the model converges [Pruksachatkun et al., 2020]. 429

Another challenge that is observed in pre-trained models based on transformers is that their performance is limited when noisy data is used for testing. This occurs because models are generally trained on data with little or no noise, so they are not trained to deal with these cases. One solution to this problem is adversarial training, where the model is exposed to noisy data or "adversarial samples" that the model will learn to detect and thus improve its performance when tested on noisy data [Araujo et al., 2020].

The challenges mentioned above represent a problem that limits the performance of pre-trained transformer models, in addition to involving large resources that cause other external consequences. Research in this domain continues to develop, making significant progress in creating more reliable and versatile language models that can effectively address real-world scenarios while promoting fairness, robustness, and inclusiveness in NLP tasks.

Chapter 3

Knowledge graphs and biomedical information extraction

Contents

3.1	KG definition	48
3.2	KG embeddings	49
	3.2.1 Translational distance models	49
	3.2.2 Semantic matching models	52
	3.2.3 Neural network models	54
3.3	Model training and evaluation	57
3.4	Link prediction based on KG embeddings	59
3.5	Discovering biomedical knowledge using KG embeddings	60

¹ Overview

This chapter details the fundamental principles of KGs and their applications in the biomedical domain. We explain how KGs have emerged as a practical knowledge representation framework that leverages the interconnections in data to discover information. KGs represent complex information in a structured and semantically rich manner by capturing relationships between entities, concepts, and edges. We also describe the implications of using KGs for biomedical knowledge discovery. By synthesizing information from multiple sources, these knowledge representations facilitate hypothesis generation, drug discovery, disease diagnosis, and biomolecular interactions.

⁹ 3.1 KG definition

KGs are semantic networks that contain the different correlations between different types of
entities. They enable reasoning and explanation of data. A KG is a knowledge base presented in
a graphical structure format, composed of multiple types of relations between entities.

Formally, a knowledge graph G is defined as a couple $G = (\mathcal{E}, \mathcal{R})$, where $\mathcal{E} = \{e_1, e_2, ..., e_n\}$ 13 (with $n = |\mathcal{E}|$) is a set of *nodes* (entities) and where \mathcal{R} is a set of binary relation over \mathcal{E} (ie. 14 $\forall r \in \mathcal{R}, r \subseteq \mathcal{E} \times \mathcal{E}$), said to be the relation set of G. The adjacency matrix $A \in \mathbb{R}^{n \times n}$ of G is the 15 $n \times n$ matrix such that for all $(i, j) \in \{1, \ldots, n\}^2$, A[i, j] is the number of relations of \mathcal{R} that 16 contain (e_i, e_j) (ie. $A[i, j] = |\{r \in \mathcal{R} \mid (e_i, e_j) \in r\}|$). For all $i \in \{1, \ldots, n\}$, the degree of an entity 17 $e_i \in \mathcal{E}$ is defined as $\sum_{j=1}^n A[i,j]$, and the *degree matrix* $D \in \mathbb{R}^{n \times n}$ of G is the diagonal matrix 18 with for all $i \in \{1, \ldots, n\}$, $D[i, i] = \sum_{j=1}^{n} A[i, j]$ is the degree of e_i [Wang et al., 2021]. The set 19 of edges or facts of G is defined as the set \mathcal{F} of triples $(h, r, t) \in \mathcal{E} \times \mathcal{R} \times \mathcal{E}$ such that $(h, t) \in r$. 20 Given an edge (h, r, t) of G, h is said to be the head entity of the edge (h, r, t), and t is said to be 21 the *tail entity* of (h, r, t). 22

KGs are composed of edges (also called facts) defined as triples (h, r, t), where h represents the head entity, t represents the tail entity, and r represents the relation between them. To use the knowledge integrated into the KG, these edges are modeled using KG embeddings, mapping the content of entities and relations to low-dimensional vectors. Then, the vectors can be used for different tasks, including KG completion, link prediction, and entity classification.

KG models usually consider entities h and t as their embeddings vectors \mathbf{h} and \mathbf{t} , whereas the relations r will often be seen as the affine operator $x \mapsto x + \mathbf{r}$, which are used to calculate the relation between the nodes. For instance, it is common to expect from a relevant embedding of G that for all $(h, r, t) \in \mathcal{E} \times \mathcal{R} \times \mathcal{E}$, $\mathbf{h} + \mathbf{r}$ is "close" to \mathbf{t} regarding a norm in the vector space F(which we will denote by $\mathbf{h} + \mathbf{r} \approx \mathbf{t}$) if and only if (h, r, t) is an edge in G.

Therefore, to calculate the relation between the nodes, the KG model first replaces each triple with all the possible relations in the KG to obtain negative samples and embeds the knowledge of the triples. Most of the current techniques calculate the embeddings based only on the observed edges. Then, a scoring function is used to measure the reliability of the triples based on the mbeddings, where a higher score means that the triple is more likely to be true. A loss function is used to optimize the reliability of all triples in the KG.

The evaluation of the model is usually done by recording the ranks of the correct predictions in an ordered list to see whether the correct predictions are ranked before the incorrect ones [Wang et al., 2021].

42 3.2 KG embeddings

43 KG embeddings allow mapping the content of entities and their relations contained in a KG to a

 $_{44}$ low-dimensional vector space. Most techniques calculate KG embeddings using the KG edges to

⁴⁵ obtain the vectors, enforcing embeddings to be compatible with these edges. Figure 3.1 presents

the process followed to map a KG into KG embeddings.

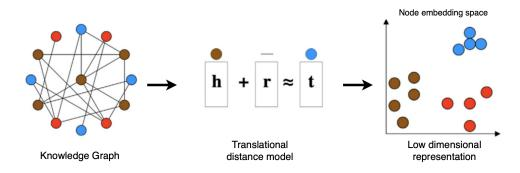


Figure 3.1: General pipeline to represent the calculation of KG embeddings (Figure taken from [Nicholson and Greene, 2020]).

A general KG embedding technique consists of three main steps: (1) representing entities and 47 relations, (2) defining a scoring function, and (3) learning nodes and relations representations. 48 The first step defines the continuous vector space. Entities are usually represented as deterministic 49 points in the vector space that can further consider other information, such as uncertainties 50 modeled using multivariate Gaussian distributions [Wang et al., 2017b]. Relations are generally 51 considered operations in the vector space that can be represented as vectors, matrices, tensors, 52 and multivariate Gaussian distributions. For the second step, a scoring function $f_r(\mathbf{h}, \mathbf{t})$ is defined 53 on the different triples (h, r, t) to measure their plausibility. The edges observed in the KG will 54 have a higher score than those not observed. Then, the third step consists of learning these entity 55 and relation representations, i.e., embeddings, by solving an optimization problem to maximize 56 the plausibility of the observed edges. 57

The techniques to calculate the KG embeddings are commonly categorized into three main groups, translational distance models (Section 3.2.1), semantic matching models (Section 3.2.2), and neural network models (Section 3.2.3).

61 3.2.1 Translational distance models

Translational distance models use scoring functions based on distance. Here, the plausibility of an edge refers to the distance between two entities measured through the translation of the relation. TransE [Bordes et al., 2013] is the most representative translational distance model. It represents the entities and relations as vectors in the same space. Given a triple $(h, r, t) \in \mathcal{E} \times \mathcal{R} \times \mathcal{E}$, the relation refers to the translation vector \mathbf{r} that connects \mathbf{h} and \mathbf{t} , i.e., $\mathbf{h} + \mathbf{r} \approx \mathbf{t}$, if and only if (*h*, *r*, *t*) is a fact.

Figure 3.2 (a) shows a simple illustration of TransE. The intuition behind this model is to learn distributed word representations to capture linguistic regularities such as *virus - antiviral* \approx *bacteria - antibiotic*. Multi-relational data holds this type of analogy through a certain relation, e.g., treatment. Therefore, it is possible to get *virus + treatment* \approx *antiviral* and *bacteria + treatment* \approx *antibiotic*. The scoring function of TransE is defined in Equation (3.1), which calculates the opposite of the distance between $\mathbf{h} + \mathbf{r}$ and \mathbf{t} . A high score will be obtained if (h, r, t) is an edge.

$$f_r(\mathbf{h}, \mathbf{t}) = -\|\mathbf{h} + \mathbf{r} - \mathbf{t}\| \tag{3.1}$$

Here, $\|\cdot\|$ can refer either to the L_1 norm $\|\cdot\|_1$ defined for all $\mathbf{x} \in \mathbb{R}^d$ by $\|\mathbf{x}\|_1 = \sum_{i=1}^d |[\mathbf{x}]_i|$, or to the L_2 norm $\|\cdot\|_2$ defined for all $\mathbf{x} \in \mathbb{R}^d$ by $\|\mathbf{x}\|_2 = \sqrt{\sum_{i=1}^d |[\mathbf{x}]_i|^2}$. However, even if TransE is efficient and straightforward (in terms of the number of parameters),

⁷⁷ However, even if TransE is efficient and straightforward (in terms of the number of parameters), ⁷⁸ it can only handle one-to-one relations. For example, in the case of one-to-*n*-ary relations, TransE ⁷⁹ enforces $\mathbf{h} + \mathbf{r} \approx \mathbf{t}_i$ for all $i \in \{1, \ldots, p\}$, and then $\mathbf{t}_1 \approx \cdots \approx \mathbf{t}_p$. Therefore, the model might ⁸⁰ learn very similar vector representations for different nodes, even if they are semantically different ⁸¹ from each other. One strategy to overcome this problem is to calculate a different representation ⁸² of the same entity according to the relation to which it is involved.

TransH [Wang et al., 2014] follows the principle of incorporating relation-specific hyperplanes to generate entity embeddings. This model calculates entities as vectors and each relation as a vector \mathbf{r} on a hyperplane with a normal vector \mathbf{w}_r . Figure 3.2 (b) illustrates these vectors. Therefore, given a triple (h, r, t), the representations of h and t are projected in a hyperplane, resulting in Equation (3.2).

$$\mathbf{h}_{\perp} = \mathbf{h} - (\mathbf{w}_r^{\top} \mathbf{h}) \cdot \mathbf{w}_r, \qquad \mathbf{t}_{\perp} = \mathbf{t} - (\mathbf{w}_r^{\top} \mathbf{h}) \cdot \mathbf{w}_r$$
(3.2)

These projections are then connected by \mathbf{r} on the hyperplane if (h, r, t) is an edge, i.e., $\mathbf{h}_{\perp} + \mathbf{r} \approx \mathbf{t}_{\perp}$. The scoring function of TransH is defined in Equation (3.3).

$$f_r(\mathbf{h}, \mathbf{t}) = -\|\mathbf{h}_\perp + \mathbf{r} - \mathbf{t}_\perp\|_2^2$$
(3.3)

The TransR [Lin et al., 2015] model follows a similar principle to TransH but uses relationspecific spaces instead of hyperplanes. This model represents entities as vectors in an entity space, \mathbb{R}^d , while each relation is associated with a specific relation space, \mathbb{R}^k , and modeled as a translational vector. Therefore, given a triple (h, r, t), TransR projects the entity representations **h** and **t** into the space of the specific relation, as shown in Equation (3.4) and illustrated in

Relation Space of r

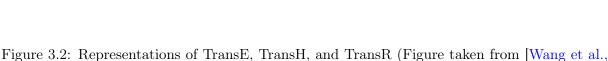
(c) TransR.

Figure 3.2 (c). Here, $\mathbf{M}_r \in \mathbb{R}^{k \times d}$ represents the projection matrix from the entity space to the relation space of r. The score function is calculated with Equation (3.5).

$$\mathbf{h}_{\perp} = \mathbf{M}_r \mathbf{h}, \qquad \mathbf{t}_{\perp} = \mathbf{M}_r \mathbf{t} \tag{3.4}$$

$$f_r(\mathbf{h}, \mathbf{t}) = -\|\mathbf{h}_{\perp} + \mathbf{r} - \mathbf{t}_{\perp}\|_2^2$$
(3.5)

Entity Space



2017b]).

Entity and Relation Space

(a) TransE.

h.

Entity and Relation Space

(b) TransH.

Since TransR introduces a projection matrix for each relation, its simplicity and efficiency are reduced. To tackle this, TransD [Ji et al., 2015] simplifies TransR by decomposing the projection matrix into a product of vectors. This model introduces additional mapping vectors, $(\mathbf{w}_h, \mathbf{w}_t) \in (\mathbb{R}^d)^2$ and $\mathbf{w}_r \in \mathbb{R}^k$ for each triple (h, r, t), together with entity-relation representations $(\mathbf{h}, \mathbf{t}) \in (\mathbb{R}^d)^2$ and $\mathbf{r} \in \mathbb{R}^k$. The projection matrices \mathbf{M}_r^1 and \mathbf{M}_r^2 are calculated with Equation (3.6).

$$\mathbf{M}_{r}^{1} = \mathbf{w}_{r}\mathbf{w}_{h}^{\top} + I, \qquad \mathbf{M}_{r}^{2} = \mathbf{w}_{r}\mathbf{w}_{t}^{\top} + I$$
(3.6)

Then, the projections of these projection matrices are calculated with Equation (3.7), and the score function is calculated in the same way as in TransR.

$$\mathbf{h}_{\perp} = \mathbf{M}_r^1 \mathbf{h}, \qquad \mathbf{t}_{\perp} = \mathbf{M}_r^2 \mathbf{t} \tag{3.7}$$

TransM [Fan et al., 2014] is another translational model associating a weight θ_r specific to r to each triple (h, r, t). The score function is calculated with Equation (3.8). Therefore, by assigning lower weights to one-to-*n*-ary, *n*-ary-to-one, and *n*-ary-to-*n*-ary relations, the model allows t to be further away from h + r.

$$f_r(\mathbf{h}, \mathbf{t}) = -\theta_r \|\mathbf{h} + \mathbf{r} - \mathbf{t}\|$$
(3.8)

Again, $\|\cdot\|$ can either denote the L_1 norm $\|\cdot\|_1$ or the L_2 norm $\|\cdot\|_2$.

51

TransF [Feng et al., 2016] follows the same principle of TransM but only requires \mathbf{t} to lie in the same direction as $\mathbf{h} + \mathbf{r}$ and \mathbf{h} in the same direction as $\mathbf{t} - \mathbf{r}$. Therefore, \mathbf{t} is matched with $\mathbf{h} + \mathbf{r}$ and \mathbf{h} with $\mathbf{t} - \mathbf{r}$ in the scoring function, as shown in Equation (3.9).

$$f_r(\mathbf{h}, \mathbf{t}) = (\mathbf{h} + \mathbf{r})^\top \mathbf{t} + (\mathbf{t} - \mathbf{r})^\top \mathbf{h}$$
(3.9)

TransA [Xiao et al., 2015] introduces the concept of relaxed translation. This approach 112 relaxes the overly rigid constraint of $\mathbf{h} + \mathbf{r} \approx \mathbf{t}$. These models offer a straightforward and 113 intuitive approach to representing relations in KGs. They provide geometric interpretations of 114 these relations, facilitating the understanding of the underlying data. Moreover, these models 115 demonstrate efficiency in training, requiring fewer computational resources than more complex 116 models. Their scalability is a notable advantage, enabling them to handle large knowledge graphs 117 effectively. However, they are limited in representing complex or non-linear relations and may 118 present problems with n-ary-to-n-ary relations. Additionally, they may not capture contextual or 119 semantic information as effectively as more advanced models, limiting their applicability in tasks 120 requiring a deeper understanding of the data. 121

122 3.2.2 Semantic matching models

Models based on semantic information can outperform translational distance models by capturing 123 semantics. This type of model usually uses similarity-based functions for the calculation of the 124 scoring functions. There are two main types: traditional semantic matching models and models 125 that introduce additional information for more knowledge. Traditional semantic matching models, 126 such as DistMult [Yang et al., 2014], match the latent semantics of the entities and the relations 127 to measure the plausibility of a triple. They only focus on the information of the triple itself and 128 do not consider any additional information. Models that introduce additional information, such 129 as SimplE [Sorber et al., 2013], mine deeper information in graphs. The additional information 130 may include path information, order information, and, entity types. 131

RESCAL [Nickel et al., 2011] is a semantic matching model that associates entities with vectors to capture latent semantics. Relations are represented as a matrix that models pairwise interactions between the latent factors. The scoring function is defined by the bilinear function shown in Equation (3.10), where $\mathbf{h}, \mathbf{t} \in \mathbb{R}^d$ refers to the vector representations of entities and $\mathbf{M}_r \in \mathbb{R}^{d \times d}$ refers to the matrix associated with the relation. In this way, the score captures the pairwise interactions between all the components \mathbf{h} and \mathbf{t} , as shown in Figure 3.3 (a).

$$f_r(\mathbf{h}, \mathbf{t}) = \mathbf{h}^\top \mathbf{M}_r \mathbf{t} = \sum_{i=0}^{d-1} \sum_{j=0}^{d-1} [\mathbf{M}_r]_{i,j} \cdot [\mathbf{h}]_i \cdot [\mathbf{t}]_j$$
(3.10)

¹³⁸ DistMult [Yang et al., 2014] follows the same principle of RESCAL but simplifies the scoring

function by restricting \mathbf{M}_r to diagonal matrices. Each relation is represented by a vector embedding $\mathbf{r} \in \mathbb{R}^d$ and $\mathbf{M}_r = diag(\mathbf{r})$. The scoring function, defined with Equation (3.11), captures pairwise interactions between the elements of \mathbf{h} and \mathbf{t} in the same dimension, as shown in Figure 3.3 (b), reducing the number of parameters per relation. However, since $\mathbf{h}^{\top} diag(\mathbf{r})\mathbf{t} =$ $\mathbf{t}^{\top} diag(\mathbf{r})\mathbf{h}$ for any entities h and t, this model can only deal with symmetric relations, which is a limitation for general KGs since most of them are not symmetric.

$$f_r(\mathbf{h}, \mathbf{t}) = \mathbf{h}^\top diag(\mathbf{r})\mathbf{t} = \sum_{i=0}^{d-1} [\mathbf{r}]_i \cdot [\mathbf{h}]_i \cdot [\mathbf{t}]_i$$
(3.11)

Alternatively, HolE [Nickel et al., 2016], which stands for Holographic Embeddings, represents a combination of the representational capacity of RESCAL and the efficiency and simplicity of DistMult, representing entities and relations as vectors in \mathbb{R}^d . Given a triple (h, r, t), the representations of entities are calculated as $\mathbf{h} \star \mathbf{t} \in \mathbb{R}^d$, using the circular correlation operation, \star , of Equation (3.12).

$$[\mathbf{h} \star \mathbf{t}]_i = \sum_{k=0}^{d-1} [\mathbf{h}]_k \cdot [\mathbf{t}]_{(k+i) \mod d}$$
(3.12)

Then, the scoring function is calculated using the compositional vector matched with the relation representation, as shown in Equation (3.13). Circulation correlation represents a compression of pairwise interactions, as observed in Figure 3.3 (c), which makes HolE require fewer parameters than RESCAL but be more efficient. In addition, since circular correlation is not commutative, i.e., $\mathbf{h} \star \mathbf{t} \neq \mathbf{t} \star \mathbf{h}$, this model can deal with asymmetric relations.

$$f_r(\mathbf{h}, \mathbf{t}) = \mathbf{r}^{\top}(\mathbf{h} \star \mathbf{t}) = \sum_{i=0}^{d-1} [\mathbf{r}]_i \sum_{k=0}^{d-1} [\mathbf{h}]_k \cdot [\mathbf{t}]_{(k+i) \mod d}$$
(3.13)

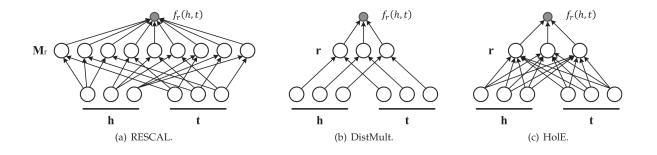


Figure 3.3: Representations of RESCAL, DistMult, and HolE (Figure taken from [Wang et al., 2017b]).

¹⁵⁵ ComplEx [Trouillon et al., 2016], which stands for Complex Embeddings, is an extension ¹⁵⁶ of DistMult that introduces embeddings with complex values to improve the performance of ¹⁵⁷ asymmetric relations. Here, entity and relation embeddings lie in a complex space \mathbb{C}^d . The ¹⁵⁸ scoring function of a triple (h, r, t) is defined with Equation (3.14), where $\overline{\mathbf{t}}$ is the conjugate of \mathbf{t} ¹⁵⁹ and Re(\cdot) refers the real part of the complex value. Since the scoring function is not symmetric, ¹⁶⁰ edges of asymmetric relations may receive different scores according to the order of the entities ¹⁶¹ involved.

$$f_r(\mathbf{h}, \mathbf{t}) = \operatorname{Re}(\mathbf{h}^\top \operatorname{diag}(\mathbf{r})\overline{\mathbf{t}}) = \operatorname{Re}\left(\sum_{i=0}^{d-1} [\mathbf{r}]_i \cdot [\mathbf{h}]_i \cdot [\overline{\mathbf{t}}]_i\right)$$
(3.14)

ANALOGY [Liu et al., 2017] extends RESCAL to model analogical properties of entities and relations, e.g., virus is to antiviral as bacteria is to antobiotic. Following the RESCAL principle, its bilinear scoring function is calculated with Equation (3.15), where $\mathbf{h}, \mathbf{t} \in \mathbb{R}^d$ represents a linear map associated with the relation.

$$f_r(\mathbf{h}, \mathbf{t}) = \mathbf{h}^\top \mathbf{M}_r \mathbf{t} \tag{3.15}$$

The analogical structures are modeled based on two requirements, the relations of the linear maps need to be normal and mutually commutative, as shown below.

normality :
$$\mathbf{M}_r \mathbf{M}_r^{\top} = \mathbf{M}_r^{\top} \mathbf{M}_r$$
, for all relation r
commutativity : $\mathbf{M}_r \mathbf{M}_{r'} = \mathbf{M}_{r'} \mathbf{M}_r$, for all relations r and r'

SimplE [Sorber et al., 2013] is a model based on canonical polyadic decomposition, a tensor factorization approach. It learns independent embedding vectors for the entities h and t, even if they are tied. SimplE encodes the vector embeddings of both entities by parameter sharing, allowing them to integrate their dependencies into a relation vector \mathbf{v}_r and \mathbf{v}_{r-1} for the inverse relation. These embeddings are optimized by satisfying the scoring function of Equation (3.16), where for all $(\mathbf{x}, \mathbf{y}, \mathbf{z}) \in (\mathbb{R}^d)^3$, $\langle \mathbf{x}, \mathbf{y}, \mathbf{z} \rangle = \sum_{i=0}^{d-1} [\mathbf{x}]_i \cdot [\mathbf{y}]_i \cdot [\mathbf{z}]_i$.

$$f_r(\mathbf{h}, \mathbf{t}) = \frac{\langle \mathbf{h}, \mathbf{v}_r, \mathbf{t} \rangle + \langle \mathbf{t}, \mathbf{v}_{r-1}, \mathbf{h} \rangle}{2}$$
(3.16)

In summary, compared to translational distance models, semantic matching models have generally been shown to mine deeper semantic information, e.g., patch information, contextual information, and entity types, allowing to obtain more accurate KG representations.

177 3.2.3 Neural network models

Neural networks-based KG models proposed an approach with the abilities of self-study, high-speed optimization, and associative storage. These models make non-linear transformations of

high dimensional data by commonly using structures based on Word2vec [Mikolov et al., 2013b]. 180 These models aim to project words into a low-dimensional space that input downstream models, 181 such as FFNNs or RNNs. One of the main characteristics of these models is the propagation of 182 neighborhood information, obtaining better and more efficient entity and relation embeddings 183 [Wang et al., 2021]. However, their performance largely depends on the structure of nodes and 184 edges in the KG. Furthermore, for this approach, only the nodes are represented by vectors, which 185 means that KG embeddings no longer meet the definition of a KG [Nicholson and Greene, 2020]. 186 SME [Bordes et al., 2014], which stands for Semantic Matching Energy, is a model that 187 performs semantic matching using neural networks. This model first projects entities and relations 188 to their vector embeddings in the input layer. Then, the embedding \mathbf{h} of the head h and the 189 embedding **r** of the relation r of the triple (h, r, t) are combined to get $g_u(\mathbf{h}, \mathbf{r})$, as well as the 190 embedding t of the tail t, and r to get $g_v(\mathbf{t},\mathbf{r})$ in the hidden layer. The scoring function is 191 calculated by the dot product of matching g_u and g_v , as shown in Equation (3.17). 192

$$f_r(\mathbf{h}, \mathbf{t}) = g_u(\mathbf{h}, \mathbf{r})^\top \cdot g_v(\mathbf{t}, \mathbf{r})$$
(3.17)

193 SME has two versions: linear and bilinear. The linear version is defined by Equation (3.18),

$$g_u(\mathbf{h}, \mathbf{r}) = \mathbf{M}_u^1 \mathbf{h} + \mathbf{M}_u^2 \mathbf{r} + \mathbf{b}_u,$$

$$g_v(\mathbf{t}, \mathbf{r}) = \mathbf{M}_v^1 \mathbf{t} + \mathbf{M}_v^2 \mathbf{r} + \mathbf{b}_v$$
(3.18)

while the bilinear version is defined by Equation (3.19). Here, \circ designates the element-wise product, \mathbf{M}_{u}^{1} , \mathbf{M}_{u}^{2} , \mathbf{M}_{v}^{1} and $\mathbf{M}_{v}^{2} \in \mathbb{R}^{d \times d}$ represent weight matrices and \mathbf{b}_{u} , $\mathbf{b}_{v} \in \mathbb{R}^{d}$ represent bias vectors for the different relations. An illustration of SME is shown in Figure 3.4 (a).

$$g_u(\mathbf{h}, \mathbf{r}) = (\mathbf{M}_u^1 \mathbf{h}) \circ (\mathbf{M}_u^2 \mathbf{r}) + \mathbf{b}_u,$$

$$g_v(\mathbf{t}, \mathbf{r}) = (\mathbf{M}_v^1 \mathbf{t}) \circ (\mathbf{M}_v^2 \mathbf{r}) + \mathbf{b}_v$$
(3.19)

The model NTN [Socher et al., 2013], which stands for Neural Tensor Network, first projects the entities to the vector embeddings in the input layer. The two embeddings $\mathbf{h}, \mathbf{t} \in \mathbb{R}^d$ of the entities h and t are then combined by a tensor $\underline{\mathbf{M}}_r \in \mathbb{R}^{d \times k \times d}$ specific to the relation and mapped to a non-linear hidden layer. Then, the output layer gives the score through a linear calculation specific to the relation, as shown in Equation (3.20). Here, $\mathbf{M}_r^1, \mathbf{M}_r^2 \in \mathbb{R}^{k \times d}$ and $\mathbf{b}_r \in \mathbb{R}^k$ refer to weight matrices and bias vectors specific to the relation, while the bilinear tensor product $\mathbf{h}^\top \underline{\mathbf{M}}_r \mathbf{t}$ produces a vector for each entry. A simple illustration of NTN is shown in Figure 3.4 (b).

$$f_r(\mathbf{h}, \mathbf{t}) = \mathbf{r}^\top \tanh(\mathbf{h}^\top \underline{\mathbf{M}}_r \mathbf{t} + \mathbf{M}_r^1 \mathbf{h} + \mathbf{M}_r^2 \mathbf{t} + \mathbf{b}_r)$$
(3.20)

Recall that the vector $\mathbf{h}^{\top} \underline{\mathbf{M}}_r \mathbf{t}$ belongs to \mathbb{R}^k and is defined by Equation (3.21).

$$\forall l \in \{0, \dots, k-1\}, [\mathbf{h}^{\top} \underline{\mathbf{M}}_{r} \mathbf{t}]_{l} = \sum_{i=0}^{d-1} \sum_{j=0}^{d-1} [\mathbf{h}]_{i} [\underline{\mathbf{M}}_{r}]_{i,l,j} [\mathbf{t}]_{j}$$
(3.21)

In the case of MLP [Dong et al., 2014], which stands for Multi-Layer Perceptron, is a model that associates each entity and relation to a single vector. Given a triple (h, r, t), the vector embeddings \mathbf{h}, \mathbf{r} and \mathbf{t} are concatenated in the input layer and mapped to a non-linear layer, as shown in Figure 3.4 (c). The score is calculated in the output layer by the linear function of Equation (3.22), where $\mathbf{M}^1, \mathbf{M}^2, \mathbf{M}^3 \in \mathbb{R}^{d \times d}$ represent the first layer weights and $\mathbf{w} \in \mathbb{R}^d$ the second layer weights.

$$f_r(\mathbf{h}, \mathbf{t}) = \mathbf{w}^\top \tanh(\mathbf{M}^1 \mathbf{h} + \mathbf{M}^2 \mathbf{r} + \mathbf{M}^3 \mathbf{t})$$
(3.22)

In Equation (3.22), the vector $\tanh(\mathbf{M}^{1}\mathbf{h} + \mathbf{M}^{2}\mathbf{r} + \mathbf{M}^{3}\mathbf{t})$ is obtained by applying the function tanh : $x \mapsto \frac{e^{x} - e^{-x}}{e^{x} + e^{-x}}$ (hyperbolic tangent) to every coordinate of the vector $\mathbf{M}^{1}\mathbf{h} + \mathbf{M}^{2}\mathbf{r} + \mathbf{M}^{3}\mathbf{t}$.

NAM [Liu et al., 2016], which stands for Neural Association Model, follows a semantic matching approach with a deep architecture. NAM first concatenates the vector embeddings of the head and the relation in the input layer, $\mathbf{z}^{(0)} = [\mathbf{h}; \mathbf{r}] \in \mathbb{R}^{2d}$. Then, $\mathbf{z}^{(0)}$ is fed into a deep neural network that consists of L rectified linear hidden layers, as shown in Equation (3.23), where $\mathbf{M}^{(\ell)}$ and $\mathbf{b}^{(\ell)}$ represent the weight matrix and bias of the ℓ^{th} layer.

$$\mathbf{a}^{(\ell)} = \mathbf{M}^{(\ell)} \mathbf{z}^{(\ell-1)} + \mathbf{b}^{(\ell)}, \qquad \ell = 1, ..., L,$$

$$\mathbf{z}^{(\ell)} = \operatorname{ReLU}(\mathbf{a}^{(\ell)}), \qquad \ell = 1, ..., L$$
(3.23)

In Equation (3.23), ReLU designates the rectified linear unit: ReLU: $x \mapsto \frac{x+|x|}{2}$. Also, the vector ReLU($\mathbf{a}^{(\ell)}$) is obtained by applying the function ReLU to every coordinate of $\mathbf{a}^{(\ell)}$.

The score is calculated after the feed-forward process with Equation (3.24), by matching the output of the last hidden layer and the embedding of the tail entity. Figure 3.4 (d) illustrates this process.

$$f_r(\mathbf{h}, \mathbf{t}) = \mathbf{t}^\top \mathbf{z}^{(L)} \tag{3.24}$$

56

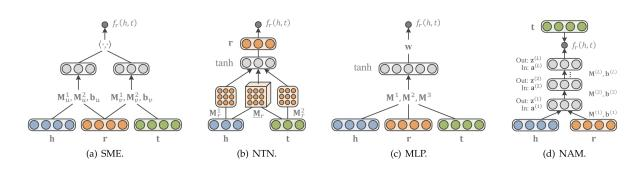


Figure 3.4: Representations of SME, NTN, MLP, and NAM (Figure taken from [Wang et al., 2017b]).

Other neural networks-based models are ConvE [Dettmers et al., 2018], which was the first 223 to use CNNs for KG completion, and ConvKB [Nguyen et al., 2017] which combines CNNs 224 and the translation principle of TransE. In summary, KG models based on neural networks 225 allow to learn complex relationships and patterns within KGs. They capture intricate semantic 226 information and can adapt to various data types. However, they can be computationally intensive 227 and require substantial data for efficient training. Additionally, these models generally present 228 low interpretability, making it challenging to understand their decision-making process compared 229 to semantic matching models. 230

²³¹ 3.3 Model training and evaluation

The training procedure of KG models can be performed under two assumptions, closed world and open world. In closed-world assumptions, all the edges that are not contained in the KG are assumed to be false. In open-world assumption, the edges contained in the KG are true, and the edges not contained in the KG can be either false or missing.

In the case of open-world assumption, \mathbb{D}^+ stores the positive examples, while the negative examples are later generated using heuristics. Therefore, given the positive set \mathbb{D}^+ and negative set \mathbb{D}^- , the model learns an embedding Θ by minimizing a loss function, e.g., logistic function, calculated with Equation (3.25). Here, $\tau = (h, r, t)$ refers to a training example in $\mathbb{D}^+ \cup \mathbb{D}^-$, and $y_{hrt} = \pm 1$ refers to the label, positive or negative, of the example. One of the advantages of using logistic loss is that it can help to find representations of complex patterns such as transitive relations.

$$\Theta = \underset{\Theta'}{\operatorname{argmin}} \sum_{\tau \in \mathbb{D}^+ \cup \mathbb{D}^-} \log(1 + \exp(-y_{hrt} \cdot f_r(\mathbf{h}_{\Theta'}, \mathbf{t}'_{\Theta'})))$$
(3.25)

In Equation (3.25), the embeddings $\mathbf{h}_{\Theta'}$ and $\mathbf{t}_{\Theta'}$ of the entities h and t are computed with respect to the embedding Θ' .

The alternative pairwise ranking loss function allows to make higher the scores of positive edges than those of negatives. It is calculated with Equation (3.26), where $\tau^+ = (h, r, t)$ represents a positive example and $\tau^- = (h', r', t')$ a negative one, and γ represents the margin separating them. The pairwise ranking loss's main advantage is that it does not assume that negative samples are systematically false, but that they are less valid than the positive ones.

$$\Theta = \underset{\Theta'}{\operatorname{argmin}} \sum_{\tau^+ \in \mathbb{D}^+} \sum_{\tau^- \in \mathbb{D}^-} \max(0, \gamma - f_r(\mathbf{h}_{\Theta'}, \mathbf{t}_{\Theta'}) + f_{r'}(\mathbf{h}_{\Theta'}', \mathbf{t}_{\Theta'}'))$$
(3.26)

Again, in Equation (3.26), the embeddings $\mathbf{h}_{\Theta'}$ and $\mathbf{t}_{\Theta'}$ of the entities h and t are computed with respect to the embedding Θ' .

These optimization functions are implemented using stochastic gradient descent (SGD) using 252 mini-batches. Once the entity and relation embeddings are initialized, a small set of positive 253 edges is sampled from \mathbb{D}^+ at each iteration, and one or more negative edges are generated for 254 each positive edge. These positive and negative edges are the training samples in a mini-batch. 255 Then, a gradient step with constant or adaptive learning rates is applied to update the entity 256 and relation embeddings. These embeddings are usually initialized randomly from uniform or 257 Gaussian distributions. Other solutions to initialize the embeddings are using the results of 258 simpler models, e.g., TransE, or using the word vectors from the pre-trained embeddings of a 259 text corpus. 260

Further, the generation of negative edges can be done by replacing either the head h or the tail t of a given positive edge $\tau^+ = (h, r, t) \in \mathbb{D}^+$ with a random entity sampled uniformly from \mathcal{E} , as shown below,

$$\mathbb{D}^{-} = \{ (h', r, t) \mid h' \in \mathcal{E} \land h' \neq h \land (h, r, t) \in \mathbb{D}^{+} \}$$
$$\cup \{ (h, r, t') \mid t' \in \mathcal{E} \land t' \neq t \land (h, r, t) \in \mathbb{D}^{+} \}$$

and, sometimes, the relation can be also randomly corrupted to generate the negative edges, as shown below.

$$\mathbb{D}^{-} = \{ (h', r, t) \mid h' \in \mathcal{E} \land h' \neq h \land (h, r, t) \in \mathbb{D}^{+} \}$$
$$\cup \{ (h, r, t') \mid t' \in \mathcal{E} \land t' \neq t \land (h, r, t) \in \mathbb{D}^{+} \}$$
$$\cup \{ (h, r', t) \mid r' \in \mathcal{E} \land r' \neq r \land (h, r, t) \in \mathbb{D}^{+} \}$$

However, random negative sampling might introduce false negatives, a drawback that can be avoided by giving different replacement probabilities to the head and tail. For example, a higher head replacement probability for a one-to-*n*-ary relation, or a higher tail replacement probability
for a *n*-ary-to-one relation. Another strategy is to corrupt the position of *h* or *t* using only entities
that have appeared in that position for the same relation. Following the survey of Wang et al.
[Wang et al., 2017b], the number of negative edges generated per positive edge influences the
model performance, where having more negative samples usually allows having better results.
A good balance between accuracy and training time is around 50 negative samples per positive

²⁷⁵ 3.4 Link prediction based on KG embeddings

The main training tasks for KGs are link prediction, triple classification, entity classification, and entity resolution. These tasks represent a refinement of the KG input adapted to the specific application.

Link prediction is usually used for measuring the performance of KG models. The objective is to predict entities that have specific relations with others, based on the existing relations in the KG. This task is formally defined as entity prediction or entity ranking, and relation prediction. In entity prediction, we predict h or t, given (?, r, t) or (h, r, ?), respectively. While in relation prediction, we predict r, given (h, ?, t). For example, in (?, treatment, antiviral) the objective is to predict what the treatment fights against, while in (virus, ?, antiviral) the objective is to predict the relation between the infectious agent and the medication.

The first step in the task is to learn the entity and relation representations in the KG and 286 then, conduct link prediction as a ranking procedure. Taking the prediction of relations, (h,?,t), 287 as an example, the KG model replaces r in each triple with all the possible relations r' in 288 the KG as candidate triples to obtain negative samples. Then, a score is used to measure the 289 plausibility of each (h, r', t) to determine its validity. This is calculated by training the model 290 on the KG to get the embeddings and then, applying the scoring function. Ranking the scores 291 obtained in descending order will provide a ranked list of candidate answers. For instance, given 292 the prediction task (h,?,t), the model will generate an ordered list of relation candidates, e.g., 293 treatment, regulation, pathway, cause, using this ranking procedure. The prediction tasks 294 (?, r, t) and (h, r, ?) can be performed following a similar pipeline. 295

The evaluation of link prediction is usually based on a ranking of correct answers in the ordered list to assess whether the correct answers are ranked before the incorrect answers. Lower ranks indicate better performance. Among the evaluation metrics designed to measure ranks are mean rank (MR) to get the average of predicted ranks, mean reciprocal rank (MRR) to get the average reciprocal ranks, Hits@z to get the proportion of ranks no larger than z, and AUC-PR to get the area under the precision-recall curve.

³⁰² 3.5 Discovering biomedical knowledge using KG embeddings

KGs have been used for diverse biomedical applications, including identifying proteins' functions,
improving drug administration, and recommending more adapted and safer drugs for patients.
Some examples of KG used for biomedical applications are shown in Figure 3.5.

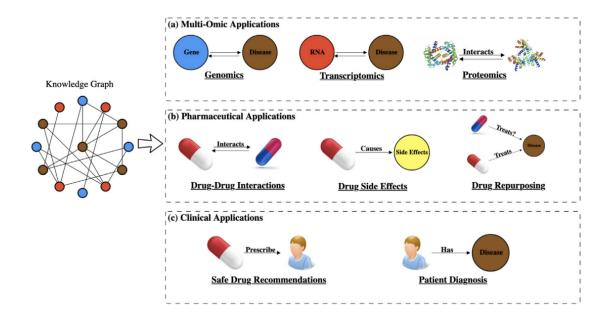


Figure 3.5: Overview of biomedical applications using KGs (Figure taken from [Nicholson and Greene, 2020]).

For instance, Dai et al. [Dai et al., 2015] proposed to apply KGs to identify new properties 306 of drugs. They developed a collaborative filtering system to infer novel associations between 307 drugs and diseases. They first constructed a KG using two bipartite networks, one containing 308 drug-gene interactions and the other disease-gene interactions. Both networks were integrated 309 assuming the drugs are associated with a disease that interacts with the same gene. The rows 310 of the KG adjacency matrix were represented by drugs and the columns by the diseases. The 311 matrix was decomposed based on SVD, and the resulting matrices were used to calculate the 312 similarity scores between drugs and diseases. Other biomedical applications of KGs are the study 313 of the genome, the expression of genes in the transcriptome, and the interaction of the products 314 of these transcripts. Here, KGs represent the connections between the genes and diseases, to 315 predict protein-protein interactions, gene-symptom prioritization, and RNA-disease associations. 316 In the work of Shen et al. [Shen et al., 2017] is proposed to use KGs together with collaborative 317 filtering to establish associations between miRNA and diseases. They constructed a KG using the 318 Human MicroRNA Disease database $(HMDD)^{13}$ and represented the adjacency matrix with the 319

¹³www.cuilab.cn/hmdd

miRNAs as the rows and the diseases as the columns. This matrix is then decomposed using SVD 320 and the new matrices are used to calculate the similarity scores between the miRNAs and the 321 diseases. The higher the score, the higher the likelihood that a miRNA is associated with a given 322 disease. The work of Yang et al. [Yang et al., 2018] proposed to use Node2vec to infer associations 323 between genes and disease symptoms. They first constructed a KG of gene-disease symptoms 324 combining two bipartite graphs, genes with diseases and diseases with disease symptoms. The 325 KG embeddings are obtained, and for each gene-symptom pair is calculated the similarity score. 326 High similarity scores refer to a high association likelihood. This work outperformed methods 327 that did not use KGs, but the validation was challenging since it required manual annotation 328 of the literature. Similarly, Zong et al. [Zong et al., 2019] used a model based on Node2vec to 329 predict drug-target associations. They constructed a heterogeneous network incorporating 12 330 repositories, including seven types of biomedical entities. Their proposed model integrates an 331 inference-based model and a classification model, that is later fine-tuned using a negative sample 332 selection algorithm. This method performed better than the last methods, obtaining 95.3 %333 AUC-PR. 334

Later, Wang et al. [Wang et al., 2020a] developed a knowledge discovery framework called 335 COVID-KG, that extracts multimedia knowledge elements, e.g., entities and their visual chemical 336 structures, relations, and events, from the scientific literature. Then, they used a KG constructed 337 based on this framework to solve the tasks of QA and report generation for drug repurposing 338 to show an example of the exploitation of the KG. Then, Huang et al. [Huang et al., 2020] 339 proposed the graph neural network Graph Edge-conditioned Attention Networks (GEANet), a 340 model that incorporates the representation of hierarchical graphs to infer complex events. They 341 first constructed a KG by integrating biomedical text and the semantic information from the 342 UMLS¹⁴ to incorporate domain knowledge into the pre-trained language model, SciBERT. By 343 evaluating GEANet on the BioNLP 2011 GENIA Event Extraction task, it achieved 1.41 %344 and 3.19 % F1-score improvement on all events and complex events, respectively, compared to 345 prior baseline models. The work of Sastre et al. [Sastre et al., 2020] proposed a DL model 346 based on Bi-LSTM to extract drug information and structure it in a KG embedding space. The 347 main objective of this system is to evaluate the consistency of drug labeling with ground truth 348 knowledge and the performance of drug interaction prediction. Their results demonstrate that 349 using the embedding space of a KG helps to evaluate drug label accuracy to improve biomedical 350 information extraction systems. 351

Lai et al. [Lai et al., 2021] presented a framework that incorporates external knowledge for NER and RE, called Knowledge-Enhanced Collective Inference (KECI). This system first constructs a span graph that represents the initial understanding of a text. Then, it links the entities of the text to form a KG containing background knowledge related to these entities.

 $^{^{14}}$ www.nlm.nih.gov/research/umls

For the predictions, KECI combines the span graph and the KG into another graph using an 356 attention mechanism and feeds it to a GCN. Their results improved the results of baseline models 357 in two benchmark datasets, BioRelEx¹⁵ and ADEs. In the case of Fei et al. [Fei et al., 2021], they 358 evaluated different extraction methods for biomedical information extraction tasks, e.g., NER, RE, 359 and EE. The evaluated methods included vanilla neural networks, general language models, and 360 pre-trained contextualized language models. Then, they proposed to integrate the biomedical KG, 361 BioKGLM¹⁶, into the pre-trained language model BioBERT to improve information extraction. 362 The model integrates the KG using different fusion strategies, and the experimental results show 363 that BioKGLM outperforms baseline extraction models. In the work of Chen et al., 364 2022b, they have addressed the high cost and low success rate of clinical trials by inferring 365 knowledge from existing clinical trials to design new ones. They constructed the Clinical Trials 366 Knowledge Graph (CTKG), which consists of nodes representing medical entities from clinical 367 trials (e.g., studies, drugs, and conditions) and edges representing relationships among these 368 entities (e.g., drugs used in studies). The study includes an embedding analysis demonstrating 369 the potential applications of CTKG in various areas, such as drug repurposing and similarity 370 search. Among the potential applications of CTKG we can mention developing more efficient and 371 cost-effective approaches to drug development and clinical trial design. 372

Further, different methods were discussed for scalable RE from biomedical literature and 373 their integration into KGs [Milošević and Thielemann, 2023]. The methods compared include 374 rule-based approaches and ML-based techniques such as Naive Bayes and Random Forests, as well 375 as transformer models, such as DistilBERT, PubMedBERT, T5, and SciFive. These models were 376 evaluated to test their resilience to unbalanced and relatively small datasets. The results revealed 377 that transformer models perform well on both small datasets (thanks to pre-training on large 378 datasets) and unbalanced datasets. The best-performing model was PubMedBERT, achieving 379 an F1-score of 0.92 when fine-tuned on balanced data. DistilBERT obtained an F1-score of 380 0.89, offering faster performance and requiring fewer computational resources. Finally, the paper 381 demonstrated that BERT-based models outperform T5-based generative models in this context. 382 As described in the works above, biomedical information extraction using KG embeddings 383 demonstrates the impact of KGs in the biomedical domain. Integrating diverse medical entities 384 and relationships into a unified KG enables efficient analysis and knowledge discovery. For 385 example, the understanding and treatment of complex diseases, and leads to more informed 386 decision-making in clinical trial design and medical research. 387

 $^{^{15}{\}rm github.com/YerevaNN/BioRelEx}$

 $^{^{16}}$ github.com/Baxelyne/BioKGLM

Chapter 4

Comparing pre-trained transformer models for event trigger detection

Contents

4.1	Fine	-tuning transformer models to detect event triggers	64
	4.1.1	Corpora	65
	4.1.2	Syntactic and lexical features added for detecting triggers	66
	4.1.3	Transformer language models used for comparison	66
	4.1.4	Evaluation metrics	67
4.2	\mathbf{Exp}	eriments settings	67
	4.2.1	Data pre-processing	67
	4.2.2	Implementation details	67
4.3	Resi	llts and perspectives	68
	4.3.1	Fine-tuning transformer models to detect biomedical event triggers	68
	4.3.2	Conclusion and perspectives	71

¹ Overview

This chapter describes the approach followed to detect biomedical triggers in diverse biomedical
domains based on the comparison of different transformer models. We fine-tuned BERT and four
of its variants (BioBERT, SciBERT, PubMedBERT, and BioMedRoBERTa) with a set of seven
biomedical corpora for event trigger detection. These corpora correspond to different biomedical
subdomains. In addition to these data, we included a syntactic and a lexical feature to fine-tune
the transformer models, to evaluate if this information improves the detection of triggers. This

s stage is developed based on the NER task to identify and classify the triggers in the text. The

9 details of the experiments performed are described below.

¹⁰ 4.1 Fine-tuning transformer models to detect event triggers

Biomedical event trigger detection refers to finding the triggers in the text that will allow to 11 construct an event. This information extraction task can be tackled as a multi-class classification 12 problem. Given a sentence $S = s_1, s_2, ..., s_n$ (*n* refers to the number of words in the sentence), 13 each word s_i is categorized into a class $l \in L$, where L refers to the predefined collection of trigger 14 classes, including the no-trigger class. Downstream tasks, such as event trigger detection, can be 15 performed by making minimal modifications to the transformer architecture, through a process of 16 fine-tuning. One of the main downstream tasks of biomedical text mining is NER, which aims to 17 recognize domain-specific nouns in a biomedical corpus. 18

Here, we adapted NER to detect event triggers, which implies not only identifying nouns, but 19 also verbs and in some cases adjectives. For this purpose, the biomedical text is first fed to the 20 embedding layer of the transformer models to obtain the contextual representation vectors of the 21 tokens. In addition, we integrated into these embeddings the lexical and syntactic information of 22 the text. These vectors are passed to a classification layer that is added on top of the transformer 23 model to classify the vectors into the event trigger classes. We used two different classification 24 layers separately for comparison, a linear layer and a Bi-LSTM layer. The final output is a 25 sequence of IOB (inside-outside-beginning) labels at the word level, which are the labels of the 26 detected triggers. Since the output from the transformer model produces a sequence of sub-word 27 tokens, labels are only obtained for the first sub-word of the words. Then, all non-first sub-words 28 that follow a first sub-word are given the same label. Figure 4.1 shows an illustration of the 29 description given above. 30

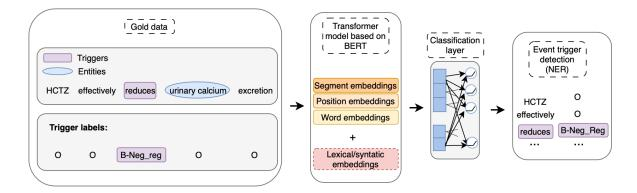


Figure 4.1: Overview of the workflow followed to detect event triggers.

31 4.1.1 Corpora

Table 5.1 presents the seven corpora used for the fine-tuning of the transformer models. All are in English and publicly available. These corpora were manually or semi-manually annotated by experts and released to be used for the development and improvement of event extraction models. For each corpus are mentioned the number of triggers and events contained, the number of trigger classes, the type of documents, and the size of the train, development and test sets (referring to the number of documents). A brief description of these corpora is included below.

- Cancer Genetics (CG) 2013 [Nédellec et al., 2013] contains events of physiological and pathological
 processes at various levels of biological organization.
- Epigenetics and Post-translational Modifications (EPI) 2011 [Ohta et al., 2011] contains the
 representations of proteins and DNA modification events and the catalysis of these reactions.
- GENIA 2011 (GE11) [Kim et al., 2011] and GENIA 2013 (GE13) [Kim et al., 2013] contain
 general biomolecular events, but the latter was updated with more recent papers.
- Infectious Diseases (ID) 2011 [Pyysalo et al., 2011] contains events of biomolecular mechanisms
 of infectious diseases, virulence, and resistance.
- Pathway Curation (PC) 2013 [Nédellec et al., 2013] contains events of target reactions relevant
 to the development of biomolecular pathway models.
- Multi-Level Event Extraction (MLEE) [Pyysalo et al., 2012] contains events of different levels of
 biological organization ranging from the subcellular to the organism level.
- 50 More information about the corpora is presented in Appendix A.1, together with the data statistics
- 51 in Appendix A.3.

Dataset	No. Triggers	Trig Classes	No. Events	Documents	Train/Dev/Test
CG	9,790	35	17,248	PubMed abstracts	300/100/200
EPI	2,035	14	$2,\!453$	PubMed abstracts	600/200/400
GE11	10,210	10	13,560	MEDLINE abstracts	1,000 (total)
GE13	4,676	12	6,016	PMC full-text	34 (total)
ID	2,155	10	2,779	PMC full-text	15/5/10
\mathbf{PC}	6,220	22	8,121	PubMed abstracts	260/90/175
MLEE	$5,\!554$	15	$6,\!677$	PubMed abstracts	131/44/87

Table 4.1: Statistics of the biomedical corpora.

⁵² 4.1.2 Syntactic and lexical features added for detecting triggers

In addition to the biomedical corpora, we extracted from the text the information on the stems 53 and POS tags to be fed to the transformer models. The stems provide lexical information that 54 corresponds to the words reduced to their word roots, without needing to be an existing word 55 in the dictionary (e.g., the stem of the words "repay" and "payment" is pay). This is obtained 56 through stemming, which usually consists of applying a set of rules to remove attached suffixes and 57 prefixes (affixes) from terms without considering the POS or the context of the word occurrence 58 [Jivani et al., 2011]. The POS tags represent syntactic information that provides the categorical 59 differences of the words according to their functions in meaning and grammar within the sentence. 60 POS tagging consists of automatically obtaining the POS tag of each word among the different 61 POS categories corresponding to their syntactical role [Petrov et al., 2011]. 62

The stems of the words were obtained using the 'Snowball Stemmer' module from NLTK-63 $3.4.5^{17}$, while the POS were obtained using spaCy- $3.0.0^{18}$ (following the Universal POS tags¹⁹), 64 using "en core web sm", a pipeline developed for biomedical data. The stems and POS tags 65 were integrated into the transformer model to calculate their embeddings. Then, these embeddings 66 were summed to the text embeddings (token, position, and segment) and fed to the classification 67 layer for fine-tuning. To be able to identify if adding the syntactic and lexical features improves 68 the detection of triggers, we fine-tune the models with and without those features to compare the 69 results. 70

71 4.1.3 Transformer language models used for comparison

For the detection of event triggers, we fine-tuned the transformer model, BERT [Devlin et al.,
2018], and four BERT variants pre-trained in the biomedical domain, BioBERT [Lee et al., 2020],
SciBERT [Beltagy et al., 2019], PubMedBERT [Kalyan et al., 2022], and BioMedRoBERTa
[Gururangan et al., 2020].

These models differ from each other by the corpora in which they were trained, the type of pretraining, and the size of the vocabulary, as shown in Table 4.2. SciBERT and PubMedBERT were pre-trained from scratch, meaning that they use a unique vocabulary on their pre-training corpus and include embeddings that are specific for in-domain words. BioBERT and BioMedRoBERTa were pre-trained initializating their embeddings from the BERT.

 $^{^{17}} www.nltk.org/ \ modules/nltk/stem/snowball.html$

¹⁸spacy.io/

 $^{^{19}}$ universaldependencies.org/u/pos/

Model	Version	Pretraining	Corpus	Text size	Vocab size
BERT	base uncased	from scratch	WikiPedia + BookCorpus	3.3B words	30,522
BioBERT	base v1.1	from BERT	PubMed	4.5B words	$28,\!996$
SciBERT	scivocab uncased	from scratch	PMC + Semantic scholar	3.2B words	31,116
PubMedBERT	base uncased	from scratch	PMC + PubMed	3.1B words	30,522
BioMedRoBERTa	base	from BERT	Semantic scholar	7.55B tokens	50,265

Table 4.2: Pretrained language models based on transformers used for comparison.

81 4.1.4 Evaluation metrics

We measured three metrics to evaluate the performance of the transformer models, precision (P), recall (R), and F1-score (F1). They were calculated with the equations in 4.1, where TP are the true positives, i.e., the positive samples correctly classified. Positive samples refer to the samples that correspond to the specific class that is being evaluated, while the rest of the samples are negative. FP are the false positives, i.e., the negative samples incorrectly classified and FN are the false negatives or the positive samples incorrectly classified.

$$P = \frac{TP}{TP + FP} \qquad \qquad R = \frac{TP}{TP + FN} \qquad \qquad F1 = \frac{2 * P * R}{P + R}$$
(4.1)

4.2 Experiments settings

⁸⁹ 4.2.1 Data pre-processing

For the development of the experiments, the training and development sets of all the corpora were merged into one single dataset. This dataset was split into sentences, obtaining a total of 24,819 sentences. Then, a random data partition was applied to use 80% of the data for training and 20% for testing, containing 19,855 and 4,964 sentences, respectively. Each sentence is further split into words by spaces and then, each word into sub-words or tokens following the setting of the BERT tokenization. The sentences split into tokens were then given as input to the transformer model.

All the classes from the trigger labels of each corpus were considered for the final trigger classification, presenting a final set of 58 trigger types (some of these types overlap among the different corpora). The list of trigger types is presented in Appendix A.2.

100 4.2.2 Implementation details

¹⁰¹ The experiments were developed using NVIDIA GeForce GTX 1080 Ti (11 GiB) GPU and ¹⁰² GeForce RTX 2080 Ti (11 GiB) GPU. The training time varies between models, ranging from 11 hours to 22 hours, with a total time of around 495 hours. All the implementations were done
with PyTorch, using the Transformers²⁰ library, and the models were taken from Hugging Face²¹.
Transformer models were trained using the original parameters from BERT, presenting a
dropout probability for the attention heads and hidden layers of 0.1, a hidden size of 768, an
initializer range of 0.02, a max position embeddings of 512, and an intermediate size of 3,072.
The number of attention heads and hidden layers was 12 for each. Adam was used as optimizer
and GELU as activation function.

The training parameters of the classification layers, both linear and Bi-LSTM, were set as follows; batch size of training and testing sets of 16, learning rate of 1e-05, and max gradient norm of 10 (since gradient clipping was included). The maximum length of the sentences was set to 256. All the models were trained during 100 epochs on the training set without applying early stopping, and evaluated by measuring the precision, recall, and F1-score.

¹¹⁵ 4.3 Results and perspectives

116 4.3.1 Fine-tuning transformer models to detect biomedical event triggers

The evaluation results of the fine-tuning of the models for event trigger detection are shown in Table 4.3. The highest values obtained in epochs 10, 30, and 100 are presented in bold, and the highest overall results are presented in bold and underlined.

First, we observe that SciBERT, which is pre-trained from scratch using biomedical and 120 general data, obtained the best overall values in precision, recall, and F1-score. It presented 121 higher values when Bi-LSTM is used as classifier, and especially when extra features are not 122 used. A similar performance is shown when the lexical feature is added but only for the first 10 123 epochs. However, when the training is done for more than 10 epochs, the performance between 124 SciBERT+POS (syntactic feature) and SciBERT+stem (lexical feature) is very similar. When 125 SciBERT is fine-tuned using a linear classifier, SciBERT+POS achieves the best results, having a 126 difference of around 10 % in comparison to when the lexical feature (SciBERT+stem) is added. 127 PubMedBERT, a model pre-trained from scratch using biomedical data, achieved the second 128 best performance, being below SciBERT by 4 % when the training is done for 30 epochs, using 129 Bi-LSTM as classifier and without adding the extra features. When PubMedBERT uses Bi-LSTM 130 as classifier, the results are very similar between not adding extra features and adding any of the 131 syntactic and lexical features. These results are also similar to when a linear classifier is used and 132 the extra features are added, noticing that the result is worse when no features are added. 133

In the case of BERT, which is trained from scratch using data from the general domain, it presents lower results than PubMedBERT by around 5 %. The best results of BERT are obtained

²⁰github.com/huggingface/transformers

²¹huggingface.co/

using a linear classifier and not adding extra features, while the results of BERT+POS and
BERT+stem are slightly lower and very similar to each other. The same behavior can be noticed
when Bi-LSTM is used as classifier. The three last transformer models, SciBERT, PubMedBERT,
and BERT, present some similarities in that they were trained from scratch, used very comparable
text sizes for their pre-training, and have similar vocabulary sizes.

The two models that presented the lowest performance are BioBERT and BioMedRoBERTa, both pre-trained from the BERT weights, using biomedical and, biomedical and general data, respectively. They present the largest text sizes of all the models. BioBERT used the smallest vocabulary for its pre-training, while BioMedRoBERTa used the largest in comparison with the rest of the models. In both models, it is observed that there is no important difference in performance when the extra features are added, although there is an improvement of around 7 % when using a Bi-LSTM classifier compared to a linear classifier.

In general, the results of all the models are comparable when not adding extra features and 148 adding the syntactic or lexical feature, if the fine-tuning is done for more than 10 epochs. This 149 suggests that adding the syntactic or lexical feature can help to improve performance when 150 the model learning is done over a reduced number of epochs, i.e., less than 10. Also, for most 151 cases, using a Bi-LSTM classifier achieves better results than using a linear classifier, as shown in 152 Figure 4.2. The biggest change in the F1-score of each model is shown during the first 30 epochs, 153 and then there is no improvement of more than 10~% between epoch 30 and epoch 100. This 154 suggests that the most important learning of the models takes place during the first 10 to 30 155 epochs, being less significant when the number of epochs is greater. 156

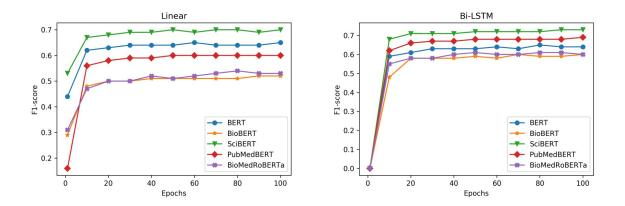


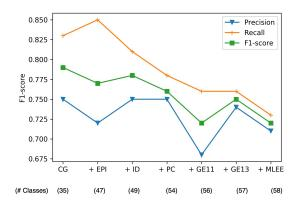
Figure 4.2: F1-score using a linear classifier and a Bi-LSTM classifier (without adding extra features).

Model	Classifier	1) epoc	hs	3() epoc	hs	10	0 epoc	chs	Time
Widder		Р	R	F1	Р	R	F1	Р	R	F1	(h)
BERT		0.57	0.67	0.62	0.60	0.68	0.64	0.62	0.68	0.65	13
BERT+POS	Linear	0.58	0.61	0.59	0.62	0.63	0.62	0.64	0.64	0.64	14
$\operatorname{BERT+stem}$		0.62	0.58	0.59	0.67	0.57	0.61	0.66	0.62	0.63	18
BERT		0.59	0.57	0.57	0.67	0.58	0.62	0.65	0.64	0.64	19
BERT+POS	Bi-LSTM	0.46	0.59	0.51	0.58	0.62	0.60	0.61	0.63	0.62	21
BERT+stem		0.57	0.59	0.57	0.63	0.61	0.62	0.67	0.60	0.63	15
BioBERT		0.49	0.49	0.48	0.52	0.50	0.50	0.56	0.49	0.51	19
BioBERT+POS	Linear	0.54	0.44	0.47	0.49	0.51	0.49	0.51	0.51	0.51	16
BioBERT+stem		0.48	0.50	0.47	0.52	0.46	0.49	0.53	0.48	0.50	18
BioBERT		0.60	0.39	0.45	0.60	0.56	0.58	0.64	0.56	0.59	14
BioBERT+POS	Bi-LSTM	0.57	0.39	0.44	0.59	0.55	0.57	0.61	0.55	0.58	15
$\operatorname{BioBERT+stem}$		0.54	0.50	0.50	0.61	0.52	0.56	0.59	0.57	0.58	20
SciBERT		0.59	0.64	0.61	0.61	0.65	0.63	0.70	0.70	0.70	11
${\it SciBERT}{+}{\it POS}$	Linear	0.67	0.72	0.69	0.69	0.71	0.70	0.72	<u>0.73</u>	<u>0.72</u>	16
SciBERT+stem		0.56	0.62	0.58	0.61	0.62	0.61	0.64	0.62	0.63	13
SciBERT		0.65	0.71	0.68	0.71	<u>0.73</u>	<u>0.72</u>	0.74	0.71	<u>0.72</u>	19
SciBERT+POS	Bi-LSTM	0.55	0.56	0.54	0.70	0.71	0.70	0.73	0.70	0.71	22
SciBERT+stem		0.67	0.68	0.67	0.72	0.68	0.70	<u>0.75</u>	0.68	0.71	16
PubMedBERT		0.49	0.61	0.54	0.58	0.66	0.61	0.58	0.62	0.60	14
${\rm PubMedBERT}{+}{\rm POS}$	Linear	0.63	0.68	0.65	0.64	0.68	0.66	0.68	0.67	0.67	16
${\rm PubMedBERT}{+}{\rm stem}$		0.62	0.66	0.64	0.66	0.67	0.66	0.70	0.67	0.68	18
PubMedBERT		0.57	0.65	0.61	0.66	0.69	0.67	0.67	0.69	0.68	19
${\rm PubMedBERT}{+}{\rm POS}$	Bi-LSTM	0.58	0.65	0.61	0.67	0.66	0.66	0.69	0.67	0.68	17
PubMedBERT+stem		0.59	0.66	0.61	0.66	0.69	0.67	0.70	0.66	0.68	18
BioMedRoBERTa		0.48	0.49	0.47	0.52	0.52	0.51	0.55	0.50	0.52	14
${\it BioMedRoBERTa}{+}{\it POS}$	Linear	0.52	0.56	0.53	0.55	0.51	0.52	0.55	0.53	0.54	13
${\it BioMedRoBERTa}{+}{\it stem}$		0.50	0.53	0.51	0.51	0.51	0.51	0.53	0.54	0.53	18
BioMedRoBERTa		0.58	0.50	0.53	0.60	0.57	0.58	0.69	0.53	0.59	19
$BioMedRoBERTa{+}POS$	Bi-LSTM	0.51	0.56	0.52	0.61	0.53	0.56	0.62	0.56	0.58	15
BioMedRoBERTa+stem		0.51	0.54	0.52	0.57	0.59	0.57	0.60	0.59	0.59	15

Table 4.3: Results of the models' fine-tuning for event detection. Results values and time are obtained from a single run.

In Figure 4.3 and Figure 4.4, we seek to identify the impact of each corpus on the model for the detection of event triggers. For this purpose, SciBERT-*Bi-LSTM* was fine-tuned over 30 epochs without adding extra features by cumulatively adding each corpus one by one and by using each corpus separately.

Figure 4.3 shows the impact of fine-tuning the model by cumulatively adding the corpora. 161 Below each corpus is shown the total number of trigger types after adding the corpus. The recall 162 is improved when CG and EPI are used together and then reduced as the rest of the corpora 163 are added. The precision is affected when EPI is added and also more importantly when GE11 164 is added. The behavior of the recall and the precision vary differently depending on the added 165 corpus, although when GE13 is added both values are comparable, and as might be expected 166 according to the observed on Figure 4.4 when MLEE is added the values are negatively affected. 167 This behavior may be because when adding a new corpus for fine-tuning the model, some trigger 168 types overlap between the corpora but new ones are also added. This may cause the new trigger 169 types to be less representative in comparison to the number of samples of the other trigger types, 170 affecting the balance of the data. In addition, the context of the different biomedical subdomains 171 of the corpora can play an important role as well, since BERT and its variants build embeddings 172 considering the semantics. 173



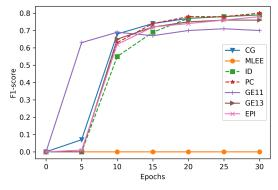


Figure 4.3: Fine-tuning SciBERT-*Bi-LSTM* by cumulatively adding the corpora.

Figure 4.4: Fine-tuning SciBERT-*Bi-LSTM* on the different corpus.

174 4.3.2 Conclusion and perspectives

This chapter presents the analysis of BERT and four of its variants for detecting biomedical events across diverse biomedical subdomains. Through a comparative evaluation of the pretrained transformer models and the integration of lexical and syntactic features, we conclude that fine-tuning SciBERT with a Bi-LSTM classifier stands out as the most effective strategy

Chapter 4. Comparing pre-trained transformer models for event trigger detection

for event detection in various biomedical subdomains, without the need for additional features. Additionally, we found that fine-tuning the models for 10 to 30 epochs captures most of the learning, with little improvement if the fine-tuning is done for more than 30 epochs, which may even lead to overfitting.

One of the limitations of this analysis is the data imbalance. Some trigger types overlap in the corpora, leading to augmented samples for these classes. As a result, there may be fewer samples for unique classes in each corpus. This could affect the models' performance in the detection of event triggers, as their behavior might differ across subdomains based on available samples. In addition, the use of external tools for obtaining the POS tags and stems may introduce errors. These errors might contribute to the higher performance observed without additional features.

Chapter 5

Integrating KGs into transformer models for argument identification

Contents

5.1	Inte	grating KG embeddings into transformer models to identify	
	argu	ments	74
	5.1.1	Corpora	75
	5.1.2	KG models	75
	5.1.3	Integration of the KG embeddings in the transformer model	76
	5.1.4	Evaluation metrics	76
5.2	\mathbf{Exp}	eriments settings	77
	5.2.1	Data pre-processing	77
	5.2.2	KG construction	78
	5.2.3	Implementation details	79
5.3	Resi	Ilts and perspectives	79
	5.3.1	KG embeddings calculation based on link prediction $\hdots \hdots \hdddt \hdots \hdots \hddots \hdots \hdots\hdots \hdots \hdots \hdots \hdot$	79
	5.3.2	Incorporating KG embeddings to transformer models	82
	5.3.3	Conclusion and perspectives	82

¹ Overview

In this chapter, we describe the approach to identify biomedical arguments. Firstly, we construct
a KG using semantic types and entity instances from the biomedical corpora. From this KG, we
compute the KG embeddings using a set of KG models for comparative analysis. These embeddings
are then integrated into the pre-trained transformed model, SciBERT. The transformer model

is then fine-tuned for argument identification, based on the RE task, where the objective is to
classify the roles between triggers and candidate arguments.

5.1 Integrating KG embeddings into transformer models to iden tify arguments

Biomedical argument identification refers to finding the arguments that belong to an event and the role they play in it. This task can be considered as multi-class classification problem. Given a sentence $S = s_1, s_2, ..., s_n$ (*n* refers to the number of words in the sentence), a pair of named entities in the sentence, s_i and s_j , are related by a relation r_k that is categorized into a class $k \in K$. Here, K refers to the predefined collection of relation classes, including the no-relation class.

Our contribution consists of first representing events as KGs, where triggers and arguments are considered as nodes, and links between them are considered as directed relations from the triggers to the arguments. These links represent the role that the argument is playing concerning the trigger. Each argument can be part of different events and assume different roles in each event. Also, events, which are complete information units, can act as arguments to other events.

From the KG constructed, we calculate its embeddings based on the link prediction task, 21 where the goal is to predict the links between the triggers and the arguments. For this, every 22 event in the corpora is decomposed into simple events, i.e., with a single argument. Then, the 23 simple events are represented as triples (h, r, t), which correspond to the edges in the KG. The 24 heads, h, in the triples, represent the triggers; the relations, r, represent the roles; and the tails, 25 t, represent the arguments. Then, the set of triples is fed to the KG model to calculate the KG 26 embeddings. The output of the model is a low-dimension vector for each element in the triple, i.e., 27 one vector for h, one for r, and one for t. Simultaneously, the word embeddings of the biomedical 28 corpora are calculated using SciBERT, since it was the model that presented the best performance 29 to detect biomedical event triggers in Chapter 4. The transformer model is fine-tuned for the RE 30 task, where the objective is that the model learns to classify the role between the trigger and the 31 argument. For this, the text embeddings and the KG embeddings that correspond to the trigger 32 and the argument are concatenated. These embeddings are then fed to the classification layer. 33 Figure 5.1 shows an illustration of the approach described. 34

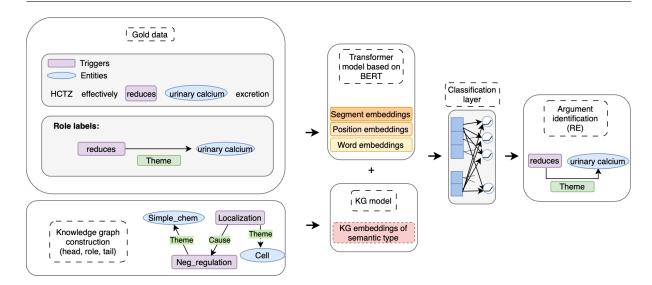


Figure 5.1: Overview of the workflow followed to identify arguments.

35 5.1.1 Corpora

The corpora used for the development of the experiments, presented in Table 5.1, are the same as those described in Chapter 4. These corpora are used for the construction of the KG, the calculation of the KG embeddings, and the fine-tuning of the transformer model for RE. In Appendix A are presented more statistics about the corpora.

Dataset	No. Triggers	Trig Classes	No. Events	Documents	$\mathrm{Train}/\mathrm{Dev}/\mathrm{Test}$
CG	9,790	35	17,248	PubMed abstracts	300/100/200
EPI	2,035	14	$2,\!453$	PubMed abstracts	600/200/400
GE11	$10,\!210$	10	$13,\!560$	MEDLINE abstracts	1,000 (total)
GE13	$4,\!676$	12	6,016	PMC full-text	34 (total)
ID	$2,\!155$	10	2,779	PMC full-text	15/5/10
\mathbf{PC}	$6,\!220$	22	8,121	PubMed abstracts	260/90/175
MLEE	$5,\!554$	15	$6,\!677$	PubMed abstracts	131/44/87

Table 5.1: Statistics of the biomedical corpora.

$_{40}$ 5.1.2 KG models

⁴¹ The KG embeddings are calculated based on the link prediction task using five different KG ⁴² models for comparison. Three models are based on translational distance: TransE [Bordes et al., 2013], TransH [Wang et al., 2014], and TransD [Ji et al., 2015], and two models are based
on semantic information: SimplE [Kazemi and Poole, 2018] and DistMult [Yang et al., 2014].
Table 5.2 presents a summary of the scoring functions of the KG models.

Model	Scoring function
TransE	$ \mathbf{h}+\mathbf{r}$ - $\mathbf{t} $
TransH	$ \mathbf{h}_{\perp} + \mathbf{d}_r$ - $\mathbf{t}_{\perp} $
TransD	$ \mathbf{h}_{\perp}+\mathbf{r}$ - $\mathbf{t}_{\perp} $
SimplE	$rac{1}{2}(\langle \ \mathbf{h}, \ \mathbf{v}_r, \mathbf{t} \ angle + \langle \ \mathbf{t}, \ \mathbf{v}_{r-1}, \ \mathbf{h} angle)$
DistMult	$(\langle \ {f h}, {f r}, {f t} angle)$

Table 5.2: Scoring functions of the knowledge graph models used.

⁴⁶ 5.1.3 Integration of the KG embeddings in the transformer model

After obtaining the KG embeddings, they are integrated into the contextual representation of the text obtained by SciBERT. This integration was done following the three different strategies described below. Where v_{tr} and v_{ar} represent the embeddings of the trigger and the argument from the transformer language model, respectively, and kg_{tr} , kg_{ar} , kg_r represent the KG embeddings of the trigger, argument, and role, respectively.

 $KG_{tr,ar} = [v_{tr}; kg_{tr}; v_{ar}; kg_{ar}]$ $KG_r = [v_{tr}; v_{ar}; kg_r]$ $KG_{tr,r,ar} = [v_{tr}; kg_{tr}; v_{ar}; kg_{ar}; kg_r]$

In $KG_{tr,ar}$, the text embeddings and the KG embeddings that represent the trigger and the argument are concatenated. In KG_r , the KG embeddings that represent the role are concatenated to the text embeddings of the trigger and the argument. Finally, in $KG_{tr,r,ar}$ the text embeddings that represent the trigger and the argument are concatenated to the KG embeddings that represent the trigger, the role, and the argument.

57 5.1.4 Evaluation metrics

The evaluation of the KG models is based on the standard setup used in the literature. Given a triple (h, r, t) in the test set, a set of corrupted triples is generated by either replacing the entity in h or in t, with any other entity in the total set. Then, the scores of the corrupted triples are calculated along with the score of the true triple. The model is evaluated by ranking all the triples according to their scores and by calculating the standard evaluation metrics Mean Reciprocal Rank (MRR) and Hits@z, where $z \in 1, 3, 10$ [Kristiadi et al., 2019, Islam et al., 2021]. MRR is a statistic measure for evaluating a process that produces a list of possible responses to a positive test triple, ordered by probability of correctness. It is calculated with Equation (5.1), where Q represents the sample of queries. A query refers to the operation made to retrieve specific knowledge, e.g., $\mathbf{h}, ?, \mathbf{t}$.

$$MRR = \frac{1}{|Q|} \sum_{i=1}^{|Q|} \frac{1}{rank_i}$$
(5.1)

Hits@z refers to the average number of times that the positive test triple is among the z highest ranked triples and it is calculated with Equation (5.2). As suggested by the literature for link prediction in KGs, the three Hits@z measured were $z \in \{1, 3, 10\}$.

$$Hits@z = \frac{1}{|Q|} \sum_{i=1}^{|Q|} hit_i, \qquad hit_i = \begin{cases} 1, & \text{if } \operatorname{rank}_i \le z\\ 0, & \text{otherwise} \end{cases}$$
(5.2)

⁷¹ Both metrics scores range [0,1], where the higher value demonstrates the better ranking of ⁷² positive test triples, which means a better prediction performance.

For the evaluation of the transformer model, the performance is based on the three evaluation metrics, precision, recall, and F1-score, described in Chapter 4.

75 5.2 Experiments settings

76 5.2.1 Data pre-processing

We used the same merging and split process described in Chapter 4 to obtain the train and test sets used for the development of these experiments. These datasets were obtained by initially merging the seven corpora into one single dataset and splitting it into sentences, obtaining a total of 24,819 sentences. The sentences were then split to have a set of 80 % to train and 20 % to test, containing 19,855 and 4,964 sentences, respectively. The original test datasets were not used for the experiments since the annotations are not publicly available.

We added a set of markers in the sentences to identify the location of the triggers and the arguments. Below is shown an example of a sentence with the markers added, where [H1] and [\H1] are the markers that allow to identify the trigger and [H2] and [\H2] allow to identify the argument.

87

HCTZ effectively [H1]reduces[\H1] [H2]urinary calcium[\H2] excretion

Chapter 5. Integrating KGs into transformer models for argument identification

The trigger, argument, and role types of all corpora were considered for the experiments, 88 presenting a set of 58 trigger types, 22 entity types, and 12 role types. The list of trigger, entity, 89 and role types is presented in Appendix A.2. Figure 5.2 shows the proportion of data per semantic 90 type. Triggers in Figure 5.2 (a) are mainly part of the semantic types *Positive regulation*. 91 Gene expression, Negative regulation, Regulation and Binding, while the remaining 35.4 % are 92 part of the other 44 trigger types. In Figure 5.2 (b), entities are mainly part of the semantic 93 types Protein and Gene or gene product, and the remaining 19.5 % are part of the other 19 94 entity types. Roles in Figure 5.2 (c) are mainly part of the semantic types Theme and Cause, 95 while the remaining 10 % are part of the other 10 role types. 96

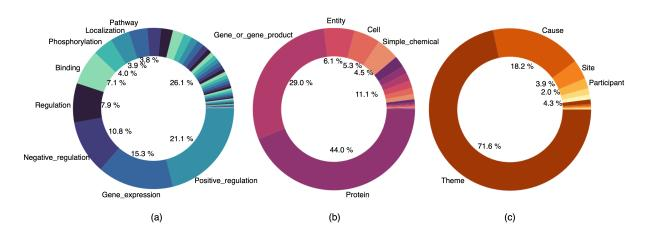


Figure 5.2: Statistics of the dataset, (a) trigger types, (b) entity types, and (c) relation types.

97 5.2.2 KG construction

For the KG construction, we first constructed a set of KGs from the events found at the document 98 level, where nodes represent the triggers and arguments, and edges represent the roles. The 99 direction of the edges was taken from the direction of the roles in the events. Nodes contain the 100 semantic type of the trigger or argument and the word instance, while edges contain the semantic 101 type of the role. From this step, we obtained 3,453 graphs. Then, the graphs were post-processed, 102 keeping only those that presented at least two nodes and one relation, reducing the total number 103 of graphs to 2,781. All KGs were finally merged into one single graph using the disjoint union 104 function from NetworkX²². This final KG contained 104,990 nodes and 60,030 edges or triples. 105 The edges of the KG were represented in two ways. In the first one, the heads and tails 106

¹⁰⁷ contained the entity or trigger semantic types (e.g. (*Binding*, Theme, *Simple_chemical*), from ¹⁰⁸ the event *Binding* in Figure 5.3). Meanwhile, in the second one, the heads and tails contained the

 $^{^{22}} networkx.org/documentation/stable/reference/algorithms/generated/networkx.algorithms.operators.all.disjoint union all.html$

entity or trigger word instances (e.g. (associations, Theme, O3), from the event in Figure 5.3).



Figure 5.3: Example of sentence annotated with biomedical events.

Table 5.3 presents the statistics of the different edges and the average samples per edge in the KG. We can observe that when edges contain the semantic types of the entities, the average number of samples per edge is higher than when the edges contain the word instances.

Table 5.3: Statistics of the triples obtained from the knowledge graph constructed.

	Types	Instances
# of different edges	591	$25,\!051$
Avg. of samples per edge	96.32	2.27

¹¹³ 5.2.3 Implementation details

Experiments were developed using NVIDIA GeForce GTX 1080 Ti (11 GiB) GPU and GeForce RTX 2080 Ti (11 GiB) GPU. The KG was constructed with NetworkX²³ and the models used to calculate the KG embeddings were implemented with PyTorch, using the base code from [Islam et al., 2021]. They were trained using Adam as optimizer and pair as loss function with a margin value of 4, a learning rate of 1e-04, and a weight decay value of 0.01. The training was conducted during 500, 1000, and 2000 epochs, setting 100, 200, 300, and 768 (to match with the hidden size of the transformer language model) as hidden size (embedding dimension).

The fine-tuning of SciBERT was done with PyTorch, using the Transformers package and the model was taken from Hugging Face²⁴. Only the last layer of the model was fine-tuned using the original parameters from BERT. The training was conducted during 10 epochs on the train set and evaluated on the test set, with a batch size of 16, a learning rate of 1e-05, and a max gradient norm of 10. The maximum length of the sentences was set to 256.

126 5.3 Results and perspectives

127 5.3.1 KG embeddings calculation based on link prediction

Table 5.5 presents the results obtained with the edges containing the semantic types, while Table 5.6 presents the results with the edges containing the word instances. The highest results

²³networkx.org

 $^{^{24}}$ huggingface.co/

130 are shown in bold.

Table 5.5 shows that for most of the models, the values of MRR and Hits@*z* increase as the number of training epochs increases. The performance improvement is more significant when the number of training epochs increases from 500 to 1000 than when it increases from 1000 to 2000, where the performance improvement is less important or it even decreases. Regarding the hidden size, having a higher hidden size value does not necessarily imply better performance than having a lower value. Besides, the difference in performance when the hidden size is modified is less important than when the number of epochs is modified.

When the models are trained for 500 epochs, TransE, TransH, and TransD present very similar 138 MRR and Hits@z values, showing an improvement when increasing the hidden size in all cases. 139 In SimplE, the values of MRR and Hits@1 are slightly higher than in the previous models, while 140 for Hits@3 and Hits@10 the opposite effect occurs, obtaining lower values. However, when the 141 hidden size is set to 768, the MRR and Hits@z values increase significantly, obtaining the highest 142 results in the table. In the case of training with 1000 epochs, TransH and TransD present very 143 similar values of MRR and Hits@1, which are the lowest of all the models, while TransE and 144 DistMult present a relatively better performance, especially when the hidden size is set to 200 145 and 300, respectively. 146

Simple presents the highest MRR and Hits@1 when the hidden size is set to 200 and 300, 147 obtaining a value of 0.96 and 0.95, respectively. Hence, the probability of correctly predicting the 148 role between a trigger and an argument reaches around 96 %, while the average number of times 149 a role is correctly predicted is approximately 95 %. On the other hand, it can be observed that 150 when the models are trained for 2000 epochs, TransE, TransH, and TransD improve their MRR 151 and Hits@1 between 0.1 and 0.2 points for all the hidden sizes, in comparison to the training 152 with 500 and 1000 epochs. In the case of SimplE and DistMult, these values are slightly reduced 153 when the hidden size is set to 200 and 300. 154

Table 5.6 shows that all the results obtained using word instances are worse than those obtained in Table 5.5, using semantic types. This can be partially explained by the number of samples per different edge in each case. The number of different edges using the word instances is much greater than the number of samples that each edge contains, which does not allow the model to have enough information per edge for generalization. Similarly to the results in Table 5.5, the values of MRR and Hits@z tend to improve when the number of epochs and hidden size increase; however, the performance improvement is less significant than in the previous results.

In general, a very similar performance is noticed in the TransE, TransH, and TransD models for all the different hidden sizes and number of epochs, showing a slight improvement of around 0.5 points in the MRR values obtained between 500 epochs and 1000 epochs. Concerning the Hits@z, there is no significant improvement in the values obtained between the different numbers of epochs. However, by increasing the hidden size there is an improvement of around 1.5 points on

average for the three models, especially between the hidden size of 200 and 300. DistMult presents 167 a slightly better performance than the previous models, following the same trend regarding the 168 increase of the epochs and the hidden size, and the values of MRR and Hits@z. However here the 169 improvement in the values obtained between 500 and 2000 epochs is more important, being of 170 around 0.12 points on average. SimplE again showed the highest results, getting the best MRR 171 and Hits@z results when trained for 2000 epochs with a hidden size of 768. In comparison to the 172 rest of the models, its MRR value is higher by around 0.2 points on average, while its Hits@1 is 173 higher than TransE, TransH, and TransD by around 0.45 points on average. From all the results 174 in both tables, SimplE showed the best performance, although the values obtained using word 175 instances are significantly low compared to the use of semantic types. 176

The advantage of the SimplE results might be because it calculates the embeddings of the inverse relations separately from the relations, which provides different embeddings for entities in the h of the edge and for entities in the t. This gives information about the context and considers the fact that some entities can appear in both, h and t (as in the case of triggers), while others can only appear in t (as in the case of biomedical entities).

Using the semantic type allows words to be grouped into classes and thus generalize according to their context, reducing the space of variables. This provides a greater number of samples per class and, thus, improves the training of the models for the prediction of links. Therefore, this shows that it is not necessary to know an exact word to be able to determine its role as an argument in an event, but knowing its semantic group will allow a better result.

Considering that the data presents an important imbalance between the classes, the results 187 obtained using the semantic types allow to observe that the type of arguments in an event are 188 very related to event types with similar contexts. For example, an argument of the semantic 189 type Gene or gene product could be very likely related to an event of type Gene expression. 190 However, it would not be very likely related to an event of type Localization, while an argument of 191 the type DNA domain or region would most likely be related to an event of type Localization. 192 Therefore, using the semantic type helps to know which entities can be related to each other 193 and avoids the problem of data imbalance. However, balancing the data could benefit the model 194 training, being planned to be attempted in the future. Some strategies for data augmentation 195 can be Random Insertion, Deletion, and Swap Wei and Zou, 2019, Semantic Text Exchange 196 [Feng et al., 2019], or Keyword Replacement [Feng et al., 2020]. Another strategy to balance the 197 data may be automatic data augmentation using a language generation model such as GPT-2 198 [Radford et al., 2019] or BART [Lewis et al., 2019], which have shown significant performance in 199 data augmentation [Kumar et al., 2020, Anaby-Tavor et al., 2020, Papanikolaou and Pierleoni, 200 2020]. 201

²⁰² 5.3.2 Incorporating KG embeddings to transformer models

The KG embeddings obtained with SimplE trained during 500 epochs with a hidden size of 768, were used to enrich the transformer model for biomedical argument identification since it presented the best performance for link prediction. The transformer model used was SciBERT since it presented the best performance for biomedical event trigger detection (Chapter 4).

Table 5.4 compares the results of the different strategies followed to integrate the KG 207 embeddings to SciBERT. SciBERT- $KG_{tr,r,ar}$, which integrates the KG embeddings of the trigger, 208 the role, and the argument, presented the highest F1-score. This strategy improved the F1-score 209 by around 18 % compared to when KG embeddings were not integrated. However, we observe 210 that when the KG embeddings of the trigger and the argument were integrated into SciBERT-211 $KG_{tr,ar}$, the performance improved by only 1 %, while when the KG embeddings of the role 212 were integrated into SciBERT- KG_r , the improvement was of 17 %. This reveals that integrating 213 the KG embeddings into SciBERT improves the performance in the identification of biomedical 214 arguments, especially when the KG embeddings of the role are used. 215

Table 5.4: Macro-average performance of biomedical argument identification (RE) evaluated on the test corpora.

Model	Р	\mathbf{R}	$\mathbf{F1}$
SciBERT	0.77	0.70	0.73
SciBERT- $KG_{tr,ar}$	0.80	0.71	0.74
SciBERT- KG_r	0.93	0.88	0.90
SciBERT- $KG_{tr,r,ar}$	0.93	0.90	0.91

²¹⁶ 5.3.3 Conclusion and perspectives

In this chapter, we proposed an approach to identify biomedical arguments using a transformer 217 model enriched with KG embeddings. The KG embeddings were computed through the link 218 prediction task, employing various KG models for comparative analysis. Upon comparing the 219 performance of the different KG models, SimplE emerged as the top performer in terms of 220 MRR and Hits@z (where z takes values from 1, 3, and 10). This suggests that even in cases of 221 imbalanced data within the KG, a KG model can predict links between triggers and arguments, 222 especially if the KG contains semantic information. This happens because semantic information 223 allows grouping different entities into categories, addressing the imbalance issue and consequently 224 mitigating data sparseness. 225

On the other hand, when the transformer model, SciBERT, is enriched with these KG embeddings, particularly those representing the roles, there is a notable improvement in the performance to identify biomedical arguments. This suggests that the incorporation of the KG
embeddings into the transformer model integrates richer information about the relationships
between entities. Thereby allowing for a more precise understanding of the relations between
triggers and arguments in events.

Model	Hid size		500	500 epochs			1000	1000 epochs			2000	2000 epochs	
		MRR	Hits@1	Hits@3	Hits@10	MRR	Hits@1	Hits@3	Hits@10	MRR	Hits@1	Hits@3	Hits@10
	100	0.42	0.21	0.56	0.81	0.66	0.50	0.78	0.92	0.84	0.77	06.0	0.97
F	200	0.51	0.24	0.74	0.92	0.72	0.53	0.88	0.97	0.92	0.89	0.95	0.98
IransE	300	0.54	0.24	0.82	0.93	0.69	0.44	0.92	0.97	0.91	0.87	0.95	0.98
	768	0.59	0.26	0.93	0.98	0.69	0.44	0.96	0.99	0.93	0.87	0.98	0.99
	100	0.36	0.11	0.52	0.82	0.54	0.22	0.86	0.95	0.71	0.48	0.95	0.99
11	200	0.50	0.17	0.79	0.93	0.59	0.26	0.92	0.98	0.66	0.37	0.96	0.98
пзшяц	300	0.56	0.22	0.88	0.97	0.61	0.25	0.95	0.98	0.65	0.33	0.95	0.98
	768	0.59	0.24	0.96	0.98	0.62	0.26	0.97	0.99	0.69	0.39	0.98	0.99
	100	0.42	0.13	0.67	0.86	0.54	0.23	0.84	0.95	0.78	0.61	0.95	0.99
Ē	200	0.42	0.08	0.73	0.92	0.60	0.26	0.95	0.98	0.71	0.44	0.96	0.98
ITAUSD	300	0.57	0.24	0.90	0.99	0.61	0.26	0.95	0.98	0.69	0.43	0.96	0.98
	768	0.60	0.25	0.93	0.98	0.61	0.25	0.95	0.99	0.79	0.61	0.96	0.99
	100	0.55	0.42	0.60	0.79	0.92	0.89	0.94	0.97	0.94	0.92	0.96	0.98
G:1E	200	0.52	0.39	0.58	0.79	0.96	0.95	0.96	0.98	0.91	0.88	0.94	0.97
andune	300	0.62	0.50	0.69	0.85	0.96	0.95	0.97	0.98	0.94	0.92	0.97	0.98
	768	0.98	0.98	0.98	0.99	0.91	0.86	0.94	0.98	0.92	0.89	0.95	0.99
	100	0.36	0.23	0.40	0.65	0.70	0.60	0.75	0.89	0.82	0.75	0.87	0.98
D:a4 M14	200	0.65	0.52	0.74	0.89	0.85	0.79	0.88	0.95	0.83	0.75	0.88	0.98
UNIVERSIT	300	0.79	0.72	0.82	0.92	0.86	0.81	0.90	0.97	0.81	0.73	0.85	0.96
	768	0.87	0.80	0.01	000		11 0	000	000				000

Chapter 5. Integrating KGs into transformer models for argument identification

Model	Hid size		500	500 epochs			1000	1000 epochs			2000	2000 epochs	
		MRR	Hits@1	Hits@3	Hits@10	MRR	Hits@1	Hits@3	Hits@10	MRR	Hits@1	Hits@3	Hits@10
	100	0.28	0.18	0.32	0.43	0.27	0.13	0.36	0.48	0.28	0.13	0.39	0.51
Ē	200	0.28	0.11	0.41	0.55	0.31	0.90	0.49	0.59	0.32	0.10	0.52	0.59
ITANSE	300	0.31	0.09	0.49	0.59	0.33	0.10	0.55	0.60	0.34	0.11	0.56	0.60
	768	0.33	0.07	0.57	0.61	0.34	0.10	0.58	0.61	0.35	0.12	0.58	0.60
	100	0.32	0.23	0.37	0.47	0.29	0.14	0.39	0.49	0.28	0.11	0.40	0.53
II E	200	0.28	0.08	0.44	0.57	0.30	0.08	0.50	0.59	0.32	0.09	0.52	0.60
IransH	300	0.29	0.04	0.50	0.59	0.31	0.07	0.54	0.60	0.33	0.09	0.56	0.60
	768	0.32	0.06	0.57	0.60	0.33	0.07	0.58	0.60	0.34	0.08	0.58	0.60
	100	0.30	0.20	0.36	0.46	0.29	0.15	0.39	0.50	0.29	0.13	0.40	0.52
	200	0.27	0.06	0.45	0.56	0.30	0.08	0.50	0.58	0.32	0.09	0.52	0.59
UslibIt	300	0.29	0.07	0.53	0.56	0.31	0.12	0.39	0.59	0.33	0.13	0.55	0.60
	768	0.32	0.06	0.57	0.60	0.33	0.06	0.58	0.60	0.34	0.08	0.58	0.60
	100	0.33	0.27	0.34	0.43	0.37	0.31	0.39	0.49	0.46	0.40	0.49	0.58
G15	200	0.37	0.32	0.39	0.47	0.46	0.41	0.48	0.57	0.55	0.51	0.58	0.62
andmic	300	0.40	0.35	0.42	0.51	0.50	0.45	0.53	0.60	0.58	0.55	0.59	0.63
	768	0.48	0.43	0.50	0.58	0.57	0.54	0.59	0.63	0.60	0.58	0.60	0.63
	100	0.26	0.21	0.28	0.36	0.28	0.23	0.30	0.38	0.33	0.27	0.35	0.46
Dic+Minlt	200	0.30	0.25	0.31	0.39	0.35	0.29	0.36	0.46	0.41	0.35	0.45	0.54
111 INIA SICI	300	0.32	0.27	0.33	0.41	0.38	0.33	0.40	0.49	0.46	0.41	0.49	0.56
	768	0.38	0.35	0.41	0.50	0.45	0.40	0.48	0.55	0.50	0.47	0.53	0.57

Table 5.6: Results of link prediction using entity instances.

85

Chapter 6

Evaluating the knowledge embedded by the transformer model and KG

Contents

6.1	Dete	cting biomedical event triggers with a transformer model \ldots	88
	6.1.1	Category grained performance analysis	88
	6.1.2	Performance comparison with baseline models	90
	6.1.3	Use case: validation of event trigger detection in a biomedical text $\ . \ . \ .$	91
6.2		tifying biomedical arguments with a KG-enriched transformer	93
	6.2.1	Category grained performance analysis	94
	6.2.2	Symbolic representation of role predictions	95
	6.2.3	Performance comparison with baseline models	97
	6.2.4	Use case: validation of argument identification in a PubMed abstract	98
6.3	Cond	clusion and perspectives	103

¹ Overview

This chapter presents an evaluation of the knowledge embedded by the transformer model and the KG model used for the experiments in Chapters 4 and 5. We first evaluated the performance of the models on the different trigger and role types through a category-grained performance analysis. Afterward, we assessed our model against a baseline model to detect event triggers and identify arguments in biomedical text. The description of the evaluation is presented in the sections below.

⁸ 6.1 Detecting biomedical event triggers with a transformer model

⁹ This section describes the evaluation of SciBERT-*Bi-LSTM* for event trigger detection. We ¹⁰ first present a category-grained analysis, where we measured the performance of the transformer ¹¹ model for the different trigger types. Then, we compare our model with two baseline models ¹² that presented the state-of-the-art results in the CG task. Finally, to validate our model on a ¹³ biomedical text, we present a use case where we compared the gold data (manually annotated ¹⁴ triggers), with the triggers detected by our model and by a baseline model. The details of each ¹⁵ evaluation are described below.

¹⁶ 6.1.1 Category grained performance analysis

This analysis consisted of evaluating each trigger type considered for the detection of event triggers. The evaluation was done with SciBERT-*Bi-LSTM* fine-tuned for 30 epochs, using the corpora of the seven biomedical subdomains together. The result values are shown in Table 6.1, in descending order according to the F1-score. The column of support refers to the number of occurrences of each trigger type in the corpora.

From these results, it is observed that most of the trigger types with low support (≤ 5) have 22 also a low or zero F1-score (the last six trigger types in the lower right of the table). This can be 23 explained because the model has not had enough examples of these trigger types to learn how 24 to classify them. However, we can also notice that the support of each trigger type does not 25 necessarily influence the ability of the model to classify the event triggers. Trigger types with 26 high support (> 100) do not exceed an F1-score of 0.78, except for *Deglycosylation*, *Process* 27 and Gene expression, which presented F1-scores of 0.91, 0.90 and 0.85, respectively. The event 28 trigger type with the highest support is *Positive regulation*, with an F1-score of 0.70. These 29 results are significantly lower in comparison to the two trigger types with the highest F1-score, 30 Amino acid catabolism, and Glycolysis, that obtained F1-score of 1.00 and 0.95, respectively, 31 even if they presented a low support of 1 and 10. However, analyzing the corpus, the trigger word 32 for the Amino acid catabolism type is always "glutaminolysis" in the different sentences of the 33 training and testing sets, which facilitates its detection. For the *Glycolysis* type, the situation is 34 similar, having always as trigger the word *glycolysis* included: "glycolysis", "glycolysis pathway", 35 "aerobic glycolysis", or a variant of the word: "glycolytic". 36

In contrast, similar to *Positive_regulation*, the trigger types *Negative_regulation* and *Regulation* present a high support (586 and 556, respectively) but relatively lower F1-score (0.75 and 0.61, respectively). This shows that even having a large number of occurrences of some trigger types, the model presents problems in classifying them. This may be because the triggers that correspond to these categories are usually similar words that are modified by negation, in the case of *Negative_regulation*. It also depends on the context to know if they belong to *Regulation*

43 or *Positive regulation*, which may be difficult for the model to identify.

Trigger type	Р	R	F1	Support	Trigger type	Р	R	F1	Support
Amino_acid_catabolism	1.00	1.00	1.00	1	Entity	0.63	0.74	0.68	398
Glycolysis	1.00	0.90	0.95	10	Degradation	0.68	0.68	0.68	19
Acetylation	0.86	0.99	0.92	82	Transcription	0.65	0.70	0.67	175
Phosphorylation	0.89	0.94	0.91	207	Synthesis	1.00	0.50	0.67	2
Deglycosylation	0.83	1.00	0.91	5	Conversion	0.55	0.75	0.64	28
Process	0.84	0.96	0.90	136	Regulation	0.66	0.57	0.61	556
Deacetylation	0.81	1.00	0.90	13	Blood_vessel_development	0.52	0.72	0.60	18
Metastasis	0.84	0.92	0.88	53	Transport	0.62	0.54	0.59	42
Methylation	0.85	0.90	0.87	73	Planned_process	0.65	0.54	0.59	104
Demethylation	0.75	1.00	0.86	3	Metabolism	0.57	0.57	0.57	7
Ubiquitination	0.82	0.90	0.86	67	Cell_death	0.56	0.58	0.57	43
Gene_expression	0.82	0.88	0.85	754	Growth	0.50	0.67	0.57	3
Hydroxylation	0.82	0.85	0.84	27	DNA_demethylation	0.40	1.00	0.57	2
Glycosylation	0.81	0.84	0.82	67	DNA_domain_or_region	0.57	0.57	0.57	7
DNA_methylation	0.82	0.82	0.82	77	Development	0.49	0.54	0.51	39
$Cell_differentiation$	0.92	0.73	0.81	15	Dephosphorylation	0.33	1.00	0.50	1
Carcinogenesis	0.78	0.81	0.79	31	Deubiquitination	1.00	0.33	0.50	3
Activation	0.78	0.80	0.79	65	Inactivation	0.44	0.53	0.48	15
Protein_catabolism	0.70	0.87	0.78	30	Catalysis	0.38	0.56	0.45	16
Pathway	0.79	0.76	0.78	168	Breakdown	0.40	0.50	0.44	4
Cell_proliferation	0.77	0.73	0.75	37	Mutation	0.45	0.41	0.43	32
Binding	0.72	0.79	0.75	434	Protein_processing	0.25	1.00	0.40	1
Negative_regulation	0.71	0.79	0.75	586	Anaphora	0.23	0.14	0.18	49
Localization	0.71	0.77	0.74	164	Protein_domain_or_region	0.00	0.00	0.00	5
Infection	1.00	0.56	0.71	9	Cell_division	0.00	0.00	0.00	2
$Cell_transformation$	0.76	0.67	0.71	39	Catabolism	0.00	0.00	0.00	5
Positive_regulation	0.72	0.68	0.70	1,276	Remodeling	0.00	0.00	0.00	1
Dissociation	0.64	0.78	0.70	9	Translation	0.00	0.00	0.00	2
Death	0.69	0.69	0.69	16	Dehydroxylation	0.00	0.00	0.00	1

Table 6.1: Performance of event detection for each trigger type.

Figure 6.1 shows in sentence (1) an example of a *Negative_regulation* trigger, where the trigger instance 'becomes' was incorrectly classified by the model as *Regulation*. The word that provides the information about a negation in the sentence is "unable". However, it is not annotated as part of the trigger, which can make it difficult for the model to differentiate from another type of regulation trigger.

On the other hand, in sentence (2), the *Positive_regulation* trigger "unable to induce" was incorrectly classified as *Negative_regulation*. This can be because the word "unable" is part of the trigger and it represents a negative action, which can also create confusion in the model. A possible solution to this problem is including a module for negation detection, to identify negations even if they are not part of the annotated triggers. Sentence (3) shows an example of ambiguous information, with the *Regulation* trigger, and sentence (4) with the *Positive_regulation* trigger, where for both cases the trigger is "role". This can create confusion in the model, as the same ⁵⁶ word is annotated with a different trigger type.

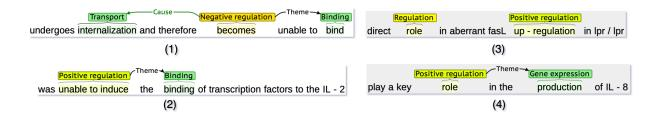


Figure 6.1: Examples of sentences with annotated event triggers.

57 6.1.2 Performance comparison with baseline models

Table 6.2 compares SciBERT-*Bi-LSTM* fine-tuned in the CG corpus with two baseline EE models, TEES-CNN [Björne and Salakoski, 2018] and DeepEventMine [Trieu et al., 2020] for the detection of event triggers. TEES-CNN is a pipeline model based on a CNN architecture for EE that sequentially applies event trigger detection, argument identification, and the construction of events. DeepEventMine is a joint model based on BERT for EE that simultaneously detects event triggers, identifies arguments, and constructs the final events. Both models presented state-of-the-art results in the CG task.

The results reveal that SciBERT-*Bi-LSTM* achieved a better F1-score than TEES-CNN by around 3% and than DeepEventMine by around 1%. This argues that transformer models achieve slightly better performance than a CNN-based model, as DeepEventMine had demonstrated before. In the case of DeepEventMine, which also uses SciBERT as a base model with a linear classifier to detect event triggers, it obtains a lower recall than SciBERT-*Bi-LSTM*, while the precision is higher. However, the final result of the three models showed very similar values, without presenting a significant advantage in the performance of any of the models.

Table 6.2: Comparison of results of biomedical event trigger detection (NER) on the CG corpus.

Model	Р	\mathbf{R}	$\mathbf{F1}$
TEES-CNN	0.77	0.81	0.79
DeepEventMine	0.79	0.83	0.81
SciBERT- Bi - $LSTM$ (ours)	0.78	0.85	0.82

⁷² 6.1.3 Use case: validation of event trigger detection in a biomedical text

This section presents the use case of SciBERT-*Bi*-LSTM to detect event triggers in the PubMed 73 abstract with PMID: 19338980²⁵. The manual annotations of the abstract were obtained from the 74 development dataset of the CG corpus²⁶ and were used for evaluation. The event triggers were 75 detected using DeepEventMine and our proposed model for comparison. Then, we developed an 76 error analysis of the models, where we quantified the missing triggers, the incorrectly classified 77 triggers, and the incorrectly detected triggers. Missing triggers are those words that were not 78 identified as triggers, i.e., false negatives, so it is not possible to construct a potential event. 79 Incorrectly classified triggers are those words that were correctly identified as triggers but classified 80 with an incorrect class. These triggers are considered errors in a strict quantitative analysis. 81 However, they are still candidates for the construction of a potential event. Incorrectly detected 82 triggers refer to words detected as triggers that are not in the gold data, i.e., false positives. 83

Figure 6.2 presents the triggers of the gold data, which were manually annotated. Figure 6.384 presents the results of the event triggers detected with DeepEventMine (using the model pre-85 trained on the CG task), Figure 6.4 presents the results obtained with SciBERT-Bi-LSTM (CG) 86 fine-tuned in the CG corpus and Figure 6.5 presents the results obtained with SciBERT-*Bi-LSTM* 87 fine-tuned in the seven corpora. Figure 6.3 shows that DeepEventMine detected most of the 88 triggers of the gold data, detecting and classifying correctly 13 triggers out of 17. However, it did 89 not detect the triggers "inducible" (sentence 2), "extended" (sentence 4) and "pathway" (sentence 5). 90 It incorrectly classified "knock down" (sentence 4) and it incorrectly detected "required" (sentence 91 3), "stimulation" (sentence 3), and "role" (sentence 5). Figure 6.4 shows that SciBERT-Bi-LSTM 92 (CG) presented slightly better results than DeepEventMine, detecting and classifying correctly 14 93 triggers. Here, the missing triggers are "inducible" (sentence 2) and "extended" (sentence 4), the 94 incorrectly classified is "knock down" (sentence 4) and the incorrectly detected are "required" and 95 "stimulation" (both in sentence 3). Figure 6.5 shows that SciBERT-*Bi*-LSTM fine-tuned in the 96 seven corpora was overall less performant compared to previous models. It only detected three 97 triggers correctly and it incorrectly detected "down" (sentence 4). 98

⁹⁹ In the case of SciBERT-*Bi-LSTM* (CG) and DeepEventMine, the results were very similar, ¹⁰⁰ both detecting some words as triggers (false positives) that do not appear in the gold data. ¹⁰¹ However, although these detected triggers are considered as errors in a quantitative analysis, in a ¹⁰² qualitative analysis they may be less penalized. As they are words that can build new events, ¹⁰³ they allow more information to be extracted and thus, potentially discover new knowledge. This ¹⁰⁴ can enrich the information that had been initially identified through manual annotation.

 $^{^{25} {\}rm pubmed.ncbi.nlm.nih.gov}/19338980/$

 $^{^{26} 2013.} bionlp-st.org/tasks/cancer-genetics-cg-task$

Chapter 6. Evaluating the knowledge embedded by the transformer model and KG

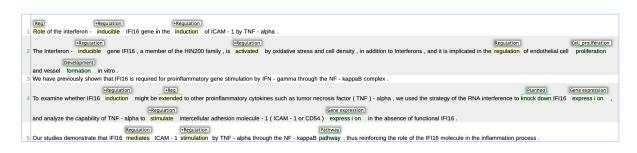


Figure 6.2: Abstract with manually annotated triggers (PMID:19338980).

:	Reg CREgulation Regulation 1 Role of the interferon - inducible IFI16 gene in the induction of ICAM - 1 by TNF - alpha .
	Cell proliferation Regulation regulatin regulation regulation regulatin
:	vessel formation in vitro .
	Regulation Regulatio Regulation Regulation Regulation Regulation Re
	Regulation Gene expression and analyze the capability of TNF - alpha to stimulate intercellular adhesion molecule - 1 (ICAM - 1 or CD54) express i on in the absence of functional IFI16 .
1	Regulation Regulation Registration Registrat

Figure 6.3: Detection of biomedical event triggers with DeepEventMine (PMID:19338980).

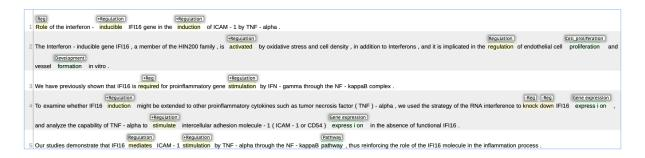


Figure 6.4: Detection of biomedical event triggers with SciBERT-Bi-LSTM (CG) fine-tuned in the CG corpus (PMID:19338980).

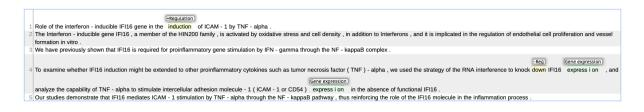


Figure 6.5: Detection of biomedical event triggers with SciBERT-*Bi-LSTM* fine-tuned in the seven corpora (PMID:19338980).

Table 6.3 summarizes a quantitative error analysis of these results, where SciBERT-Bi-LSTM 105 (CG) represents the results obtained with SciBERT-Bi-LSTM fine-tuned in the CG corpus 106 and SciBERT-Bi-LSTM fine-tuned in the seven corpora. In the case of DeepEventMine and 107 SciBERT-Bi-LSTM (CG), the biggest sources of errors were missing triggers and incorrectly 108 detected triggers. However, SciBERT-Bi-LSTM (CG) presented the highest percentage of correctly 109 detected triggers, and missing and incorrectly detected triggers were lower than in DeepEventMine. 110 In SciBERT-Bi-LSTM the largest source of errors was missing triggers, exceeding by around 60 111 % of the triggers that were correctly detected. The percentage of triggers incorrectly classified 112 was the same for the three models, corresponding to the same word trigger in all the cases. With 113 these results, it can be seen that even if SciBERT-*Bi-LSTM* was trained with the seven corpora, 114 SciBERT-Bi-LSTM (CG) has a better performance for the detection of biomedical event triggers. 115 This is demonstrated by comparing the results with the gold data, in addition to the fact that 116 SciBERT-Bi-LSTM (CG) has detected new triggers that can potentially build events. This 117 may be because when the model is trained with the seven corpora, the data may become more 118 dispersed since no corpus is balanced, and therefore it fails to generalize. In addition, it is possible 119 that by taking an abstract from the CG corpus as a use case, the model fine-tuned specifically 120 in the CG corpus is much more refined to detect triggers in text containing information of this 121 specific subdomain. While the fine-tuned model with the seven corpora may be suffering from 122 under-fitting in all the subdomains. 123

Error type	${f DeepEventMine}$	SciBERT-Bi-LSTM (CG)	SciBERT-Bi-LSTM
Correct triggers	76.47~%~(13/17)	82.30~%~(14/17)	17.64~%~(3/17)
Missing trigger	17.65~%~(3/17)	11.76~%~(2/17)	76,47 $\%~(13/17)$
Incorrect trigger class	5.88~%~(1/17)	5.88~%~(1/17)	5.88~%~(1/17)
Incorrect detection	3	2	0

Table 6.3: Error analysis of event trigger detection.

Identifying biomedical arguments with a KG-enriched trans former model

This section describes the evaluation of SciBERT-*Bi-LSTM* and SciBERT- $KG_{tr,r,ar}$ on the identification of event arguments. We first present a category-grained analysis, when we measured the performance of the model for the different role (relation) types. Then, we compared our model with the two baseline models presented in the last section. Finally, we present a use case where we compared the gold data (manually annotated roles), with the arguments identified with ¹³¹ our models and with a baseline model. The details of each evaluation are described below.

¹³² 6.2.1 Category grained performance analysis

This analysis consisted of evaluating each role type considered for the identification of arguments, i.e., relations between triggers and the arguments. The evaluation was done using the corpora of the seven biomedical subdomains together and SciBERT- $KG_{tr,r,ar}$ as model, trained for 10 epochs. For each role type are calculated the precision, recall, and F1-score. The result values are shown in Table 6.4, in descending order according to the F1-score.

Role type	Р	R	F1	Support
Theme	0.99	1.00	0.99	11,222
Cause	0.99	0.97	0.98	2,835
Negative	0.98	0.98	0.98	4,260
Site	0.96	0.97	0.97	529
Participant	0.96	0.96	0.96	328
AtLoc	0.92	0.92	0.92	118
Instrument	0.87	0.92	0.90	98
Contextgene	0.90	0.90	0.90	21
ToLoc	0.90	0.86	0.88	95
Product	0.92	0.78	0.84	58
Sidechain	0.80	0.89	0.84	9
FromLoc	1.00	0.54	0.70	24

Table 6.4: Performance of argument identification for each role type.

The support refers to the number of occurrences of each role type in the corpora. These results 138 show the imbalance of the data in the support of each role type, where the role *Theme* presents 139 the highest support with a value of 11,222, while Sidechain presents the lowest support with a 140 value of 9. It is also possible to observe a relationship between support and F1-score, where the 141 higher the support, the better the performance. However, the difference in performance between 142 the different roles is less significant than the difference in support. While Theme presents an 143 F1-score of 0.99, *FromLoc* presents the lowest F1-score with a value of 0.70 and support of 24. 144 The F1-score of this last is negatively affected by the recall, presenting a significantly low value 145 compared to the other role types. This means that the model has not been able to correctly 146 identify the roles with this class, i.e., this role type presents a high level of false negatives. 147 If we analyze the corpus, the *FromLoc* role is most of the time part of a *Localization* or 148

149 Transport event. Furthermore, most of the time it relates triggers to arguments with the semantic

type Cellular component or Cell. These are characteristics that this role shares with the ToLoc 150 role, which makes the classification of FromLoc confusing for the model since it is very close in 151 context to *ToLoc* and has fewer learning samples. The difference between these two types of roles 152 depends on the context of the text and the keywords that help to classify. For example, in some 153 cases, the trigger words give enough context to identify the role, such as the trigger word "export" 154 in sentence (1) of Figure 6.6, where the *Cellular component* argument plays the *FromLoc* role. 155 Prepositions close to the triggers may also give relevant information to identify the type of roles, 156 such as "from", "in" and "to", as shown in sentences (2) and (3) of Figure 6.6. However, there 157 are some cases where the same argument plays both types of roles in the same event, as shown 158 in Figure (4) of Figure 6.6, which makes the classification much more complex. This can create 159 confusion in the model, as the same argument plays two different roles in the event. 160

In the case of the *Sidechain* role, despite having so few samples, its performance is comparable to the *Product* role, which has more than nine times its number of samples. This is because it appears in a very specific context, always being part of *Glycosylation* and *Deglycosylation* type events. In addition, it always appears to relate these triggers to arguments with the semantic type *Entity*. This makes it easier for the model to learn how to classify it by having a constant context, achieving better generalization.

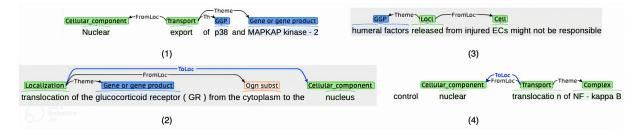


Figure 6.6: Examples of sentences with annotated event triggers.

¹⁶⁷ 6.2.2 Symbolic representation of role predictions

In this section, we present a symbolic representation of the predictions obtained for argument 168 identification. The main objective of presenting this representation is to be able to compare the 169 results of each model and to identify patterns in these results. A pattern refers to a distinctive 170 arrangement of elements within a set of information. It is a recognizable configuration that can 171 be repeated or exhibit consistent characteristics, making it distinguishable from other elements 172 within the context of the problem. For this, we compare the results of SciBERT-Bi-LSTM, KG 173 and SciBERT- $KG_{tr,r,ar}$. The predictions of KG were calculated with the link prediction task, 174 using SimplE as the KG model. The models were fine-tuned in the seven corpora, using the 175 train and validation tests, except for the CG corpus, from which we only used the train set. The 176

validation set of the CG corpus was used for the predictions, to compare the results with the
manual annotations of the dataset. The CG validation dataset contains 3,736 roles annotated
with eight different role types. The statistics of the dataset and the complete set of predictions
are included in Appendix B.

Table 6.5 shows a symbolic representation of the predictions obtained by each model, as well as the real value (True) and the number of samples for each pattern followed in the predictions. If the model predicted the correct role, it has a value of 1, while if the prediction is incorrect, it has a value of 0.

True	SciBERT-Bi-LSTM	KG	$\mathbf{SciBERT}\text{-}KG_{tr,r,ar}$	No. Samples	
1	0	0	0	28	
1	0	0	1	48	
1	0	1	0	23	
1	0	1	1	177	
1	1	0	1	533	
1	1	1	0	1	
1	1	1	1	2926	
	Total				

Table 6.5: Symbolic representation of role predictions on the CG corpus (validation dataset).

Of all the predictions obtained by the different models, we identified seven patterns when 185 comparing the results between them. We can observe in the first pattern of the table that when 186 there is indeed an argument related to the trigger (True), there are 28 samples where none of 187 the models managed to predict the correct role. The second pattern shows that in 48 samples 188 only SciBERT- $KG_{tr.r.ar}$ predicted the roles correctly. In the third pattern, it is observed that 189 there were 23 samples where only KG predicted the roles correctly. The fourth pattern shows 190 that there were 177 samples where KG and SciBERT- $KG_{tr,r,ar}$ correctly predicted the roles, 191 while SciBERT-Bi-LSTM did not. In the fifth pattern, 533 samples were correctly predicted 192 by SciBERT-*Bi*-LSTM and SciBERT- $KG_{tr,r,ar}$, but not by KG. The sixth pattern shows that 193 there was only one sample where SciBERT-Bi-LSTM and KG correctly predicted the role and 194 SciBERT- $KG_{tr.r.ar}$ did not. Finally, the seventh pattern shows when the three models correctly 195 predicted the roles, to which a large part of the samples correspond. As the results show, about 196 78 % (2,926 samples) of the roles were correctly predicted by all models. 197

This suggests that both models, KG and SciBERT-*Bi-LSTM*, integrate information about the text that allowed the identification of most of the arguments in the dataset. Furthermore, by joining the information from both models, the roles are also correctly predicted, suggesting that the information integrated into the embedding vectors of both models agrees.

On the other hand, about 14 % (533) of the roles were correctly predicted by SciBERT-Bi-202 LSTM and SciBERT- $KG_{tr,r,ar}$, regardless of whether KG did not correctly predict the role. This 203 suggests that the contribution of the transformer model is what mostly defines the final prediction 204 when both models are integrated. The same is observed in the third pattern, corresponding to 205 around 0.6 % of the samples, where the prediction of SciBERT- $KG_{tr,r,ar}$ is incorrect even when 206 the KG embeddings, which correctly predicted the role, were integrated. However, in around 5 %207 (177) of the roles, the incorrect prediction of SciBERT-Bi-LSTM was modified when integrating 208 the KG embeddings, now predicting the correct role. 209

210 6.2.3 Performance comparison with baseline models

Table 6.6 compares our models, SciBERT-Bi-LSTM and SciBERT- $KG_{tr,r,ar}$, fine-tuned in the CG corpus with TEES-CNN [Björne and Salakoski, 2018] and DeepEventMine [Trieu et al., 2020] for the identification of arguments.

The results reveal that SciBERT-Bi-LSTM achieves better performance than the two baseline 214 models, showing that our proposal based on a transformer model improves the F1 of the CNN-215 based model by around 10 %. In the case of DeepEventMine, which is also based on the 216 transformer model, SciBERT, it uses a linear classifier while our model uses a Bi-LSTM classifier. 217 Furthermore, DeepEventMine follows a joint approach, i.e., the three stages of EE (event trigger 218 detection, argument identification, and event construction) are trained simultaneously, while we 219 follow a pipeline approach, training each stage separately with a different model. The contrast in 220 the learning approaches of each model and the type of classifier can explain the difference in the 221 performance of both, where SciBERT-*Bi-LSTM* surpassed the F1-score of DeepEventMine by 9 %. 222 The best performance was achieved by SciBERT- $KG_{tr,r,ar}$, obtaining an F1-score that surpassed 223 TEES-CNN by 16%, DeepEventMine by 15%, and SciBERT-Bi-LSTM by 6%. This shows that 224 the integration of the KG embeddings of the semantic types in the transformer model enriches 225 the vector information. This allows the model to better classify the roles of the arguments and 226 reduce **EE** errors related to argument identification. 227

Table 6.6: Comparison of results of biomedical argument identification (RE) on the CG corpus.

Model	Р	R	F1
TEES-CNN	0.65	0.63	0.64
DeepEventMine	0.63	0.67	0.65
SciBERT- Bi - $LSTM$ (ours)	0.80	0.71	0.74
SciBERT- $KG_{tr,r,ar}$ (ours)	0.87	0.75	0.80

228 6.2.4 Use case: validation of argument identification in a PubMed abstract

This section presents the use case of SciBERT- $KG_{tr,r,ar}$ to identify event arguments in the PubMed 229 abstract with PMID: 19338980²⁷. The manual annotations of the abstract were obtained from the 230 development dataset of the CG corpus²⁸ and were used for evaluation. The biomedical entities 231 were automatically annotated with DeepEventMine and the event triggers were taken from the 232 use case of subsection 6.1.3 to be given as input to the model, together with the text. The 233 event arguments were identified using DeepEventMine and our proposed model for comparison. 234 We developed an error analysis of the models, where we quantified the missing arguments, the 235 incorrectly classified roles, and the incorrectly identified arguments. Missing arguments refer to 236 when the relationship between a trigger and an argument is not identified, i.e., false negatives. 237 Incorrectly classified roles are those relationships between triggers and arguments that were 238 correctly identified but classified with an incorrect class. These roles are considered errors in 239 a strict quantitative analysis. However, they still construct a candidate event that shows a 240 relationship between the trigger and the argument. Incorrectly identified arguments refer to 241 identified relationships between triggers and arguments that are not in the gold data, i.e., false 242 positives. 243

Figure 6.7 presents the triggers, the arguments, and their roles (relationships between triggers and arguments) in the gold data. Figure 6.8 presents the results of the arguments identified with DeepEventMine. Figure 6.9 presents the results obtained with SciBERT-*LSTM* and Figure 6.10 presents the results obtained with SciBERT-*KG*_{tr,r,ar}, both fine-tuned in the seven corpora. Figure 6.11 presents the results obtained with SciBERT-*LSTM* and Figure 6.12 presents the results obtained with SciBERT-*KG*_{tr,r,ar}, both fine-tuned in the CG corpus.

It can be seen that all figures have missing biomedical entities (automatically identified with DeepEventMine), which has automatically caused errors due to missing arguments. These are some of the sources of errors affecting the results since the same biomedical entities were used as input for all models. Figure 6.8 shows that DeepEventMine identified most of the arguments and their roles present in the gold data.

However, having identified the triggers with the same model, causes another source of errors due to missing triggers, in addition to missing biomedical entities, since they make it impossible to create a candidate event. For example, in sentence 1 it can be seen that the only missing role is the *Cause* relation of the *Positive_Regulation* event candidate, corresponding to the "inducible" trigger word. However, this error is due to the missing biomedical entity, causing the error to propagate to the argument identification. Similarly, in sentence 2 the candidate event *Positive_Regulation* corresponding to the "inducible" trigger word was not detected. This

²⁷pubmed.ncbi.nlm.nih.gov/19338980/

 $^{^{28}2013}$.bionlp-st.org/tasks/cancer-genetics-cg-task

causes there to be two unidentified arguments, the argument *GGP* that corresponds to the missing entity "interferon" playing the role of *Cause* and the argument *GGP* that corresponds to the entity "IFI16" playing the role of *Theme*. On the other hand, some arguments have been identified that do not appear in the gold data. For example, the arguments of sentence 3, which have been related to the previously detected false positive triggers.

Isea Cause Cause 1 Role of the interferon - inducible IF116 gene in the inducible IF116 gene in the inducible
2 The Interferon - inducible gene IFI16, a member of the HIN200 family, is activated by oxidative stress and cell density, in addition to Interferons, and it is implicated in the regulation of endothelial cell proliferation
Theme Multi-tissue structure The Development and vessel formation in vitro .
3 We have previously shown that IFI16 is required for proinflammatory gene stimulation by IFN - gamma through the NF - kappaB complex .
Cover 1 - C
+ Theme Gene expression GGP ^{+ Cause} + Regulation Gene or gene product GGP (GGP ^{- Th} Gene expression) (GGP (GGP (GGP (GGP (GGP (GGP (GGP (G
5 Our studies demonstrate that IFI16 mediates ICAM - 1 stimulation by TNF - alpha through the NF - kappaB pathway , thus reinforcing the role of the IFI16 molecule in the inflammation process .

Figure 6.7: Abstract with manually annotated relations (PMID:19338980).

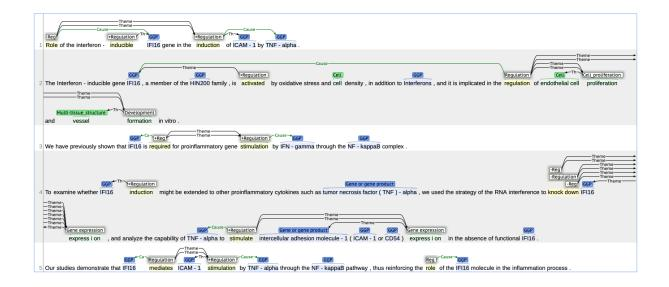


Figure 6.8: Identification of biomedical arguments with DeepEventMine (PMID:19338980).

In Figure 6.9 is observed that there were some missing arguments because the trigger (detected with SciBERT-Bi-LSTM) or the biomedical entity (detected with DeepEventMine) had not been previously detected. For example in sentence 1, with the missing biomedical entity that corresponds to the word "interferon", or in sentence 2, with the missing trigger that corresponds to the word

Chapter 6. Evaluating the knowledge embedded by the transformer model and KG

²⁷¹ "inducible". Also, there are many more arguments identified than in the gold data, that is, false ²⁷² positives. This can be seen more evidently in sentences 2 and 4. In Figure 6.10 the problem of ²⁷³ missing arguments due to missing triggers (detected with SciBERT-*Bi-LSTM*) and biomedical ²⁷⁴ entities (detected with DeepEventMine) is also observed. It is also possible to witness the problem ²⁷⁵ of false positives in sentences 2 and 4, as in Figure 6.9.

However, these results present more missing arguments than the previous two models, even if 276 the KG embeddings were integrated into the model. For example, the missing argument GGP277 corresponds to the "IFI16" word that should play the *Theme* role in the *Positive* Regulation 278 candidate event in sentence 1. Also, the two arguments related to the Regulation event candidate 279 correspond to the trigger word "Role" in the same sentence. Errors due to false negatives can be 280 observed in all sentences, except in sentence 2. However, in this last sentence arises the problem of 281 creating incomplete candidate events, since, despite that two roles were identified in the sentence, 282 these correspond to two interrelated triggers, i.e., they are nested events. Nevertheless, as they 283 are candidate events that are not related to any biomedical entity, the information they present 284 does not give any biomedical details. Therefore, the unit that is built with these events does not 285 extract precise information that can be used later to discover knowledge. 286



Figure 6.9: Identification of biomedical arguments with SciBERT-*Bi-LSTM* fine-tuned in the seven corpora (PMID:19338980).

100




Figure 6.10: Identification of biomedical arguments with SciBERT- $KG_{tr,r,ar}$ fine-tuned in the seven corpora (PMID:19338980).

In Figures 6.11 and 6.12 some arguments were unidentified because the triggers (detected with SciBERT-*Bi-LSTM* (CG)) or the biomedical entities (detected with DeepEventMine) were not previously detected. It can be observed that the arguments identified are very similar in both models, but SciBERT-*Bi-LSTM* (CG) shows more false positives. In the case of SciBERT- $KG_{tr,r,ar}$ (CG), the model predicts fewer relationships but is more selective in identifying true arguments. This means that, by adding the information from the KG embeddings, the model has reduced false positives and false negatives in its predictions.

On the other hand, it can be noted in both models that training with the CG corpus presents 294 better performance than when training is done with the seven corpora. This is observed in 295 candidate events that were incompletely constructed due to missing arguments, e.g., missing 296 arguments in sentence 2 or incomplete nested events in sentence 3. This supports the behavior 297 of the models presented previously in event detection, where the fine-tuned model with the CG 298 corpus presents better performance than the fine-tuned model with the seven corpora. The 299 fine-tuned model in the CG corpus, by learning from data in a single subdomain (i.e., with a 300 smaller vocabulary, fewer labels, and less dispersed), can generalize more easily. Therefore, it 301 will be able to identify arguments with better performance than a model that has learned in the 302 seven unbalanced corpora with subdomains and, consequently, much more dispersed data. 303

304



Chapter 6. Evaluating the knowledge embedded by the transformer model and KG

Figure 6.11: Identification of biomedical arguments with SciBERT-*Bi-LSTM* (CG) trained in the CG corpus (PMID:19338980).



Figure 6.12: Identification of biomedical arguments with SciBERT- $KG_{tr,r,ar}$ (CG) fine-tuned in the CG corpus (PMID:19338980).

Table 6.7 summarizes a quantitative analysis error of the results presented above. The two 305 models that had the most correctly identified arguments are DeepEventMine and SciBERT-Bi-306 LSTM. In both models, there was the same number of missing arguments, while the most notable 307 difference between them is the incorrectly identified arguments, i.e., false positives. SciBERT-Bi-308 LSTM was the model that presented the most false positives among all the models. The model 309 that presented the lowest percentage of arguments classified correctly was SciBERT- $KG_{tr.r.ar}$, 310 with missing arguments being its first source of error. It can be noticed that the only two models 311 that presented errors in the classification of the roles were the fine-tuned models in the CG corpus. 312 That is, these models predicted those relationships between triggers and arguments correctly but 313 the assigned class was incorrect. 314

Error type	DeepEventMine	SciBERT-Bi-LSTM (CG)	SciBERT- $KG_{tr,r,ar}$ (CG)	SciBERT-Bi-LSTM	SciBERT- $KG_{tr,r,ar}$
Correct argument	61.29~%~(19/31)	45.16~%~(14/31)	35.48 % (11/31)	61.29~%~(19/31)	32.26~%~(10/31)
Missing argument	38.71~%~(12/31)	41.93~%~(13/31)	48.39~%~(15/31)	38.71~%~(12/31)	67.74~%~(21/31)
Incorrect role class	0 % (0/31)	13.00~%~(4/31)	16.13~%~(5/31)	0~%~(0/31)	0~%~(0/31)
Incorrect identification	8	26	22	29	25

Table 6.7: Error analysis of event argument identification.

Furthermore, it is notable that all our proposed models presented more false positives than 315 DeepEventMine. These identified arguments that do not exist in the gold data can be new 316 potential candidate events that allow new events to be built and thus discover new knowledge. 317 However, they can also create new errors in the construction of these units of knowledge that may 318 be difficult to identify by not having a baseline for comparison. It is important to note that in 319 event extraction, being a complex task that is made up of different subtasks, qualitative analysis 320 is an important part when evaluating events. Since, by having candidate events that are not in 321 the manually annotated data used for the evaluation, these will count as errors. However, these 322 candidate events may contain relevant and true information, allowing the information contained 323 in the annotated data to be completed or enriched. 324

325 6.3 Conclusion and perspectives

The evaluation of the event trigger detection shows that the fact that some trigger types have low support is related to the poor performance of the model to detect them correctly. A possible solution to deal with trigger types that present very low support and performance is to integrate them into subcategories that present similar semantic types. However, we can also notice that the correct detection of the different trigger types is not always directly related to the number of samples of the trigger type contained in the data. Analyzing the gold data, it was observed that

some samples were annotated in a complex way (e.g., the same trigger word annotated with a 332 different type), which could be confusing for the model and make generalization difficult. When 333 comparing our model with two baseline models (one based on CNNs and the other on transformer 334 models) it was observed that our model presented slightly better performance. However, this 335 difference in F1-score is not highly significant between the models. The use case of event detection 336 allowed a qualitative and quantitative analysis of the model applied in a biomedical text. Here it 337 was found that our fine-tuned model in the CG corpus presented the best performance, detecting 338 a majority of the gold data triggers. In addition, it has identified some false positives that can 339 help enrich the manually annotated data. On the other hand, the fine-tuned model in the seven 340 biomedical sub-domains presented the poorest performance. 341

In the case of the evaluation of the identification of arguments, it was observed that there is a 342 relationship between the number of samples per role type in the data and the performance of the 343 model for their identification. However, when analyzing the gold data, samples with complex 344 annotations were also observed (e.g., the same argument playing two different roles concerning 345 the same trigger), which can cause confusion in the training of the model. When our model was 346 compared with the two baseline models, our model enriched with the KG embeddings obtained 347 the best performance. However, the use case where the model is applied in a biomedical text, 348 showed that our KG-enriched model presented the poorest performance. Our model without 349 KG embeddings fine-tuned in the seven biomedical subdomains presented the best performance 350 together with the baseline model. 351

Chapter 7

Exploratory study: extracting biomedical events from PubMed abstracts

Contents

7.1	Can w	ve discover knowledge about biomolecules with event extraction?106
7.2	Exper	iments settings 107
	7.2.1 I	Manual selection of PubMed abstracts
,		Trigger detection and argument identification based on the proposed models 108
	7.2.3 1	Event construction based on prompts
7.3	Resul	ts and Discussion
7.4	Concl	usion and Perspectives

¹ Overview

This chapter describes the use case of the proposed model to extract biomedical events from 2 text in the biomolecular domain. The text consists of a set of PubMed abstracts selected by 3 a group of domain experts. These abstracts were subjected to a simple manual selection of 4 keywords and phrases by the experts, which were then used to compare with the automatic 5 extraction of events. We used three different models for event trigger detection and argument 6 identification for comparison, (1) SciBERT-LSTM, (2) SciBERT- $KG_{tr,r,ar}$ and (3) DeepEventMine. 7 The construction of the final events (the last step in event extraction) was done using prompt-8 based ChatGPT (GPT-3.5). Model (3) follows an end-to-end approach based on transformer 9 models. We describe the details of these experiments in the following sections. 10

7.1 Can we discover knowledge about biomolecules with event extraction?

In the context of biomolecular research, events encapsulate intricate interactions between genes, 13 proteins, chemicals, and biological processes. These relationships are often crucial to understanding 14 cellular mechanisms and disease pathways. Biomolecular literature represents a large source 15 of information. However, extracting practical insights from it requires extensive and in-depth 16 searches. The efficient extraction of biomolecular knowledge from the literature has immense 17 potential to accelerate research in various domains. For example, the discovery of drugs, the 18 comprehension of the disease mechanisms, the formulation of hypotheses, the design of experiments, 19 and the validation of findings [Trieu et al., 2020]. 20

EE techniques make it possible to capture complex relationships that might otherwise remain submerged within the text. By automating the knowledge discovery process, EE enables the detection of event triggers (eg., protein-protein interactions) and their associated events (eg., participating proteins and their functions). This process transforms unstructured textual data into structured knowledge, allowing a more systematic and interpretable understanding of biomolecular events.

In this chapter, we propose the extraction of biomedical events from PubMed abstracts with a biomolecular context. Figure 7.1 shows the pipeline we followed for this purpose. The biomolecular text corresponds to a set of six PubMed abstracts chosen by domain experts. Then, the experts were asked to manually select the keywords or phrases that they considered important for the understanding of the main contributions of the abstracts.

For the automatic extraction of events, we conducted a comparative analysis using three 32 models: (1) SciBERT-*Bi*-LSTM, (2) SciBERT- $KG_{tr,r,ar}$ and (3) DeepEventMine (baseline). 33 Models (1) and (2) are used for detecting event triggers and identifying arguments. The details 34 about these models are described in Chapters 4 and 5. Then, for the last step of EE, which 35 corresponds to the final construction of events, we proposed to use the generative language 36 model, ChatGPT (GPT-3.5). Here, ChatGPT (GPT-3.5) allows to unmerging the relations 37 extracted from the identification of arguments into events. For this purpose, we learned ChatGPT 38 (GPT-3.5) to construct events from the relations extracted using a one-shot training based on 39 prompts. The objective is that ChatGPT (GPT-3.5) seeks to generate contextually relevant event 40 descriptions from the relations. This step allows to improve the integrity and comprehensibility 41 of the elements extracted before. 42

In the case of the model (3), DeepEventMine, it adopts an end-to-end strategy based on the transformer model, SciBERT. The model is simultaneously fine-tuned across the three EE stages: event detection, argument identification and event construction.

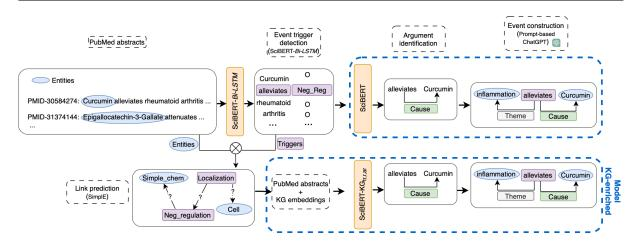


Figure 7.1: Approach followed for EE from PubMed abstracts.

The results and perspectives of this chapter include the visualization and comparison of the extracted events using the different models. This visualization provides a qualitative assessment of the models, enabling a deeper understanding of their strengths and limitations. The events extracted by each model offer insights into the relationships between biomolecular entities, actions, and contextual information. The main purpose of this comparison is to evaluate the models that we proposed and to identify trends, discrepancies, and areas of improvement for each approach in the extraction of biomedical events.

53 7.2 Experiments settings

54 7.2.1 Manual selection of PubMed abstracts

The six PubMed abstracts used for the development of these experiments were selected by a multidisciplinary group of four persons in the domain of biomolecules. The set of abstracts is

- 57 listed below;
- ⁵⁸ PMID-30584274²⁹
- ⁵⁹ PMID-31374144³⁰
- 60 PMID-15707690³¹

 $^{^{29}}$ Curcumin alleviates rheumatoid arthritis-induced inflammation and synovial hyperplasia by targeting mTOR pathway in rats", pubmed.ncbi.nlm.nih.gov/30584274/

³⁰ Epigallocatechin-3-Gallate Attenuates Microglial Inflammation and Neurotoxicity by Suppressing the Activation of Canonical and Noncanonical Inflammasome via TLR4/NF-kB Pathway", pubmed.ncbi.nlm.nih.gov/ 31374144/

³¹"Biocatalytic preparation of acylated derivatives of flavonoid glycosides enhances their antioxidant and antimicrobial activity", pubmed.ncbi.nlm.nih.gov/15707690/

61 PMID-22610280³²
 62 PMID-22884864³³
 63 PMID-26986801³⁴

64

After the selection of abstracts, the experts were asked separately to make a selection of the 65 keywords or phrases that describe the most relevant information in the texts. This selection was 66 made by people with no experience in text annotation, but with experience in the biomedical 67 domain. The selection of words and phrases was made according to the information that they 68 considered important in agreement with their knowledge of the domain. Then, the experts made a 69 second selection of words and phrases from what was previously chosen, where all of them agreed. 70 This final selection is shown in Figure C.1, Figure C.13, Figure C.5, Figure C.17, Figure 7.2, 71 Figure C.9. 72

7.3 7.2.2 Trigger detection and argument identification based on the proposed 74 models

First, unlike usual EE-shared tasks, biomedical entities are not given in our context. Hence
extracting these entities is our first step. This task can be done simultaneously with the detection
of event triggers, although generally the texts are already annotated with the biomedical entities
for the EE-shared tasks. Since our set of PubMed abstracts did not have the biomedical
entities previously annotated, we made an automatic extraction of biomedical entities using
DeepEventMine³⁵. We used the pre-trained DeepEventMine model for the CG task.

After the automatic extraction of biomedical entities, we used SciBERT-*Bi-LSTM* fine-tuned in the CG corpus during 30 epochs to detect event triggers. This model presented the best performance of all the models in the experiments of Chapter 4.

Once the triggers have been detected, we used them together with the biomedical entities to build a KG. The information in the KG nodes corresponds to the semantic type of the triggers and the entities. The links between the triggers and the arguments are inferred through link prediction, using the pre-trained model obtained with SimplE, previously described in Chapter 5, trained on the seven corpora from Table 5.1. The KG model was trained during 500 epochs, with a hidden size of 768. Through the link prediction task, we obtained the KG embeddings that were later integrated into the transformer model to identify arguments.

 $^{^{32\}alpha}$ Peroxi redoxin family proteins are key initiators of post-ischemic inflammation in the brain", pubmed.nc bi.nlm. nih.gov/22610280/

 $^{^{33}c}$ How to boost antioxidants by lipophilization?", pubmed.ncbi.nlm.nih.gov/22884864/

³⁴"Encapsulation of Antioxidant Gallate Derivatives in Biocompatible Poly(ϵ -caprolactone)-b-Pluronic-b-Poly(ϵ -caprolactone) Micelles", pubmed.ncbi.nlm.nih.gov/26986801/

³⁵github.com/aistairc/DeepEventMine

For the identification of arguments, we first predicted the roles between triggers and arguments using the SciBERT-*Bi-LSTM* model. Then we used the SciBERT- $KG_{tr,r,ar}$ model, where the transformer model is enriched with the KG embeddings of the h, r and t, for comparison. The details of both models are described in Chapter 5. After this step, it is obtained a list of relationships between triggers and arguments, which represents the candidates that can be used for the final construction of events. Here, the objective is to select the candidates that better describe the context of the text and to use them for constructing the final events.

98 7.2.3 Event construction based on prompts

For the last step of the extraction of biomedical events, we constructed the events using the generative model, ChatGPT (GPT-3.5)³⁶ based on prompts. A prompt refers to a template generated manually or automatically with instructions expressed in natural language to learn a model. This template contains one or more examples for training and a test instance as input, and the model generates the output for the test instance directly, without updating its parameters [Webson and Pavlick, 2021, Liu et al., 2023].

We chose this approach following the project "Tackling biomedical event extraction with 105 prompts and deep learning models" that we developed together with the two master's students, 106 Hajar Hajji and Nadir Birem (École Nationale Supérieure des Mines de Nancy, 2022-2023). The 107 objective of this project was to identify the potential of prompts to develop each stage of biomedical 108 EE, i.e., entities and triggers detection, argument identification, and events construction. For this, 109 the biomedical entities, triggers, and arguments were detected simultaneously using a prompt. 110 The generative model used, $Cohere^{37}$, was trained based on a few-shot approach. The results 111 were compared with those obtained using ChatGPT (GPT-3.5), as proposed in [Gao et al., 2023], 112 showing that this last model allowed to have results that were closer to the gold data. 113

Following this perspective, we tend to identify the most relevant events and use them to construct the final events. For this, we trained ChatGPT (GPT-3.5) based on a one-shot training, where the model learns how to build an event. In this training, the model is asked to construct the events using the candidate events that better describe the context of the sentence. Henceforth, the training examples contain the sentence, candidate events, and the list of biomedical entities and triggers (following the standoff format³⁸), as shown below in Section 7.2.3.1.

³⁶chat.openai.com

 $^{^{37}}$ cohere.com

 $^{^{38}}$ brat.nlplab.org/standoff.html

```
7.2.3.1 Example for one-shot training
120
    The objective is to construct biomedical events.
                                                      I have the triggers,
    the arguments (biomedical named entities and other triggers), and
    the candidate events (relations between triggers and arguments that
    can be used to construct an event). Here is an example of the events
    constructed from a sentence.
               « Tumors of the retinal pigment epithelium metastasize to
    Sentence:
    inguinal lymph nodes and spleen in tyrosinase - related protein 1 / SV40
    T antigen transgenic mice . »
    Entities and triggers:
    T1 Cancer 0 6 Tumors
121
    T2 Multi-tissue_structure 65 76 lymph nodes
    T3 Organ 81 87 spleen
    T57 Metastasis 41 52 metastasize
    Event candidates:
    R1 ToLoc Arg1:T57 Arg2:T2
    R2 ToLoc Arg1:T57 Arg2:T3
    R3 Theme Arg1:T57 Arg2:T1
    Events constructed:
    E1 Metastasis:T57 Theme:T1 ToLoc:T2
```

122

After the training based on this example, the model is asked to construct the events from the candidate events predicted before. The prompt used for constructing events is shown below in Section 7.2.3.2. 127 7.2.3.2 Prompt

Select the event candidates that can be used to construct biomedical events. Consider the context of the sentence and avoid redundant or contradictory events. Sentence: « » Entities and triggers: Event candidates: What are the events constructed from these event candidates?

129 130

128

This step is done at the sentence level. All the entities, triggers, and event candidates corresponding to a sentence are given in the prompt, together with the sentence. These elements need to follow the format presented in the example used for the training to make sure that the model makes the prediction based on what it learned.

135 7.3 Results and Discussion

This section presents the results obtained for the EE task applied to the PubMed abstract PMID: 136 30584274. The results obtained for the other abstracts selected by the experts are presented in 137 Appendix C. The two first sub-tasks of event extraction, event trigger detection, and argument 138 identification, were obtained using three different models, SciBERT-*Bi-LSTM*, SciBERT-KG_{tr r ar} 139 and DeepEventMine. While the results of the third sub-task, event construction, were obtained 140 using ChatGPT (GPT-3.5). Figure 7.2 shows the manual annotation of keywords and phrases 141 done by the experts. For this annotation, the experts were asked to select all the words and 142 phrases that they considered pertinent, according to their domain knowledge. They have not 143 been given any rules for the selection of this information and can choose any words or phrases 144 they consider relevant. As can be observed, they have selected words that can correspond to 145 biomedical entities, e.g., "curcumin". Also, they have selected phrases that can correspond to 146 multi-word entities, e.g., "rheumatoid arthritis", or complete events, e.g., "effect of curcumin to 147 alleviate inflammation". 148

Chapter 7. Exploratory study: extracting biomedical events from PubMed abstracts

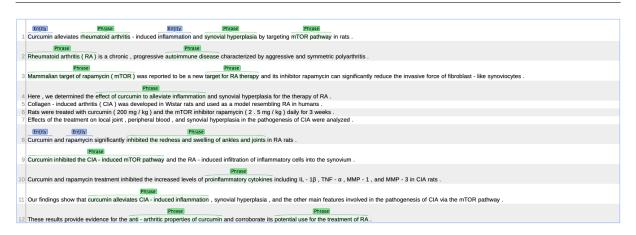


Figure 7.2: Manual annotation of the abstract PMID: 30584274.

On the other hand, Figure 7.3 shows the biomedical entities automatically extracted using DeepEventMine. These entities were used later for the identification of arguments. It can be observed that some of the information that was manually annotated was recognized as a biomedical entity by DeepEventMine, e.g., "curcumin", "inflammation", "mTOR" and "rapamycin". However, some important biomedical entities were not recognized, such as "rheumatoid arthritis", "RA", "redness", "swelling", "ankles", "synovial hyperplasia", "proinflammatory cytokines" and "anti-arthritic".

Simple chemical Fatn form Ggp Org 1 Curcumin alleviates rheumatoid arthritis - induced inflammation and synovial hyperplasia by targeting mTOR pathway in rats . 0	
2 Rheumatoid arthritis (RA) is a chronic , progressive autoimmune disease characterized by aggressive and symmetric polyarthritis .	
Gene or gene product Gen Gene Gen Gene Ge	
4 Here , we determined the effect of curcumin to alleviate inflammation and synovial hyperplasia for the therapy of RA .	
Organism Cancer Organism 5 Collagen - induced arthritis (CIA) was developed in Wistar rats and used as a model resembling RA in humans .	
Org Simple chemical 6 Rats were treated with curcumin 200 mg / kg) and the mTOR inhibitor rapamycin 2.5 mg / kg) daily for 3 weeks .	
Multi-tissue structure Organism substance Cancer 7 Effects of the treatment on local joint , peripheral blood , and synovial hyperplasia in the pathogenesis of CIA were analyzed .	
Simple_chemical Simple_chemical Organism 8 Curcumin and rapamycin significantly inhibited the redness and swelling of ankles and joints in RA rats.	
Simple_chemical Simple_chemical GGP Simple_chemical Cell 9 Curcumin inhibited the CIA - induced mTOR pathway and the RA - induced infiltration of inflammatory cells into the synovium .	
Simple chemical GGP GGP GGP Organism 10 Curcumin and rapamycin treatment inhibited the increased levels of proinflammatory cytokines including IL - 1β , TNF + α , MMP - 1 , and MMP - 3 in CIA rats .	
Simple chemical Cancer Gene 11 Our findings show that curcumin alleviates CIA - induced inflammation , synovial hyperplasia , and the other main features involved in the pathogenesis of CA via the mTOR pathway .	
12 These results provide evidence for the anti - arthritic properties of curcumin and corroborate its potential use for the treatment of RA .	

Figure 7.3: Automatic annotation of biomedical entities with DeepEventMine (PMID: 30584274).

The next step was the detection of trigger events. In Figure 7.4 are shown the results using DeepEventMine. All the detected triggers are verbs conjugated in various tenses (present in singular, e.g., "alleviates"; present participle; e.g., "targeting") or nouns ("effect", "pathway"). It ¹⁵⁹ can also be observed that in comparison with the manually selected information, the detected

- triggers allow to construct events that cover most of this information in the text, e.g., "alleviates",
- ¹⁶¹ "pathway", "therapy", "effect", "alleviate", "inhibited" and "induced".

Regulation Regulation Regulation I Curcumin alleviates rheumatoid arthritis-induced inflammation and synovial hyperplasia by targeting mTOR pathway in rats.
3 Rheumatoid arthritis (RA) is a chronic, progressive autoimmune disease characterized by aggressive and symmetric polyarthritis.
Planned Reg Loci A Mammalian target of rapamycin (mTOR) was reported to be a new target for RA therapy and its inhibitor rapamycin can significantly reduce the invasive force of fibroblast-like synoviocytes.
Reg Regulation Planned 5 Here, we determined the effect of curcumin to alleviate inflammation and synovial hyperplasia for the therapy of RA.
Development 6 Collagen-induced arthritis (CIA) was developed in Wistar rats and used as a model resembling RA in humans.
Planned 7 Rats were treated with curcumin (200 mg/kg) and the mTOR inhibitor rapamycin (2.5 mg/kg) daily for 3 weeks.
Reg 8 Effects of the treatment on local joint, peripheral blood, and synovial hyperplasia in the pathogenesis of CIA were analyzed.
Regulation Curcumin and rapamycin significantly inhibited the redness and swelling of ankles and joints in RA rats.
Regulation Reg Pathway Reg Locatization 10 Curcumin inhibited the CIA-induced mTOR pathway and the RA-induced infiltration of infiltration of infiltration
Filamed Gegulation 11 Curcumin and rapamycin treatment inhibited the increased levels of proinflammatory cytokines including IL-1β, TNF-σ, MMP-1, and MMP-3 in CIA rats.
Image: sequence of the
Regulation Planned 13 These results provide evidence for the anti-arthritic properties of curcumin and corroborate its potential use for the treatment of RA.

Figure 7.4: Detection of biomedical event triggers with DeepEventMine(PMID: 30584274).

We show in Figure 7.5 the results obtained using SciBERT-*Bi-LSTM*. We observed that the results are very similar to those obtained with DeepEventMine, where most of the detected triggers are the same in both models. As shown in Chapter 6, both models presented very similar performance when both were fine-tuned with the CG corpus. One reason is that the two models are based on SciBERT, although DeepEventMine uses a linear classifier and SciBERT-*Bi-LSTM* a Bi-LSTM classifier.

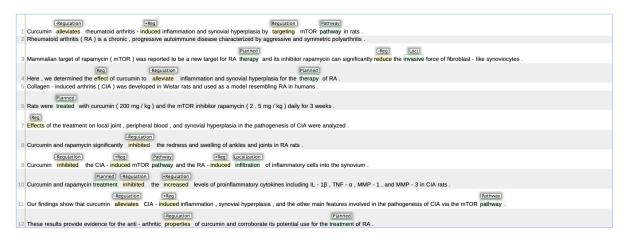


Figure 7.5: Detection of biomedical event triggers with SciBERT-*Bi-LSTM*(PMID: 30584274).

Chapter 7. Exploratory study: extracting biomedical events from PubMed abstracts

The next step was the identification of arguments. We show in Figure 7.6 the results using 168 DeepEventMine. It is observed that the relations identified between the triggers and the arguments 169 are candidate events that allow to detect some of the information manually selected. However, 170 some missing relations could cause to have incomplete events. For example, in sentence 3, the 171 missing relation excludes information on "mTOR" reported as a therapy target for rheumatoid 172 arthritis (RA). In other cases, the candidate events are incomplete due to the missing biomedical 173 entities that do not allow to have a relation. For example, in sentence 8, the missing entities 174 "redness", "swelling", and "ankles" cause to exclude the information about what is inhibited by 175 "curcumin" and "rapamycin". This is an error inherited from the first stage of the process, which 176 will affect the results of all the models since the recognition of the biomedical entities was always 177 done using DeepEventMine. 178

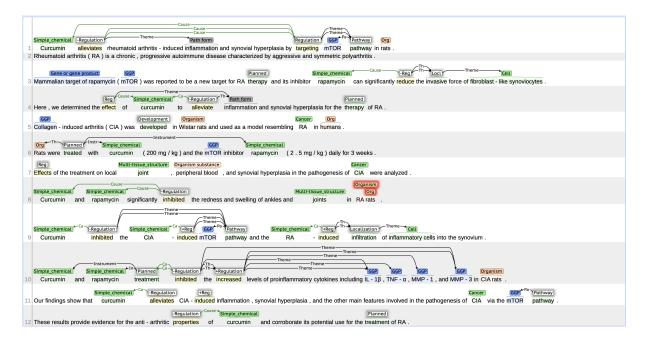


Figure 7.6: Identification of biomedical arguments with DeepEventMine (PMID: 30584274).

Figure 7.7 shows the results obtained using SciBERT-Bi-LSTM. As previously observed in 179 Chapter 6, this model has identified more arguments than DeepEventMine. This can cause a 180 greater number of false positives when constructing the final events, but it can also help to reduce 181 false negatives. Besides, this might give rise to extract information that had not been manually 182 selected but that may be important to have a more detailed description of the text. However, 183 although this model identified more arguments than DeepEventMine, there are missing relations 184 that should have been identified, according to manual selection. For example, as in the previous 185 results, the relation that allows to identify "mTOR" as a target therapy for RA in sentence 3. On 186

the other hand, among the arguments that were identified by this model that were not previously identified are those in sentence 12. Here, the candidate event allows to know that it can be used as treatment a property of curcumin. Nevertheless, information is incomplete since "anti-arthritic" and "RA" are biomedical entities non identified.

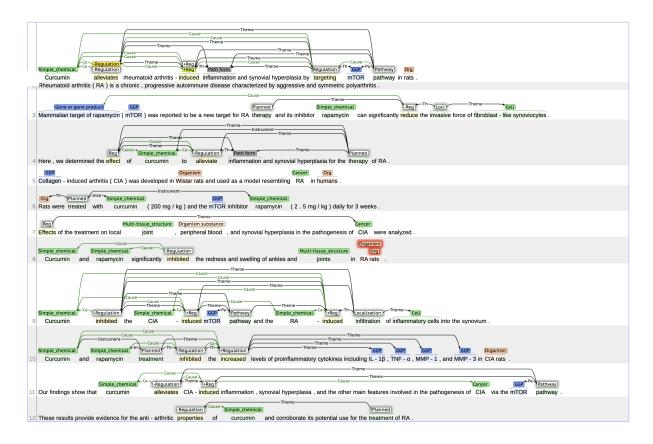
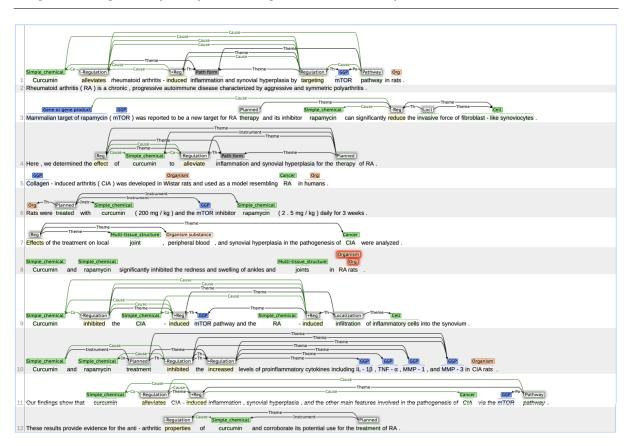


Figure 7.7: Identification of biomedical arguments with SciBERT-Bi-LSTM(PMID: 30584274).

We show in Figure 7.8 the results obtained using SciBERT- $KG_{tr,r,ar}$. It is observed that 191 this model obtained very similar results to those from SciBERT-*Bi-LSTM*. However, there are 192 cases where the candidate events that were detected incompletely in the previous results have 193 now been completely detected. For example, in sentence 3, the biomedical entity "rapamycin", 194 labeled as a *Simple chemical* is identified as an argument of the trigger word "reduce", labeled 195 as Negative regulation, playing the role of Cause. This candidate event allows to know that 196 rapamycin is the cause of the reduction, together with Mammalian target of rapamycin. However, 197 some arguments were not identified by this model but were identified by SciBERT-LSTM before. 198 For example, in sentence 8 two event candidates were previously detected, presenting as arguments 199 the biomedical entities "Curcumin" and "rapamycin", both labeled as Simple chemical. But, since 200 this model did not detect the trigger word "inhibited", the arguments cannot be identified. 201



Chapter 7. Exploratory study: extracting biomedical events from PubMed abstracts

Figure 7.8: Identification of biomedical arguments with SciBERT- $KG_{tr,r,ar}$ (PMID: 30584274).

The last step for the event extraction consisted of the events construction. This step is carried out by first selecting candidate events, i.e., relations that were previously extracted for the identification of arguments, that better describe the context of the text. These candidate events are then merged for the construction of the final events. Here, the arguments that are related to the same trigger and that belong to the same event are put together. Thus, the final events can be events with a single argument (simple events) or with multiple arguments (complex events). If an event is the argument of another event, then it is called a nested event.

Figure 7.9 shows the results of event construction based on the previous triggers and arguments 209 identified using DeepEventMine. This model performs this step simultaneously with the two 210 other sub-tasks. It can be observed that in some of the sentences, the selected candidate events 211 have allowed the construction of events, avoiding relationships that give repetitive information. 212 For example, in sentences 1, 3, 4, and 9, where the repetitive relations have been filtered and 213 the constructed events contain information that describes the text. Some of this information is 214 part of the manually selected phrases, while another, although it is not present in the manual 215 annotation, allows to complement the information. In the case of sentences 6 and 10, it can be 216 noted that the constructed events presented repetitive information. 217

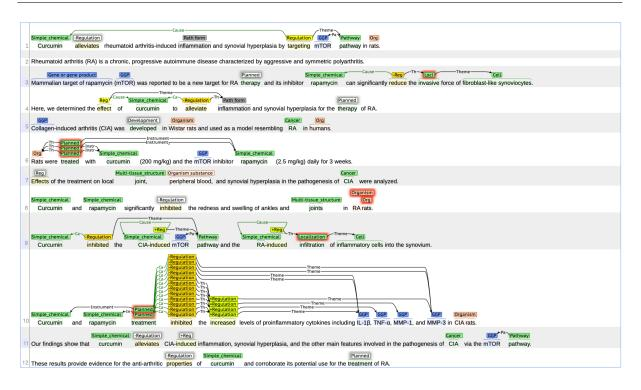


Figure 7.9: Automatic event extraction with DeepEventMine (PMID: 30584274).

For example, in sentence 6 there were three events of type "Planned" that give redundant 218 information and that can be confusing as each event gives different details. The solution would be 219 to keep only the event with the three arguments, the word entity "Rats" of type Org (which stands 220 for organism) playing the role of *Theme*, the word entity "curcumin" of type *Simple chemical* 221 playing the role of Instrument and the word entity "rapamycin" of type Simple chemical 222 playing the role of *Instrument*₂. In sentence 10 occurs the same problem with the *-Regulation* 223 (which stands for negative regulation) events, where some events present as an argument the 224 nested event +Regulation (which stands for positive regulation), while others present as an 225 argument the biomedical entities of type GGP (which stands for Gene or gene product). The 226 difference between both types of events is that if the argument is the nested event, the *-Regulation* 227 event describes that it affects the +Regulation event which refers to the increased levels of 228 the GGP biomedical entities. This means that the *-Regulation* event refers to the inhibition of 229 increased levels of the biomedical entities. When the *-Regulation* event has the GGP biomedical 230 entities as an argument, this means that the biomedical entities are inhibited. So the information 231 related to the increased levels that are inhibited is lost. On the other hand, it is also possible to 232 observe that in some of the sentences, such as 8, 11, and 12, no event has been constructed even 233 though they presented candidate events. What is observed in these cases is that the candidate 234 events had only arguments of the *Cause* type and not of the *Theme* type. This could be causing 235

the candidate events to not be used to construct the final event because they may be consideredincomplete.

Figure 7.10 shows the results based on the triggers and arguments identified using SciBERT-238 Bi-LSTM. The events were constructed using ChatGPT (GPT-3.5). Among the constructed 239 events it can be noted that some arguments are incorrect. For example, in sentence 1, the event 240 +Req (which stands for positive regulation) presented as an argument the entity "Curcumin" of 241 type Simple chemical playing the role of Cause, while the argument of type Theme is the entity 242 "inflammation" of type *pathform* (which stands for pathological form). This event describes that 243 curcumin is the cause that induces inflammation. However, according to the text, the cause that 244 induces inflammation is rheumatoid arthritis and curcumin relieves it. Therefore, the information 245 contained in the event is not adequate. A similar error occurs in sentence 9, with events of type 246 +Reg. On the other hand, some other events were incompletely constructed. For example, in 247 sentence 4, the event Reg (which stands for Regulation) has as an argument the entity of type 248 Pathform playing the role of Theme, but the argument that plays the role of cause is missing, 249 which corresponds to the entity "curcumin". Likewise, in sentence 10, the event -Regulation is 250 constructed correctly but incompletely. Since, the *-Regulation* event is missing the argument that 251 plays the role of *Theme*, which should be the nested event +Regulation. In this way, the event 252 would not only describe that the cause of the inhibition is curcumin and rapamycin, but also that 253 what is inhibited is the increased levels of the GGP entities. Sentences 7, 11, and 12 also present 254 incompletely constructed events. 255

Simple chemical Cause Theme Cause Ca
1 Curcumin alleviates theumatoid arthritis - induced inflammation and synovial hyperplasia by targeting m TOR pathway in rats. 2 Rheumatoid arthritis (RA) is a chronic, progressive autoimmune disease characterized by aggressive and symmetric polyarthritis.
a circumational attituta (roc) is a circuita, progressive autorimitarie usesse circatacterized up aggressive and symmetric polyaumitus.
Gene or gene product Gene Planned Simple chemical -Reg Loct Theme Cell 3 Mammalian target of rapamycin (mTOR) was reported to be a new target for RA therapy and its inhibitor rapamycin can significantly reduce the invasive force of fibroblast - like synoviocytes . Cell -Reg Loct Theme Cell Cell -Reg -Reg Cell -Reg
Recg Simple chemical Planned 4 Here , we determined the effect of curcumin to alleviate inflammation and synovial hyperplasia for the therapy of RA .
Collagen - induced arthritis (CIA) was developed in Wistar rats and used as a model resembling RA in humans . Cancer Org
Digg Panneet Instrument Sample_chemical Simple_chemical Simple_chemical 6 Rats were treated with curcumin (200 mg / kg) and the mTOR inhibitor rapamycin (2.5 mg / kg) daily for 3 weeks . Simple_chemical
Beg Therete 7 Effects of the treatment on local joint , peripheral blood , and synovial hyperplasia in the pathogenesis of CIA were analyzed .
Simple_chemical Simple_chemical Simple_chemical Multi-tissue_structure Ora 8 Curcumin and rapamycin significantly inhibited the redness and swelling of ankles and joints in RA rats .
Simple chemical simple chemica
Simple chemical Simple chemical Regulation Regulation Regulation Regulation Theme GGP
Simple chemical ^{-Ca} Regulation <u>lefter</u> <u>-Cause</u> <u>-Caus</u>
12 These results provide evidence for the anti - arthritic properties of curcumin and corroborate its potential use for the treatment of RA.

Figure 7.10: Automatic event extraction with SciBERT-Bi-LSTM (PMID: 30584274).

We show in Figure 7.11 the results based on the triggers and arguments identified using 256 SciBERT- $KG_{tr,r,ar}$. Here, the events were also constructed using ChatGPT (GPT-3.5). In general, 257 it can be observed that most of the constructed events describe the context of the information 258 contained in the text. However, in some cases, the details may be incomplete due to missing 259 biomedical entities and unidentified or incorrect arguments. In sentence 1, the constructed events 260 allow us to know that there is relief of an inflammation that was induced and that the targeting 261 of the mTOR pathway is done. However, the argument is missing in the -Regulation event that 262 allows us to know the cause of the relief, which is the word entity "Curcumin". 263

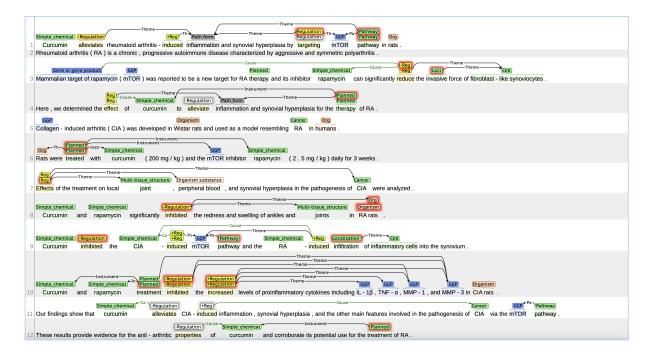


Figure 7.11: Automatic event extraction with SciBERT- $KG_{tr,r,ar}$ (ours) (PMID: 30584274).

On the other hand, in the *Regulation* and *Pathway* events, the *Path form* argument should 264 not play a role concerning these triggers. In sentences 3, 4, 6, 7, 8, 9, 11, and 12, the constructed 265 events are correct and descriptive of the text, although in some situations the events may be 266 incomplete due to missing biomedical entities. For example, in sentence 3, the entity "RA" was 267 not recognized, so it does not allow the construction of the *Planned* event that describes the 268 RA therapy. In sentence 7, even if the events are correct, they do not allow to describe the 269 main information of the sentence since there are missing entities and undetected triggers, e.g., 270 "treatment", "synovial hyperplasia", and "analyzed". A similar problem occurs in sentence 8, where 271 the missing entities corresponding to "redness", "swelling" and "ankles" do not allow to have 272 the correct information about what is inhibited. Also, there are two missing arguments of the 273 -Regulation event, "Curcumin" and "rapamycin", which play the role of Cause of the inhibition. 274

In sentence 12, the missing entity that corresponds to "anti-arthritic" should play the role of *Theme* in the *-Regulation* event, allowing completion of the information about the properties of curcumin. Similarly, the missing entity "RA" should play the role of *Theme* in the *Planned* event to know what the treatment is used for.

²⁷⁹ 7.4 Conclusion and Perspectives

When comparing the results of the three models, it can be seen that the SciBERT-Bi-LSTM280 model presents the worst overall results among the three. This is highlighted by being the model 281 that presented more events constructed with erroneous arguments, therefore giving incorrect 282 information about the text. In the case of DeepEventMine and SciBERT- $KG_{tr,r,ar}$, both models 283 presented events that allowed the text to be described, however, in both cases, there were 284 incomplete events. Most of these incomplete events were due to missing biomedical entities or 285 roles, so the final result did not depend on the event construction stage, but on the previous 286 stages. SciBERT-LSTM and SciBERT- $KG_{tr,r,ar}$ are models with a pipeline approach, where 287 each subtask is done separately, following a sequence. Therefore, errors from one subtask are 288 going to be passed to subsequent sub-tasks in this sequence. In the case of DeepEventMine, 289 which is a model that follows a joint approach, this problem should be reduced since all sub-tasks 290 are carried out simultaneously. Therefore, the errors of the different sub-tasks allow for an 291 optimization of the general performance and thus reduce errors. However, despite the different 292 implementations of both approaches, pipeline, and joint, the problem of incomplete events is 293 present. On the other hand, when comparing SciBERT-LSTM and SciBERT-K $G_{tr,r,ar}$, the events 294 built in SciBERT- $KG_{tr,r,ar}$ show a significant improvement by having fewer erroneous arguments 295 than SciBERT-LSTM. So integrating KG embeddings can, in effect, enrich the context of the 296 model and thus improve performance. 297

One of the points that can be highlighted when building events with ChatGPT (GPT-3.5) 298 is that, although most of the time they present correct information, there are arguments that 299 are missing, even if they had previously been identified in the previous subtask. So the model 300 is probably not considering all the information necessary to construct the events. It must be 301 taken into account that this is a generative language model that has been trained on a huge 302 amount of data, on general tasks, and in multiple domains. The construction of biomedical events 303 is a very specific task in a domain that presents a particular vocabulary, which can become a 304 complex task for the model. Besides, since we used one-shot training, the model had to learn 305 the construction of events based on a single example. On the other hand, since the prompt used 306 to train ChatGPT (GPT-3.5) was built manually, this can induce errors depending on how the 307 model has "understood" it. To resolve this, an optimization of the prompt could be used to 308 improve the information given to the model so that it learns the task. 309

Conclusions and Perspectives

310 Conclusions

In this thesis, we have tackled biomedical event extraction, an information extraction task that can be divided into three primary sub-tasks: event trigger detection, argument identification, and event construction. Chapters 1, 2, and 3 provide a comprehensive literature review, while Chapters 4, 5, 6, and 7 describe the contributions made.

To address the challenge of biomedical event extraction, we proposed a method employing a 315 pipeline approach that relies on transformer language models and KGs. Transformer language 316 models stand as the prevailing architecture for large-scale language modeling. Within the 317 biomedical domain, BERT and its variants have found extensive application across diverse 318 information extraction tasks. While these models share a common architecture, they present 319 different characteristics in their pre-training methodologies and the data used for this process. 320 Consequently, determining the optimal model for a specific task, such as event extraction, can 321 be a challenge. In addition, considering that the biomedical domain has very specific terms and 322 vocabulary, models are usually fine-tuned for specific biomedical subdomains. Therefore, they 323 cannot be used with different biomedical data expecting to have the same performance even if it 324 is the same task. 325

In this context, in Chapter 4 we propose a comparative analysis of BERT and four of its 326 biomedical variants, aiming to identify the model that shows the best performance in biomedical 327 event trigger detection. The models were fine-tuned using seven corpora from different biomedical 328 subdomains together. With this approach, we analyze and evaluate the generalization of the 320 models for different biomedical subdomains. Additionally, we developed an evaluation to assess the 330 impact of incorporating lexical and syntactic information to improve biomedical event detection. 331 From these analyses, our results revealed that fine-tuning SciBERT using a Bi-LSTM classifier 332 emerges as the most effective strategy for detecting biomedical events across diverse biomedical 333 subdomains. With this result we provide the first contribution of this work, suggesting 334 that a model pre-trained on biomedical and general data that starts its pre-training 335 from scratch is the best strategy for biomedical event trigger detection. Our results also 336

Conclusions and Perspectives

demonstrate that a training duration of 10 to 30 epochs is sufficient for optimal model learning 337 of this sub-task. Training the model for more than 30 epochs leads to a slight improvement in 338 performance, though not as substantial as the gains achieved in earlier epochs. Furthermore, 339 we showed that models performance does not change significantly when additional syntactic 340 or lexical features are included. With this result we provide the second contribution 341 of the thesis, suggesting that transformer models acquire the necessary linguistic 342 information during their training. Therefore, the syntactic and lexical features added 343 probably give the model information that it already had previously integrated during its learning. 344 This is advantageous because it eliminates the need for the automatic incorporation of features 345 using external tools, preventing the introduction of potential sources of errors. 346

Transformer models present the advantage of not only incorporating syntactic information into 347 their embeddings but also integrating semantic information. Despite this embedded knowledge, 348 finding the appropriate relationships for the identification of biomedical arguments remains a 349 challenging aspect, often leading to errors. In contrast, KGs integrate semantic information into 350 their embeddings through interconnected graphs or semantic networks, rather than relying on 351 textual data. These graphs consist of interlinked descriptions of entities, each represented by nodes, 352 relationships, and labels. By representing biomedical events in the form of graphs, it is possible 353 to obtain the KG embeddings through a link prediction task. This information can be further 354 used to augment the semantic understanding of a transformer model. In Chapter 5, we propose 355 incorporating KG embeddings into the transformer model through various strategies. The goal is 356 to improve the second sub-task of biomedical event extraction, which is argument identification. 357 First, we evaluated the different KG models in the link prediction task, where we compared the 358 use of semantic types and entity instances in the nodes of the KG. This evaluation revealed that 359 the KG model, SimplE, outperformed the other KG models in terms of MRR and Hits@z. This 360 suggests that a KG model allows to find the relations between the triggers and the arguments 361 through link prediction, especially when the KG nodes represent the semantic information of 362 the entities. After having identified the KG model that presented the best performance in link 363 prediction, the KG embeddings calculated were integrated into the transformer model. Then, 364 the model was fine-tuned to identify biomedical arguments. With these results we provide 365 the third contribution of this thesis, showing that enriching SciBERT with KG 366 embeddings, particularly those corresponding to the roles of arguments in events, 367 improves the identification of biomedical arguments. This demonstrates the fundamental 368 role of semantic context in identifying relationships between the triggers and the arguments, and 369 therefore, determining the roles they play in events. Finally, for the fourth contribution of 370 this thesis we found that when evaluating the performance of the transformer models 371 using the corpora of the different subdomains together, the F1-score is negatively 372 affected. This was to be expected since the imbalance of the data is more pronounced, considering 373

that some labels are unique in each corpus while others overlap between the different corpora.
This makes the sparsity of the data more important and therefore, it is more difficult for the
model to generalize.

To validate the proposed framework, we analyzed and evaluated the knowledge that is 377 embedded by the transformer language models and the KG models in Chapter 6. This evaluation 378 consisted of a category grained analysis and a use case to validate the event trigger detection and 379 argument identification in a biomedical text. Also, we compared our model with two baseline 380 models (one based on CNN and the other based on transformer models) that presented the 381 state-of-the-art performance in the CG task. The evaluation of event trigger detection revealed 382 that the detection of triggers does not depend solely on the number of samples of trigger types in 383 the corpus. Complex annotations in some samples, such as the same trigger word annotated with 384 a different semantic type, can create confusion in the model and make generalization difficult. 385 Compared to the baseline models, the performance is very similar in all of them. In the context 386 of event detection in a biomedical abstract, our model showed the highest performance when it 387 was fine-tuned on the CG task, successfully detecting most of the gold data triggers. Additionally, 388 it identified some false positives that can be used to complement the manually annotated data. In 389 contrast, the model fine-tuned on the seven biomedical subdomains showed the lowest performance. 390 Regarding the evaluation of the identification of arguments, the number of samples per role 391 type showed a correlation with the performance of the model. However, similar to event trigger 392 detection, some samples presented complex annotations, such as the same argument with two 393 different roles in the same event, which can lead to confusion in training. Compared with the two 394 baseline models, our model enriched with the KG embeddings achieved the highest performance. 395 However, when we used this model to identify arguments in the biomedical abstract, it presented 396 the lowest performance. Interestingly, our model without KG embeddings, fine-tuned on all 397 seven biomedical subdomains, showed the best performance along with the baseline model. This 398 suggests that one of the limitations in the performance of the models is due to the gold data. 399 The annotations of these corpora, since it is done manually, may be subject to human error, 400 representing a source of errors for the fine-tuning of the models. On the other hand, incorporating 401 the KG embeddings may lead to a decline in performance due to the introduction of inaccurately 402 predicted links, which represent another source of errors. Therefore, the accumulation of errors in 403 the gold data, the event triggers detected and the predicted links may be causing poorer inference 404 than if the KG embeddings are not integrated. 405

Finally, in Chapter 7 we developed an exploratory study where we compared the manual selection of biomedical information with the events extracted using our model. For this, a multi-disciplinary group of experts has made a manual selection of keywords and phrases from a set of Pubmed abstracts. Afterward, we detected biomedical event triggers and identified arguments from these abstracts following our proposed pipeline method. When comparing the performance of our model with and without the integration of the KG embeddings, the events
generated by the KG-enriched model showed an improvement. This underlines the effectiveness of
integrating KG embeddings to enrich the contextual understanding of the model and consequently
improve performance.

The final events were constructed from the detected triggers and the identified arguments 415 using a prompts approach with the generative language model, ChatGPT. We compared the 416 results with a baseline model. In terms of performance, both the baseline model and our KG-417 enriched model, while proficient in the event description in the text, tend to generate incomplete 418 events. The main cause of this problem lies in the absence of crucial biomedical entities or roles, 419 which emphasizes that the final result depends also on the preceding sub-tasks and not only on 420 the construction of the event. While the baseline model, which follows a joint approach, can 421 mitigate error propagation, it may encounter difficulties in handling complex interactions between 422 sub-tasks. On the other hand, our pipeline approach offers a more interpretable and modular 423 workflow, allowing for fine-tuning and refinement of each sub-task independently. Nevertheless, 424 the results using ChatGPT suggest also a potential limitation, showing that the model may not 425 be considering all the relevant information required for the construction of the final event. It is 426 critical to recognize that ChatGPT is a generative language model trained on a wide range of tasks 427 and domains. Constructing biomedical events requires specialized knowledge and vocabulary, 428 potentially representing a challenge for the model. Additionally, manually constructing the 429 training prompt introduces the possibility of errors depending on the interpretation of the model. 430

431 Perspectives

The findings of this thesis offer different clues for future research directions in biomedical event
extraction. Several key points deserve attention to improve the performance and robustness of
our proposed approach.

The first of these points is the **adoption of joint models**. Future research could focus on the 435 development and evaluation of joint models designed for the extraction of biomedical events. Given 436 the observed advantages of a joint approach over a traditional pipeline model, further exploration 437 into the implementation of joint models is recommended. By simultaneously addressing multiple 438 sub-tasks, joint models have demonstrated the potential to mitigate error propagation and 439 optimize overall performance. Another point is the **mitigation of data imbalance**. Addressing 440 this is crucial for achieving reliable and consistent performance in event extraction. Strategies 441 such as oversampling minority classes, undersampling majority classes, or employing techniques 442 like SMOTE (Synthetic Minority Over-sampling Technique) could be strategies to investigate. 443 Additionally, exploring techniques like data augmentation or leveraging transfer learning from 444 related tasks can contribute to a more balanced and representative dataset. On the other hand, to 445

deepen the contextual understanding of models, the KGs could be enriched. The incorporation 446 of external knowledge sources, such as additional KGs, knowledge bases, or specialized thesauri 447 within the biomedical domain, can be potential directions. Augmenting the existing KG with 448 domain-specific resources can provide models with a richer semantic understanding, likely leading 449 to improved event extraction performance. Finally, considering the limitations of using ChatGPT, 450 we should explore alternative approaches for the construction of events. Investigating 451 models specifically designed for event construction or integrating the event construction step 452 directly into the model architecture can be considered. This approach could potentially reduce 453 reliance on external language models and provide a more tailored solution for the task at hand. 454 In summary, our vision for future work in biomedical event extraction lies in the exploration 455 and integration of advanced modeling techniques, data balancing strategies, knowledge enrichment, 456 and innovative approaches to constructing events. By addressing these key areas, we believe it is 457 possible to contribute to the continued advancement and refinement of event extraction systems 458 in the biomedical domain. 459

Publications

National conference

Zanella Laura and Toussaint Yannick. "Fine-tuning Pre-trained Transformer Language Models for Biomedical Event Trigger Detection.", Workshop on Deep Learning for Natural Language Processing, 22ème édition de la conférence Extraction et Gestion des Connaissances (EGC'22). Blois, France, 2022. hal.science/hal-03984783/document

International conferences

Zanella Laura and Toussaint Yannick. "How Much do Knowledge Graphs Impact Transformer Models for Extracting Biomedical Events?", The 22nd Workshop on Biomedical Natural Language Processing and BioNLP Shared Tasks, The 61st Annual Meeting of the Association for Computational Linguistics (ACL'23). Toronto, Canada, 2023. hal.science/hal-04192212/document

Zanella Laura and Toussaint Yannick. "Adding Linguistic Information to Transformer Models Improves Biomedical Event Detection?", 1st Symposium on Challenges for Natural Language Processing, 18th Conference on Computer Science and Intelligence Systems (FedCSIS'23). Warsaw, Poland 2023. hal.science/hal-04197974/document Publications

Appendix A

Supplementary materials

A.1 Corpora

Here are described the seven biomedical corpora used for the development of the experiments, Cancer Genetics (CG) 2013 ³⁹, Epigenetics and Post-translational Modifications (EPI) 2011 ⁴⁰, GENIA 2011 (GE11)⁴¹, GENIA 2013 ⁴², Infectious Diseases (ID) 2011 ⁴³, Pathway Curation (PC)⁴⁴ and Multi-Level Event Extraction (MLEE) ⁴⁵.

The CG corpus was released for the BioNLP Shared Task 2013. It was focused on the automatic extraction of information containing statements of biological processes related to the development and progression of cancer. Figure A.1 shows a sentence with events present in the CG corpus.



Figure A.1: Sample of events in the CG corpus. Figure taken from ³⁹.

The EPI corpus was released for the BioNLP Shared Task 2013. The main objective was to extract events related to epigenetic changes, such as DNA methylation histone modification, and post-translational protein modifications. Figure A.2 shows a sentence with events present in the EPI corpus.

 42 site not available

 $^{^{39} 2013.} bionlp-st.org/tasks/cancer-genetics-cg-task$

 $^{^{40}2011.} bionlp-st.org/bionlp-shared-task-2011/epigenetics-and-post-translational-modifications-task-epi \\^{41}sites.google.com/site/bionlpst/bionlp-shared-task-2011/genia-event-extraction-genia$

 $^{^{43} 2011.} bionlp-st.org/bionlp-shared-task-2011/infectious-diseases-task-id$

 $^{^{44} 2013.} bionlp-st.org/tasks/pathway-curation-pc-task$

 $^{^{45}}$ nactem.ac.uk/MLEE/

PTMs identified in murine and bovine adiponectin include hydroxylation of multiple conserved proline and lysine residues and glycosylation of hydroxylysines.

Figure A.2: Sample of events in the EPI corpus. Figure taken from 40 .

The GE11 corpus was released for the BioNLP Shared Task 2011. The task has the same definition as the BioNLP Shared Task 2009, with the main purpose of measuring the progress of the community on this task. The objective was to extract events related to transcription factors in human blood cells.

The GE13 corpus was released for the BioNLP Shared Task 2013. This task had the same purpose as GENIA 2011, including an annotation scheme extended and new full-text articles.

The ID corpus was released for the BioNLP Shared Task 2011. It was mainly focused on the molecular mechanisms of infectious diseases. The task has the same definition as the BioNLP'09 Shared Task, including new entity and event categories.

The PC corpus was released for the BioNLP Shared Task 2011. The objective of the task was to develop event extraction systems to support the curation, evaluation, and maintenance of biomolecular pathway models. Figure A.3 shows a sentence with events present in the PC corpus.

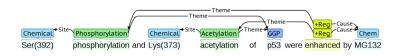


Figure A.3: Sample of events in the PC corpus. Figure taken from ⁴⁴.

The MLEE corpus was developed to detect entities and extract events at different levels of biological organization, from the molecular to the organ system level. Figure A.4 shows a sentence with events present in the MLEE corpus.



Figure A.4: Sample of events in the MLEE corpus. Figure taken from 45 .

A.2 Entity, trigger and role types used for the experiments

"trigger types": ["Acetylation", "Activation", "Amino acid catabolism", "Protein catabolism", "Binding", $``Blood_vessel_development",$ "Breakdown", "Carcinogenesis", "Catabolism", "Catalysis" "Cell death", "Cell differentiation", "Cell division", "Cell proliferation", "Cell_transformation", "Complex". "Conversion", "DNA demethylation", "DNA methylation", "Deacetylation", "Death", "Deglycosylation", "Degradation", "Dehydroxylation", "Demethylation", "Dephosphorylation", "Deubiquitination", "Development", "Dissociation", "Gene expression", "Glycolysis", "Glycosylation", "Growth", "Hydroxylation", "Inactivation", "Infection", "Localization", "Metabolism",

"Metastasis", "Methylation", "Mutation", "Negative regulation", "Pathway", "Phosphorylation", "Planned process", "Positive regulation", "Process", "Protein_catabolism", "Protein modification", "Protein processing", "Regulation", "Regulon-operon", "Remodeling", "Reproduction", "Synthesis", "Transcription", "Translation", "Transport", "Ubiquitination"

]

```
"entity types": [
"Amino acid",
"Anatomical_system",
"Cancer",
"Cell",
"Cellular component",
"Chemical",
"DNA_domain_or_region",
"Developing_anatomical_structure",
"Drug_or_compound",
"Entity",
``Gene\_or\_gene\_product",
"Immaterial anatomical entity",
``Multi-tissue\_structure",
"Organ",
"Organism",
"Organism subdivision",
"Organism substance",
"Pathological_formation",
"Protein",
"Protein domain or region",
"Simple_chemical",
"Tissue",
"Two-component-system"
],
```

```
"role_types": [
"AtLoc",
"Cause",
"Contextgene",
"FromLoc",
"Instrument",
"Participant",
"Product",
"Site",
"Site",
"Theme",
"ToLoc"
]
```

A.3 Data statistics

Figure A.5 presents a graph with the number of samples per entity type contained in the seven corpora merged, where is possible to observe the data imbalance. The entity type with the largest number of samples is "Protein", followed by "Gene_or_gene_product".

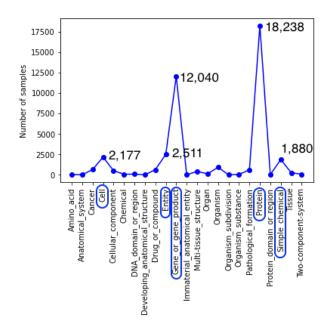


Figure A.5: Graph of the number of samples per entity type.

Figure A.6 presents a graph with the number of samples per role type. The most representative type is "Theme", while the second is "Cause". The rest of the types present much fewer samples and the amount is more balanced.

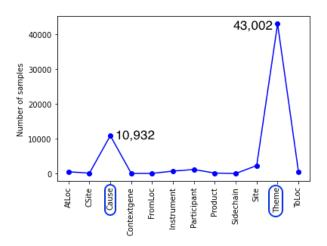


Figure A.6: Graph of the number of samples per role type.

Figure A.7 presents a graph with the number of samples per trigger type. The most representative type is "Positive_regulation", followed by "Gene_expression", "Negative_regulation", "Regulation" and "Binding".

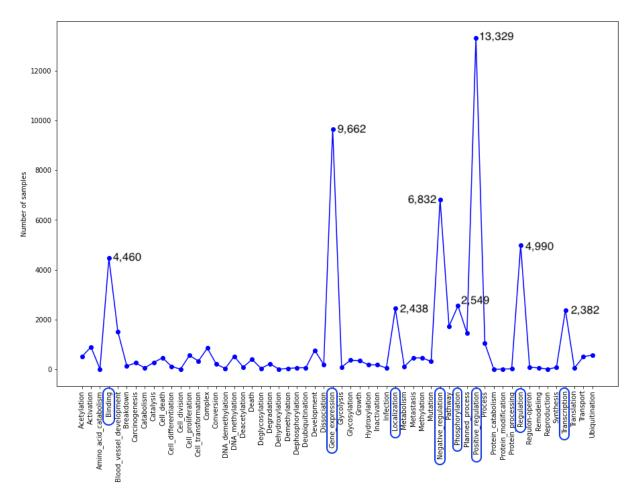


Figure A.7: Graph of the number of samples per trigger type.

Table A.1 and Table A.2 present the statistics of the different corpora.

Table A.1: Statistics of the corpora. The Shared Tasks did not release the gold data of the test sets.

Item	CG				EPI			GE11			GE13		
nem	Train	Dev	Test	Train	Dev	Test	Train	Dev	Test	Train	Dev	Test	
# docs	300	100	200	600	200	400	908	259	347	222	249	305	
# sents	3,031	$1,\!005$	$1,\!923$	5,698	1,955	$4,\!122$	8,691	2,900	3,371	2,446	2,733	3,380	
# entities	11,034	3,665	6,984	8,226	2,712	5,737	12,105	4,871	5,301	3,797	4,569	4,359	
# triggers	7,370	2,420	-	1,523	515	-	7,882	2,388	-	2,210	$2,\!466$	-	
# relations	10,201	3,412	-	2,558	858	-	11,142	3,698	-	3,125	3,920	-	
# events	8,803	$2,\!915$	$5,\!530$	1,852	601	-	10,310	$3,\!250$	-	2,817	$3,\!199$	-	
# ent class	18	18	16	2	2	1	2	2	1	3	3	1	
$\# {\rm \ trig\ class}$	40	37	-	15	14	-	9	9	-	11	13	-	
#rel class	9	9	-	5	5	-	6	6	-	5	5	-	
# flat ev	5,800	1,913	-	1,677	540	-	6,477	2,119	-	1,938	1,961	-	
# nested ev	3,003	1,002	-	175	61	-	3,833	1,131	-	879	1,238	-	

Table A.2: Statistics of the corpora. The Shared Tasks do not release the gold data of the test sets.

Item		\mathbf{PC}			ID		-	MLEE	
100111	Train	\mathbf{Dev}	Test	Train	Dev	Test	Train	\mathbf{Dev}	Test
# docs	260	90	175	152	46	118	131	44	87
# sents	$2,\!499$	857	$1,\!695$	2,848	711	$1,\!947$	$1,\!271$	457	880
# entities	7,855	2,734	5,312	$6,\!553$	1,996	4,239	4,147	1,431	2,713
# triggers	4,603	$1,\!617$	-	1,578	577	-	2,767	932	$1,\!855$
# relations	7,751	2,705	-	1,906	715	-	3,783	$1,\!334$	$2,\!471$
# events	5,992,	$2,\!129$	-	2,088	691	-	$3,\!296$	$1,\!175$	$2,\!206$
# ent class	4	4	4	6	6	5	16	16	15
# trig class	24	21	-	1	9	-	26	23	22
#rel class	8	8	-	6	6	-	9	8	8
# flat ev	3,730	1,336	-	1,673	515	-	$2,\!171$	749	1,497
# nested ev	2,262	813	-	415	176	-	$1,\!125$	426	709

Appendix B

Predictions of roles for argument identification

B.1 Statistics of roles in the CG development set

Figure B.1 presents a graph with the number of samples per role type in the development set of the CG corpus. The most representative type is "Theme".

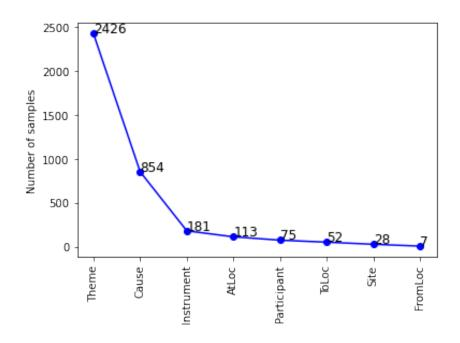


Figure B.1: Statistics of roles in the development set of the CG corpus.

B.2 Predictions of roles

Table B.2 presents the predictions of roles obtained by each model. The predictions were grouped into patterns, where **True** refers to the true role and **No. Samples** refers to the number of times each pattern was repeated in the predictions. The first pattern in the table, when the value True was *Theme* and all three models predicted *Theme*, was repeated 2046 times.

True	SciBERT-Bi-LSTM	KG	$\mathbf{SciBERT}\text{-}\mathbf{KG}_{tr,r,ar}$	No. Samples
Theme	Theme	Theme	Theme	2046
Theme	Theme	Cause	Theme	218
Theme	Negative	Theme	Theme	94
Theme	Cause	Theme	Theme	13
Theme	Theme	Instrument	Theme	12
Theme	Theme	AtLoc	Theme	10
Theme	Cause	Cause	Theme	8
Theme	Negative	Cause	Theme	7
Theme	AtLoc	Theme	Theme	3
Theme	Instrument	Theme	Theme	2
Theme	Negative	Instrument	Theme	2
Theme	ToLoc	Theme	Theme	2
Theme	Instrument	Cause	Instrument	1
Theme	Instrument	Instrument	Theme	1
Theme	Theme	Product	Theme	1
Theme	Theme	Site	Theme	1
Theme	Theme	Theme	Product	1
Theme	Cause	Cause	Cause	1
Theme	AtLoc	AtLoc	AtLoc	1
Theme	Negative	AtLoc	Theme	1
Theme	Theme	ToLoc	Theme	1
Cause	Cause	Cause	Cause	534
Cause	Cause	Theme	Cause	244
Cause	Negative	Cause	Cause	23
Cause	Theme	Cause	Cause	14
Cause	Theme	Theme	Cause	14

Table B.1: Prediction of roles of each model on the CG corpus (validation dataset).

True	SciBERT-Bi-LSTM	KG	$\mathbf{SciBERT}\text{-}\mathbf{KG}_{tr,r,ar}$	No. Samples
Cause	Theme	Theme	Theme	11
Cause	Negative	Theme	Cause	5
Cause	Theme	Cause	Theme	3
Cause	Negative	Theme	Negative	2
Cause	Cause	Site	Cause	1
Cause	Negative	Cause	Negative	1
Cause	Negative	Cause	Participant	1
Cause	Instrument	Cause	Cause	1
Instrument	Instrument	Instrument	Instrument	135
Instrument	Instrument	Theme	Instrument	16
Instrument	Theme	Instrument	Instrument	7
Instrument	Negative	Instrument	Negative	4
Instrument	Theme	Instrument	Theme	4
Instrument	Negative	Instrument	Instrument	3
Instrument	Theme	Instrument	Negative	3
Instrument	Negative	Theme	Instrument	2
Instrument	Negative	Theme	Negative	2
Instrument	Cause	Instrument	Instrument	2
Instrument	AtLoc	Instrument	Instrument	1
Instrument	Theme	Theme	Instrument	1
Instrument	Negative	Theme	Theme	1
AtLoc	AtLoc	AtLoc	AtLoc	83
AtLoc	AtLoc	Theme	AtLoc	11
AtLoc	AtLoc	Negative	AtLoc	3
AtLoc	Negative	AtLoc	AtLoc	3
AtLoc	Negative	AtLoc	Negative	3
AtLoc	Theme	AtLoc	AtLoc	3
AtLoc	Theme	AtLoc	Negative	2
AtLoc	AtLoc	ToLoc	AtLoc	2
AtLoc	Theme	Theme	AtLoc	2
AtLoc	Theme	Theme	Negative	1

Table B.2: Prediction of roles of each model on the CG corpus (validation dataset).

True	SciBERT-Bi-LSTM	KG	$\mathbf{SciBERT}\text{-}\mathbf{KG}_{tr,r,ar}$	No. Samples
Participant	Participant	Participant	Participant	72
Participant	Negative	Participant	Participant	2
Participant	Theme	Theme	Participant	1
ToLoc	ToLoc	ToLoc	ToLoc	37
ToLoc	ToLoc	AtLoc	ToLoc	7
ToLoc	Negative	Theme	Negative	2
ToLoc	Theme	AtLoc	Theme	2
ToLoc	Theme	AtLoc	ToLoc	1
ToLoc	Theme	Theme	ToLoc	1
ToLoc	Theme	ToLoc	Negative	1
ToLoc	ToLoc	Theme	ToLoc	1
Site	Site	Site	Site	19
Site	Site	Negative	Site	3
Site	Negative	Site	Site	2
Site	Cause	Site	Site	1
Site	Negative	Negative	Site	1
Site	Theme	Site	Negative	1
Site	Theme	Site	Site	1
FromLoc	Negative	Theme	Negative	3
FromLoc	FromLoc	Theme	FromLoc	2
FromLoc	ToLoc	AtLoc	ToLoc	1
FromLoc	ToLoc	Theme	FromLoc	1

Appendix B. Predictions of roles for argument identification

Appendix C

Examples of exploratory study

C.1 PMID: 15707690

Figure C.1 shows the abstract with the keywords and phrases manually highlighted by the experts.

	Entity Entity
1	Biocatalytic preparation of acylated derivatives of flavonoid glycosides enhances their antioxidant and antimicrobial activity.
	Phrase Entry
3	Enzymatic synthesis of acylated derivatives of a monosaccharidic flavonoid chrysoeriol-7-O-beta-D-(3°-E-p-coumaroyl)-glucopyranoside as well as of a disaccharidic flavonoid
	Phrase Phrase
	chrysoeriol-7-[6"-O-acetyl-beta-D-allosyl-(1>2)-beta-D-glucopyranoside), isolated from Greek endemic plants, was performed using an immobilized Candida antarctica lipase in non-toxic organic solvents.
	Prrase Prrase
4	The influence of the reaction parameters such as the molar ratio of acyl donor to flavonoid, as well as the nature of the acyl donor, on the performance of the biocatalytic process was pointed out using the acylation of naringin as
	a model reaction.
	Phrase
5	With vinyl laurate as acyl donor, the highest conversion was observed at relatively high molar ratio (>or=10), using acetone as solvent.
6	Lipase exhibits specificity towards primary alcohol of the glucose moiety of both flavonoid glycosides.
	Phrase
7	The introduction of an acyl group into glucosylated flavonoids significantly improved their antioxidant activity towards both LDL and serum model in vitro.
	Phrase
8	Furthermore, the acylated derivative of disaccharidic flavonoid increased its antimicrobial activity against two Gram-positive bacteria.

Figure C.1: Manual annotation of the abstract $\texttt{PMID}\colon$ 15707690.

Figure C.2 shows the events automatically extracted from the abstract using DeepEventMine.

	Simple chemical
1	Biocatalytic preparation of acylated derivatives of flavonoid glycosides enhances their antioxidant and antimicrobial activity.
3	Enzymatic synthesis of acylated derivatives of a monosaccharidic flavonoid chrysoeriol-7-O-beta-D-(3"-E-p-cournaroy()-glucopyranoside as well as of a disaccharidic flavonoid
	Chrysoeriol-7-(6"-O-acetyl-beta-D-allosyl-(1>2)-beta-D-glucopyranoside], isolated from Greek endemic plants, was performed using an immobilized Candida antarctica lipase in non-toxic organic solvents.
4	Simple_cnemical The influence of the reaction parameters such as the molar ratio of acyl donor to flavonoid, as well as the nature of the acyl donor, on the performance of the biocatalytic process was pointed out using the acylation of
	Simple_chemical naringin as a model reaction.
5	Simple_chemical Simple_chemical With vinyl laurate as acyl donor, the highest conversion was observed at relatively high molar ratio (>or=10), using acetone as solvent.
6	GGP Simple_chemical Simple_chemical Lipase exhibits specificity towards primary alcohol of the glucose
7	Simple chemical Huttetssue souccure Osubst The introduction of an acyl group into gluccsylated flavonoids significantly improved their antioxidant activity towards both LDL and serum model in vitro.
8	Simple chemical ecoulation Furthermore, the acylated derivative of disaccharidic flavonoid increased its antimicrobial activity against two Gram-positive bacteria.

Figure C.2: Automatic event extraction with DeepEventMine (PMID: 15707690).

Figure C.3 shows the events automatically extracted from the abstract using SciBERT.




Figure C.3: Automatic event extraction with SciBERT (PMID: 15707690).

Figure C.4 shows the events automatically extracted from the abstract using SciBERT- $KG_{tr,r,ar}$.




Figure C.4: Automatic event extraction with SciBERT- $KG_{tr,r,ar}$ (ours) (PMID: 15707690).

C.2 PMID: 22884864

Figure C.5 shows the abstract with the keywords and phrases manually highlighted by the experts.

1	1 How to boost antioxidants by lipophilization?	
	Phrase Phrase	
3	Covalent modification of antioxidants through lipophilization is an important field of research aiming at developing antioxidants with improved efficacy.	
	Phrase	
4	4 However, due to insufficient knowledge on how hydrophobicity affects antioxidant activity, lipophilization strategies have been largely based on empirism.	
Ę	5 Often, the resulting lipophilized antioxidants were not optimal.	
6	6 Here we described how the body of knowledge regarding hydrophobicity has been dramatically redefined as unexpected results were recently published.	
1	7 Using a broad range of lipophilized antioxidants assessed in dispersed lipids models and cultured cells, it has been demonstrated that the	
	Phrase	
	antioxidant activity increases progressively with increasing chain length up to a critical point, beyond which the activity of the compounds dramatically decreases.	
8	8 Taking into account this nonlinear phenomenon, also known as cut-off effect, antioxidant drug designers now have to seek the critical chain length to synthesize the optimal drug in a rational manner.	
9	9 Here, we briefly presented three putative mechanisms of action to try to account for the cut-off effect.	

Figure C.5: Manual annotation of the abstract PMID: 22884864.

Figure C.6 shows the events automatically extracted from the abstract using DeepEventMine.

1	Planned process How to boost antioxidants by lipophilization?
3	Covalent modification of antioxidants through lipophilization is an important field of research aiming at developing antioxidants with improved efficacy.
4	However, due to insufficient knowledge on how hydrophobicity affects antioxidant activity, lipophilization strategies have been largely based on empirism.
5	Often, the resulting lipophilized antioxidants were not optimal.
6	Here we described how the body of knowledge regarding hydrophobicity has been dramatically redefined as unexpected results were recently published.
7	(Planned/ Th Cell) Using a broad range of lipophilized antioxidants assessed in dispersed lipids models and outtured cells, it has been demonstrated that the antioxidant activity increases progressively with increasing chain length up to a
	critical point, beyond which the activity of the compounds dramatically decreases.
8	a Taking into account this nonlinear phenomenon, also known as cut-off effect, antioxidant drug designers now have to seek the critical chain length to synthesize the optimal drug in a rational manner.
g	Here, we briefly presented three putative mechanisms of action to try to account for the cut-off effect.

Figure C.6: Automatic event extraction with DeepEventMine (PMID: 22884864).

Figure C.7 shows the events automatically extracted from the abstract using SciBERT.

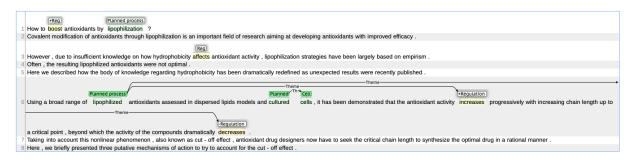


Figure C.7: Automatic event extraction with SciBERT (PMID: 22884864).

Figure C.8 shows the events automatically extracted from the abstract using SciBERT- $KG_{tr,r,ar}$.

+Reg Planned process 1 How to boost antioxidants by liopohilization ?
2 Covalent modification of antioxidants through lipophilization is an important field of research aiming at developing antioxidants with improved efficacy.
[293]
3 However, due to insufficient knowledge on how hydrophobicity affects antioxidant activity, lipophilization strategies have been largely based on empirism.
4 Often , the resulting lipophilized antioxidants were not optimal .
5 Here we described how the body of knowledge regarding hydrophobicity has been dramatically redefined as unexpected results were recently published .
6 Using a broad range of lipophilized antioxidants assessed in dispersed lipids models and cultured cells , it has been demonstrated that the antioxidant activity increases progressively with increasing chain length up to
executation a critical point , beyond which the activity of the compounds dramatically decreases .
7 Taking into account this nonlinear phenomenon, also known as cut - off effect, antioxidant drug designers now have to seek the critical chain length to synthesize the optimal drug in a rational manner.
8 Here, we briefly presented three putative mechanisms of action to try to account for the cut - off effect.

Figure C.8: Automatic event extraction with SciBERT- $KG_{tr,r,ar}$ (ours) (PMID: 22884864).

C.3 PMID: 31374144

Figure C.9 shows the abstract with the keywords and phrases manually highlighted by the experts.

Entity	Entity	Phrase	(Entity)
1 Epigallocatechin-3-Gallate Attenuates Microglial Inflammati	on and Neurotoxicity by Suppressing the	e Activation of Canonical and Noncanonical I	ntiammasome via TLR4/NF-KB Pathway.
	Entity		
In this study, it has been investigated whether the neuropression of the study o	tective efficacy of epigallocatechin-3-ga	llate (EGCG) is mediated by inhibition of car	nonical and noncanonical inflammasome activation via
Entity	se Entity		
toll-like receptor 4 (TLR4)/NF-κB pathway both in LPS+Aβ-	nduced microglia in vitro and in APP/PS	51 mice in vivo.	
In BV2 cells, EGCG inhibits the expressions of Iba-1, cleav	ed IL-1β, and cleaved IL-18 induced by	LPS+Aβ.	
		Phrase	
5 Then, the supernatants are used to treat SH-SY5Y cells, a	nd EGCG treatment significantly recover	rs the neurotoxicity from LPS+Aβ-induced mi	croglial conditioned media.
	Phrase		
6 Subsequently, it has been found that EGCG reduces the m	icroglial expressions of caspase-1 p20,	NLRP3, and caspase-11 p26.	
7 Furthermore, the expression levels of Toll-like receptor 4 (LR4), p-IKK/IKK, and p-NF-kB/NF-kB w	ere decreased after EGCG treatment.	
As expected, when a caspase-1 specific inhibitor Z-YVAD-	MK, and an IKK and caspase-11 inhibi	tor wedelolactone are used for blocking, Z-Y	VAD-FMK and wedelolactone exacerbate the inhibitory efficacy than using EGCG
alone.			
	Phrase		
Finally, consistent with the results obtained in BV2 cells, E	GCG treatment reduces microglial inflam	mation and neurotoxicity by suppressing the	activation of canonical NLRP3 and noncanonical caspase-11-dependent
inflammasome via TLR4/NF-κB pathway in LPS+Aβ-induce			
Phrase	Phrase		
EGCG attenuates microglial inflammation and neurotoxicity	by inhibition of canonical NLRP3 and n	oncanonical caspase-11-dependent inflamma	asome activation via TLR4/NF-ĸB pathway.

Figure C.9: Manual annotation of the abstract $\texttt{PMID}\colon$ 31374144.

Figure C.10 shows the events automatically extracted from the abstract using DeepEventMine.

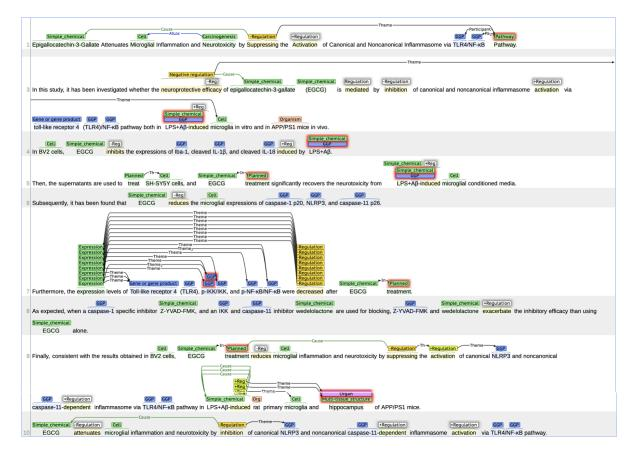


Figure C.10: Automatic event extraction with DeepEventMine (PMID: 31374144).

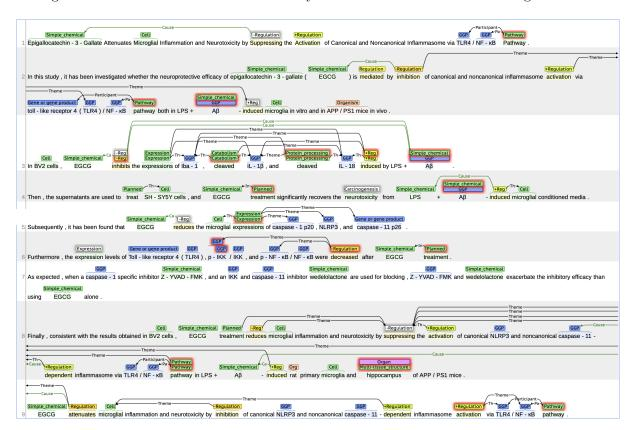


Figure C.11 shows the events automatically extracted from the abstract using SciBERT.

Figure C.11: Automatic event extraction with SciBERT (PMID: 31374144).

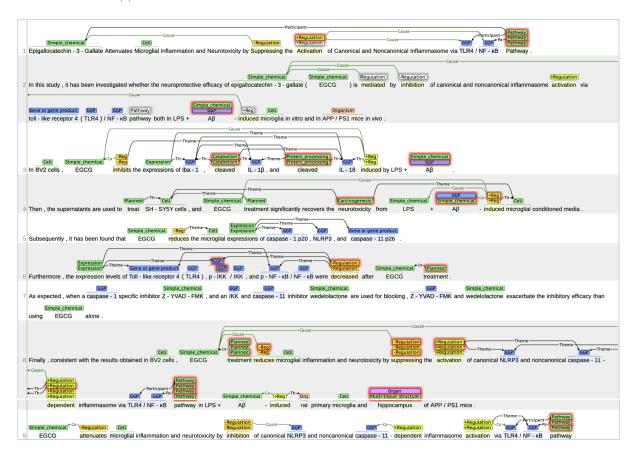


Figure C.12 shows the events automatically extracted from the abstract using SciBERT- $KG_{tr,r,ar}$.

Figure C.12: Automatic event extraction with SciBERT- $KG_{tr,r,ar}$ (ours) (PMID: 31374144).

C.4 PMID: 22610280

Figure C.13 shows the abstract with the keywords and phrases manually highlighted by the experts.

1	Entry Entry Perase 1 Peroxiredoxin family proteins are key initiators of post-ischemic inflammation in the brain.
-	[Ptrase] 3 Post-ischemic inflammation is an essential step in the progression of brain ischemia-reperfusion injury.
4	4 However, the mechanism that activates infiltrating macrophages in the ischemic brain remains to be clarified.
	Entity Entity
Ę	Fere we demonstrate that peroxiredoxin (Prx) family proteins released extracellularly from necrotic brain cells induce expression of inflammatory cytokines including interleukin-23 in macrophages through activation of Toll-like receptor 2 (TLR2) and TLR4, thereby promoting neural cell death, even though intracellular Prxs have been shown to be neuroprotective.
6	Phrase Phrase Phrase For extracellular release of Prxs in the ischemic core occurred 12 h after stroke onset, and neutralization of extracellular Prxs with antibodies suppressed inflammatory cytokine expression and infarct volume growth.
1	Entity 7 In contrast, high mobility group box 1 (HMGB1), a well-known damage-associated molecular pattern molecule, was released before Prx and had a limited role in post-ischemic macrophage activation.
8	Entry Phrase We thus propose that extracellular Prxs are previously unknown danger signals in the ischemic brain and that its blocking agents are potent neuroprotective tools.

Figure C.13: Manual annotation of the abstract PMID: 22610280.

Figure C.14 shows the events automatically extracted from the abstract using DeepEventMine.




Figure C.14: Automatic event extraction with DeepEventMine (PMID: 22610280).

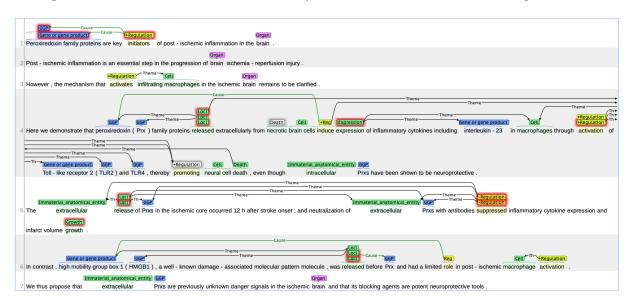


Figure C.15 shows the events automatically extracted from the abstract using SciBERT.

Figure C.15: Automatic event extraction with SciBERT (PMID: 22610280).

Figure C.16 shows the events automatically extracted from the abstract using SciBERT- $KG_{tr,r,ar}$.

Gene product Cause Regulation Organ 1 Peroxiredoxin family proteins are key initiators of post - ischemic inflammation in the brain . Organ
Organ 2 Post - ischemic inflammation is an essential step in the progression of brain ischemia - reperfusion injury .
Begulation/ Theme Ticell Organ 3 However , the mechanism that activates infiltrating macrophages in the ischemic brain remains to be clarified .
4 Here we demonstrate that peroxiredoxin (Prx) family proteins released extracellularly from necroic brain cells induce expression of inflammatory cytokines including interleukin - 23 in macrophages through activation of
Toll - like receptor 2 (TLR2) and TLR4, thereby promoting neural cell death, even though intracellular Prxs have been shown to be neuroprotective .
Theme
Gene argene product Gene G
7 We thus propose that extracellular Prxs are previously unknown danger signals in the ischemic brain and that its blocking agents are potent neuroprotective tools .

Figure C.16: Automatic event extraction with SciBERT- $KG_{tr,r,ar}$ (ours) (PMID: 22610280).

C.5 PMID: 26986801

Figure C.17 shows the abstract with the keywords and phrases manually highlighted by the experts.

1	Entity En
~	Formulation of antioxidant agents is still a challenge that limits their application in the biomedical field.
	Prrase
4	Pentablock copolymers obtained through modification of two common PEO-PPO-PEO copolymers (Pluronic F127 and F68) with poly(e-carprolactone) (PCL) were evaluated regarding their capability to form
	Prirase
	nanocarriers suitable for gallic acid, methyl gallate, and ethyl gallate.
ų,	5 Applying a dialysis method, PCL/F127/PCL and PCL/F68/PCL self-assembled into spherical micelles in 0.9% NaCl aqueous solution but notably differed in critical micellar concentration (CMC), micelle core hydrophobicity, and
	micelle size, as evidenced by pyrene fluorescence, transmission electron microscopy, and dynamic light scattering.
	Phrase Phrase
6	Cytotoxicity studies showed that the copolymers were safe at concentrations well above the CMC.
	(Phrase)
1	7 Transfer of gallic acid and derivatives from aqueous medium to the micelle phase was characterized in terms of distribution constant and free energy of transference, which were shown to be strongly dependent on the
	hydrophobicity of the gallate derivatives and the length of PCL in the pentablock copolymer.
8	Antioxidant activity of gallates was challenged against DPPH previously loaded in PCL/F127/PCL and PCL/F68/PCL micelles.
ş	The more the hydrophobicity of the gallate derivative, the greater the capability to enter in the micelle and to consume free radicals.
	Prose
10	in vitro release studies of gallic acid, methyl gallate, and ethyl gallate from the pentablock copolymer micelles also evidenced the influence of the hydrophobicity of both the gallate derivative and the micelle core on release rate,
	recording a variety of release patterns.
11	Overall, PCL/F127/PCL and PCL/F68/PCL appear as suitable nanocarriers of potent antioxidant agents in a wide range of polarities, which may be useful for diverse therapeutic applications.

Figure C.17: Manual annotation of the abstract PMID: 26986801.

Figure C.18 shows the events automatically extracted from the abstract using DeepEventMine.

1	Planned process - Simple chemical Encapsulation of Antioxidant - Gallate Derivatives in Biocompatible Poly(s-caprolactone)-b-Pluronic-b-Poly(s-caprolactone) Micelles.
3	Formulation of antioxidant agents is still a challenge that limits their application in the biomedical field.
4	Planed process] Pentablock copolymers obtained through modification of two common PEO-PPO-PEO copolymers (Pluronic F127 and F68) with poly(ε-carprolactone) (PCL) were evaluated regarding their capability to form nanocarriers
	Simple_chemical Simple_chemical Simple_chemical Simple_chemical suitable for gallic acid, methyl gallate, and ethyl gallate.
	Simple chemical GCP Simple chemical GCP GCP GCP
5	Applying a dialysis method, PCL/F127/PCL and PCL/F68/PCL self-assembled into spherical micelles in 0.9% NaCl aqueous solution but notably differed in critical micellar concentration (CMC), micelle core
	hydrophobicity, and micelle size, as evidenced by pyreme fluorescence, transmission electron microscopy, and dynamic light scattering.
G	Ingraphicality and increases, as evidenced by gyrene incorescence, datastinasion election incluscopy, and dynamic light scattering. Cytotoxicity studies showed that the copolymers were safe at concentrations well above the CMC.
0	
7	Simple_chemical Simple_chemical Simple_chemical Transfer of gallic acid and derivatives from aqueous medium to the micelle phase was characterized in terms of distribution constant and free energy of transference, which were shown to be strongly dependent on the
	Simple_chemical Simple_chemical
	hydrophobicity of the gallate derivatives and the length of PCL in the pentablock copolymer.
8	Instrument, Simple_chemical Simple_chemical Simple_chemical Simple_chemical Antioxidant activity of gallates was challenged against DPPH previously loaded in PCL/F127/PCL and PCL/F68/PCL micelles.
g	Simple chemical Loci Simple chemical The more the hydrophobicity of the gallate derivative, the greater the capability to enter in the micelle and to consume free radicals. free radicals.
	Loci Theme Theme Simple_chemical Simple_chemical Simple_chemical
10	In vitro release studies of gallic acid, methyl gallate, and ethyl gallate from the pentablock copolymer micelles also evidenced the influence of the hydrophobicity of both the gallate derivative and the micelle core on
	Loct Loct release rate, recording a variety of release patterns.
	(033) (033) (033)
11	Vorenil, PCUFT2/PCL and PCUF64/PCL appear as suitable nanocarriers of potent antioxidant agents in a wide range of polarities, which may be useful for diverse therapeutic applications.

Figure C.18: Automatic event extraction with DeepEventMine (PMID: 26986801).

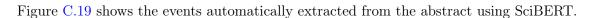




Figure C.19: Automatic event extraction with SciBERT (PMID: 26986801).

Figure C.20 shows the events automatically extracted from the abstract using SciBERT- $KG_{tr,r,ar}$.



Figure C.20: Automatic event extraction with SciBERT- $KG_{tr,r,ar}$ (ours) (PMID: 26986801).

Résumé étendu

Une partie significative de la connaissance biomédicale mondiale est documentée sous forme de texte en langage naturel, allant des publications scientifiques et des rapports médicaux aux dossiers de santé électroniques et à la littérature biomédicale. Ces documents contenant des connaissances biomédicales sont en constante croissance, ce qui rend difficile de les lire à la même vitesse à laquelle ils sont produits. Par conséquent, une grande partie de cette information reste stagnante dans les détails du texte qui ne sont pas exploitables pour une analyse ou une application ultérieure. Utiliser efficacement cette information dans son format non structuré représente un défi majeur. Les techniques de Traitement Automatique des Langues (TAL, NLP en anglais) offrent des outils puissants et des méthodologies pour libérer le potentiel de cette connaissance textuelle en la transformant en un format structuré adapté à la manipulation et à l'analyse par ordinateur. Ce processus, connu sous le nom d'extraction d'informations, joue un rôle crucial dans la conversion de texte non structuré en connaissances exploitables.

Les techniques d'extraction d'informations permettent aux chercheurs et aux experts du domaine d'extraire des connaissances structurées à partir de textes biomédicaux, les rendant disponibles pour diverses analyses computationnelles, découvertes de connaissances et systèmes de support à la décision. En identifiant et extrayant automatiquement des informations pertinentes telles que les entités biomédicales et leurs relations, ces techniques peuvent être mises en œuvre à des fins avancées d'exploration de données, de recherche sémantique, de découverte basée sur la littérature, de support à la décision clinique et de découverte de médicaments.

Formellement, ces techniques d'extraction d'informations sont la Reconnaissance d'Entités Nommées (NER en anglais), l'Extraction de Relations (RE, en anglais) et l'Extraction d'Événements (EE, en anglais). Le NER implique l'analyse de texte non structuré pour identifier les entités pour la normalisation des termes et la classification en catégories prédéfinies, par exemple, noms propres, organisations, dates et lieux. Ces catégories peuvent être liées à un domaine spécifique, par exemple, la Figure 21 montre une phrase annotée avec deux entités nommées du domaine biomédical, *Simple_chemical* et *Gene_or_gene_product*.

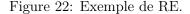
Simple_chemical Gene or gene product Binding of dimemorfan to sigma-1 receptor and its effects.

Figure 21: Exemple de NER.

Lorsque la NER est appliquée au domaine biomédical, les entités sont généralement catégorisées en gènes et protéines, médicaments, effets indésirables, maladies, tissus, organes, voies ou métabolites. Parmi les raisons qui rendent la REN biomédicale difficile, on trouve l'utilisation non standard d'abréviations, les synonymes, les homonymes, les ambiguïtés et les entités composées de plusieurs mots.

La RE est une tâche qui suit généralement la NER et son but est d'identifier quelles entités sont liées les unes aux autres pour trouver des interactions significatives. La Figure 22 montre un exemple où les deux entités nommées reconnues précédemment sont liées avec le type de relation *Agoniste*. Le terme « agoniste » fait référence à une substance qui se lie à un récepteur et l'active pour produire une réponse biologique. Dans ce contexte, si le *dimemorfan* se lie au *sigma-1* receptor et entraîne une réponse ou une activation, cela serait considéré comme un agoniste du sigma-1 receptor.

Simple_chemical ^{Agonist} Gene or gene product Binding of dimemorfan to sigma-1 receptor and its effects.



Par exemple, dans la RE biomédicale, l'identification des interactions entre les protéines permet de construire des réseaux d'interactions protéine-protéine. De la même manière, la localisation des relations gène-maladie peut établir un lien entre l'information moléculaire et phénotypique. Ces réseaux de relations offrent la possibilité d'explorer des connexions qui étaient auparavant inconnues et de les associer à des relations établies. Cependant, l'un des principaux défis de la RE biomédicale est qu'elle perd des détails précieux sur le contexte tout en essayant de maintenir des interactions précises entre les entités biologiquement pertinentes. Cela peut limiter l'utilité pratique des relations extraites. Parmi les détails qui peuvent être perdus en RE, on trouve les sous-relations (par exemple, At Loc, pour faire référence à l'emplacement de l'événement) et la participation conjointe de plus de deux entités qui couvrent des fonctions séparées (par exemple, tandis que gene_1 est la cause de régulation, protein_1 et protein_2 sont affectées par cette régulation) [Perera et al., 2020].

EE est une méthode plus expressive pour capturer des énoncés en langage naturel qui permettent de représenter formellement des processus biologiques, tels que l'étude des mécanismes biomoléculaires ou des changements épigénétiques. La Figure 23 montre un exemple où les deux entités nommées reconnues précédemment sont les arguments de l'événement *Binding*. L'événement est construit à partir du mot déclencheur « Binding ». L'un des arguments, faisant référence à l'entité *Simple_chemical*, joue le rôle de *Theme* (répondant à la question « Qu'est-ce que a été lié?"). L'autre argument, faisant référence à l'entité *Gene_or_gene_product*, joue le rôle du *Site* (réponse à la question « Où s'est produite la liaison ? »)

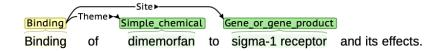


Figure 23: Exemple de EE.

Par conséquent, les structures des événements sont composées de multiples participants ayant un rôle sémantique spécifique, y compris des événements imbriqués et des définitions qui se chevauchent. Tandis que dans le RE, la structure est composée uniquement de la paire de participants qui forme la relation. Actuellement, les événements sont les unités d'information les plus complexes qui peuvent être extraites du texte, car ils sont capables de capturer des relations dynamiques n-aires entre les entités et également entre les événements [Frisoni et al., 2021].

De cette manière, les événements offrent une flexibilité pour interconnecter les entités, permettant de construire une description plus fine en prenant en compte tous les éléments du contexte. Les propriétés dynamiques font des événements l'équivalent le plus proche de l'information extraite directement des humains [Zerva and Ananiadou, 2015]. Par conséquent, le RE permet d'obtenir des interactions exhaustives, interprétables et quantifiables décrivant des connaissances implicites et émergentes qui seraient autrement enfouies dans le texte.

Un événement biomédical est construit à partir d'un déclencheur d'événement et d'un ou plusieurs arguments qui gravitent autour du déclencheur. Les déclencheurs d'événements se réfèrent généralement à des noms ou des verbes exprimant une action, une circonstance ou une éventualité, tandis que les arguments se réfèrent soit à des entités biomédicales, soit à d'autres événements, appelés événements imbriqués.

Pour acquérir ces éléments et construire un événement, la tâche est généralement divisée en trois sous-tâches principales : la détection des déclencheurs d'événements, l'identification des arguments et la construction de l'événement. La détection des déclencheurs d'événements identifie et classe les mots déclencheurs en un ensemble de types prédéfinis de déclencheurs d'événements, tandis que l'identification des arguments identifie et classe les rôles entre les déclencheurs d'événements et leurs arguments respectifs [Shen et al., 2019]. La construction de l'événement fait référence à la désagrégation des arguments qui correspondent au même événement, c'est-à-dire que les événements chevauchants sont fusionnés en un nœud unifié avec son ensemble correspondant d'arêtes sortantes [Björne and Salakoski, 2011].

La détection de déclencheurs d'événements joue un rôle fondamental dans la construction

des événements. En effet, les déclencheurs sont les cibles qui nous permettent de savoir qu'un événement peut exister [Cui et al., 2020]. Cette sous-tâche est généralement considérée comme un problème de classification, où chaque mot doit être classifié dans un ensemble prédéfini de types de déclencheurs. La difficulté de la détection des déclencheurs provient de la sensibilité au domaine ou sous-domaine (le texte peut présenter un langage spécialisé), des formes linguistiques (les déclencheurs peuvent être des mots simples, des expressions multiples, des marqueurs discontinus) et de l'ambiguïté sur la classe de déclencheur (un mot de déclenchement peut être attribué à différentes classes de déclencheurs) [Zerva and Ananiadou, 2015].

L'identification des arguments peut être considérée comme un problème de classification multi-catégories, où la relation dirigée entre un déclencheur et une entité ou un autre événement doit être classée dans un ensemble prédéfini de types de rôles. Lorsque ces arguments sont correctement identifiés, l'événement extrait a le potentiel de fournir un moyen fiable d'améliorer la connaissance du domaine. L'une des principales complexités dans l'identification des arguments est qu'ils peuvent faire partie d'un ou de plusieurs événements (relations un-à-un et un-à-plusieurs), où ils jouent des rôles similaires ou différents.

L'un des principaux défis en ER réside dans l'identification de l'endroit où les événements sont construits dans le texte et comment les classifier, car les événements peuvent appartenir à différentes catégories, assumer différents rôles [Ramponi et al., 2020]. Cela entraîne l'échec de la récupération de certaines informations, les rendant incomplètes ou erronées. Bien que de telles erreurs ne soient pas toujours d'une importance vitale, elles peuvent être extrêmement préjudiciables lorsque l'information est utilisée pour une application biomédicale, car elles peuvent conduire à des affirmations erronées ou non utiles. C'est l'une des principales raisons pour lesquelles le développement et l'amélioration de modèles automatiques d'extraction d'informations biomédicales constituent un enjeu clé dans la recherche scientifique.

Les modèles de langage basés sur les transformateurs ont été largement adoptés pour tenter de réduire les erreurs dans l'EE en raison de leurs réalisations positives en termes de performance pour résoudre différents types de tâches de TAL. BERT [Devlin et al., 2018], qui signifie *Bidirectional Encoder Representations from Transformers*, est un modèle de langage conçu pour pré-entraîner des représentations bidirectionnelles de mots, en tenant compte de la sémantique en considérant à la fois les directions gauche et droite du texte. À partir de cet pré-entraînement, BERT peut être affiné en incluant des couches supplémentaires au-dessus du modèle pour résoudre de nouvelles tâches spécifiques. De plus, plusieurs variantes de BERT spécifiques au domaine ont été développées en étant formées sur de grands corpus avec le même contexte, comme le domaine biomédical. Cependant, comme l'apprentissage des modèles est limité au sous-domaine dans lequel ils ont été formés, ils présentent des limitations de performance lorsqu'on les utilise dans différents sous-domaines biomédicaux.

Pour améliorer l'intégration de la connaissance du domaine, des modèles de graphe de

connaissances (KGs) ont été mis en œuvre conjointement avec des modèles de langage pour différentes tâches d'information dans le domaine biomédical [Huang et al., 2020, Yang et al., 2020, Dasgupta et al., 2021, Roy and Pan, 2021, Milošević and Thielemann, 2023].

Les KG biomédicaux sont une ressource d'intégration d'une ou plusieurs sources d'informations (souvent des ensembles de données soigneusement élaborés manuellement) dans un graphe, où les entités biomédicales sont représentées par des nœuds et les relations entre elles par des arêtes [Nicholson and Greene, 2020]. Les modèles de KG intègrent les nœuds et les arêtes dans un espace vectoriel de faible dimension, appelé embeddings, tout en préservant la structure du graphe de connaissances et son information sémantique. Cet espace vectoriel joue un rôle essentiel dans l'augmentation automatisée du KG. Ce processus implique la prédiction de connexions manquantes entre les nœuds, communément appelée tâche de prédiction de liens. En exploitant l'information sémantique encodée dans les embeddings, le système peut déduire et incorporer de nouvelles relations, améliorant ainsi la globalité et l'utilité du graphe. L'objectif de la prédiction de liens est d'inférer de nouvelles relations entre les entités, basées sur les relations précédemment apprises à partir du graphe. Ainsi, avec les nouvelles connexions trouvées, de nouvelles informations sont intégrées dans le graphe et la connaissance est enrichie.

6 Proposition et contributions

Dans cette thèse, nous commençons par analyser les performances de cinq modèles de langage transformateur préalablement entraînés pour déterminer s'ils permettent l'identification de déclencheurs dans différents sous-domaines biomédicaux. Ensuite, nous enrichissons l'information sémantique du modèle offrant les meilleures performances avec des plongements de KG pour évaluer si l'intégration de ces plongements améliore la capacité du modèle à identifier les arguments biomédicaux et leurs rôles. Dans ce but, BERT, BioBERT, SciBERT, PubMedBERT et BioMedRoBERTa sont affinés en utilisant deux classificateurs différents, une couche linéaire et une couche Bi-LSTM (Bidirectional Long-Short Term Memory) pour détecter les déclencheurs d'événements biomédicaux. Ces variantes de BERT sont choisies pour la comparaison car elles partagent la même architecture BERT mais ont été pré-entraînées auparavant avec différentes données dans le domaine biomédical et/ou général, montrant des résultats positifs dans les tâches d'extraction d'informations biomédicales [Lee et al., 2020, Beltagy et al., 2019, Erdengasileng et al., 2022]. Les modèles sont appris en utilisant sept ensembles de données annotées manuellement fusionnés, Cancer Genetics (CG) 2013 [Nédellec et al., 2013], Epigenetics and Post-translational Modifications (EPI) 2011 [Ohta et al., 2011], GENIA 2011 [Kim et al., 2011], GENIA 2013 [Kim et al., 2013], Infectious Diseases (ID) 2011 [Pyysalo et al., 2011], Pathway Curation (PC) 2013 [Nédellec et al., 2013], Multi-Level Event Extraction (MLEE) [Pyysalo et al., 2012]. Ces corpus ont été initialement développés pour la tâche d'extraction d'événements dans différents

sous-domaines biomédicaux. En plus de ces données, deux caractéristiques sont incluses en tant qu'informations lexicales et syntaxiques supplémentaires pour les modèles, les racines et les parties du discours (POS, en anglais), respectivement. Ensuite, un KG est construit à partir des événements biomédicaux contenus dans les corpus biomédicaux et ses plongements de KG sont calculés. Ces plongements sont intégrés dans le modèle de langage transformateur pour classifier les rôles entre les déclencheurs précédemment identifiés et les entités biomédicales et/ou autres déclencheurs, afin de détecter les arguments d'événements.

Les principales contributions de cette thèse sont résumées comme suit :

- Évaluation et comparaison de cinq modèles de langage transformateur basés sur BERT pour la détection des déclencheurs d'événements biomédicaux ;
- Évaluation de l'ajout d'informations lexicales et syntaxiques pour l'affinage des modèles afin d'améliorer la détection d'événements biomédicaux ;
- Proposition d'une nouvelle stratégie pour intégrer les plongements de KGs dans les modèles de langage transformateur pour identifier les arguments d'événements biomédicaux ;
- Analyse empirique de l'impact de la fusion de différents corpus annotés pour détecter les déclencheurs d'événements biomédicaux et identifier les arguments dans différents sous-domaines biomédicaux.

7 Aperçu de la thèse

L'EE biomédicale joue un rôle essentiel pour révéler les connaissances cachées contenues dans de vastes quantités de texte non structuré. Les événements biomédicaux, tels que les interactions gène-protéine, les relations médicament-maladie et les processus moléculaires, renferment des informations cruciales pour comprendre les mécanismes biologiques, identifier les cibles thérapeutiques et faire progresser la médecine de précision. Dans les sections suivantes, nous décrirons différentes techniques d'extraction d'informations et approches de TAL utilisées pour l'EE biomédicale, en mettant particulièrement l'accent sur les modèles transformateurs et leur intégration avec les KGs. En combinant la compréhension contextuelle des modèles transformateurs et la représentation structurée des graphes de connaissances, nous étudions leur capacité à améliorer la précision de l'ER biomédicale et à fournir une représentation globale des connaissances.

• Chapitre 1. L'objectif de ce chapitre est d'explorer les avancées dans l'extraction d'informations biomédicales, y compris l'EE biomédicale, en utilisant des techniques de TAL. Nous décrivons les approches et méthodologies de pointe utilisées dans l'extraction d'informations pour surmonter les défis actuels et extraire des connaissances précieuses à partir de textes biomédicaux.

- Chapitre 2. Ce chapitre décrit les avancées réalisées dans l'EE biomédicale en utilisant des modèles de langage transformateur, y compris BERT et certaines de ses variantes biomédicales. Nous abordons les principes et les méthodologies sous-jacents aux approches basées sur les transformateurs, mettant en lumière les adaptations et les progrès réalisés pour l'ER biomédicale. En examinant les capacités et les limitations des modèles de langage transformateur, nous visons à fournir une compréhension globale de leur application dans l'extraction d'événements biomédicaux à partir de données textuelles non structurées.
- Chapitre 3. Ce chapitre se concentre sur les récents développements dans l'utilisation des KGs pour la découverte de connaissances biomédicales. Nous explorons les principes et les méthodologies suivies dans les graphes de connaissances, ainsi que leurs applications potentielles dans le domaine biomédical. En examinant les capacités et les limitations des KGs, nous visons à fournir une compréhension globale de leur rôle dans l'extraction et l'organisation des connaissances biomédicales à partir de données textuelles non structurées.
- Chapitre 4. Ce chapitre décrit les deux premières contributions de la thèse, où nous comparons les stratégies de pré-entraînement de BERT et de quatre de ses variantes, ainsi que leur impact sur l'extraction d'événements dans différents sous-domaines biomédicaux. Nous analysons et évaluons comment leurs différentes caractéristiques de pré-entraînement, telles que les poids initiaux et les données d'entraînement, peuvent influencer la détection de déclencheurs d'événements biomédicaux. De plus, nous évaluons l'intégration d'informations lexicales et syntaxiques aux modèles pour améliorer la détection des déclencheurs d'événements. À travers cette évaluation, nous avons observé comment le pré-entraînement de ces modèles influence effectivement la détection des déclencheurs, ce qui est un point important à prendre en compte lors du choix du modèle pour cette tâche. De plus, nous avons constaté que l'ajout d'informations supplémentaires n'améliore pas les performances des modèles pour cette tâche.
- Chapitre 5. Dans ce chapitre, nous présentons la troisième contribution, où nous explorons une approche novatrice pour améliorer l'identification des arguments dans différents sousdomaines biomédicaux en utilisant un modèle transformateur enrichi en connaissances de graphe. En fusionnant les plongements issus des modèles transformateurs et des KGs, notre objectif est de découvrir des relations significatives entre les déclencheurs d'événements et leurs arguments correspondants. À travers des expériences et des évaluations détaillées, nous mettons en lumière l'efficacité de cette approche intégrée pour identifier les arguments des événements biomédicaux.

- Chapitre 6 Dans ce chapitre, nous décrivons la quatrième contribution, une évaluation qualitative et quantitative de l'information intégrée dans les plongements calculés avec le modèle transformateur et les KGs. Nous réalisons une analyse de performance de la détection des déclencheurs et de l'identification des arguments en fonction des différents sous-domaines. De plus, nous comparons notre modèle avec des modèles de référence et nous présentons un cas d'utilisation de l'application du modèle dans un texte biomédical.
- Chapitre 7. Dans ce chapitre, nous présentons une étude exploratoire axée sur l'extraction d'événements biomédicaux à partir de textes biomoléculaires. Notre approche consiste à appliquer le modèle proposé, qui combine les plongements d'un modèle transformateur et les KGs, à un ensemble de résumés biomédicaux sélectionnés par une équipe biomoléculaire interdisciplinaire. Cette étude vise à identifier l'application potentielle de notre modèle dans l'automatisation de l'extraction d'événements à partir de textes biomédicaux complexes.

Bibliography

- [Abdulkadhar et al., 2021] Abdulkadhar, S., Bhasuran, B., and Natarajan, J. (2021). Multiscale laplacian graph kernel combined with lexico-syntactic patterns for biomedical event extraction from literature. *Knowledge and Information Systems*, 63:143–173.
- [Akbik and Löser, 2012] Akbik, A. and Löser, A. (2012). Kraken: N-ary facts in open information extraction. In Proceedings of the Joint Workshop on Automatic Knowledge Base Construction and Web-scale Knowledge Extraction (AKBC-WEKEX), pages 52–56.
- [Anaby-Tavor et al., 2020] Anaby-Tavor, A., Carmeli, B., Goldbraich, E., Kantor, A., Kour, G., Shlomov, S., Tepper, N., and Zwerdling, N. (2020). Do not have enough data? deep learning to the rescue! In *Proceedings of the AAAI Conference on Artificial Intelligence*, volume 34, pages 7383–7390.
- [Araujo et al., 2020] Araujo, V., Carvallo, A., Aspillaga, C., and Parra, D. (2020). On adversarial examples for biomedical nlp tasks. *arXiv preprint arXiv:2004.11157*.
- [Beltagy et al., 2019] Beltagy, I., Lo, K., and Cohan, A. (2019). Scibert: A pretrained language model for scientific text. arXiv preprint arXiv:1903.10676.
- [Bengio et al., 2000] Bengio, Y., Ducharme, R., and Vincent, P. (2000). A neural probabilistic language model. Advances in neural information processing systems, 13.
- [Bhasuran and Natarajan, 2018] Bhasuran, B. and Natarajan, J. (2018). Automatic extraction of gene-disease associations from literature using joint ensemble learning. *PloS one*, 13(7):e0200699.
- [Bhutani et al., 2016] Bhutani, N., Jagadish, H., and Radev, D. (2016). Nested propositions in open information extraction. In *Proceedings of the 2016 Conference on Empirical Methods in Natural Language Processing*, pages 55–64.
- [Björne and Salakoski, 2011] Björne, J. and Salakoski, T. (2011). Generalizing biomedical event extraction. In *Proceedings of BioNLP Shared Task 2011 Workshop*, pages 183–191.

- [Björne and Salakoski, 2013] Björne, J. and Salakoski, T. (2013). Tees 2.1: Automated annotation scheme learning in the bionlp 2013 shared task. In *Proceedings of the BioNLP shared task 2013* workshop, pages 16–25.
- [Björne and Salakoski, 2018] Björne, J. and Salakoski, T. (2018). Biomedical event extraction using convolutional neural networks and dependency parsing. In *Proceedings of the BioNLP* 2018 workshop, pages 98–108.
- [Bojanowski et al., 2017] Bojanowski, P., Grave, E., Joulin, A., and Mikolov, T. (2017). Enriching word vectors with subword information. *Transactions of the Association for Computational Linguistics*, 5:135–146.
- [Bordes et al., 2014] Bordes, A., Glorot, X., Weston, J., and Bengio, Y. (2014). A semantic matching energy function for learning with multi-relational data: Application to word-sense disambiguation. *Machine Learning*, 94:233–259.
- [Bordes et al., 2013] Bordes, A., Usunier, N., Garcia-Duran, A., Weston, J., and Yakhnenko, O. (2013). Translating embeddings for modeling multi-relational data. Advances in neural information processing systems, 26.
- [Braud and Denis, 2015] Braud, C. and Denis, P. (2015). Comparing word representations for implicit discourse relation classification. In Proceedings of the 2015 Conference on Empirical Methods in Natural Language Processing, pages 2201–2211.
- [Bundschus et al., 2008] Bundschus, M., Dejori, M., Stetter, M., Tresp, V., and Kriegel, H.-P. (2008). Extraction of semantic biomedical relations from text using conditional random fields. BMC bioinformatics, 9(1):1–14.
- [Campos et al., 2012] Campos, D., Matos, S., and Oliveira, J. L. (2012). Biomedical named entity recognition: a survey of machine-learning tools. *Theory and Applications for Advanced Text Mining*, 11:175–195.
- [Campos et al., 2013] Campos, D., Matos, S., and Oliveira, J. L. (2013). Gimli: open source and high-performance biomedical name recognition. *BMC bioinformatics*, 14(1):1–14.
- [Chen et al., 2008] Chen, E. S., Hripcsak, G., Xu, H., Markatou, M., and Friedman, C. (2008). Automated acquisition of disease-drug knowledge from biomedical and clinical documents: an initial study. *Journal of the American Medical Informatics Association*, 15(1):87–98.
- [Chen et al., 2022a] Chen, Q., Allot, A., Leaman, R., Islamaj, R., Du, J., Fang, L., Wang, K., Xu, S., Zhang, Y., Bagherzadeh, P., et al. (2022a). Multi-label classification for biomedical literature: an overview of the biocreative vii litcovid track for covid-19 literature topic annotations. *Database*, 2022.

- [Chen, 2021] Chen, Y. (2021). A transfer learning model with multi-source domains for biomedical event trigger extraction. *BMC genomics*, 22(1):1–18.
- [Chen et al., 2022b] Chen, Z., Peng, B., Ioannidis, V. N., Li, M., Karypis, G., and Ning, X. (2022b). A knowledge graph of clinical trials (ctkg). *Scientific reports*, 12(1):4724.
- [Cheng et al., 2008] Cheng, D., Knox, C., Young, N., Stothard, P., Damaraju, S., and Wishart, D. S. (2008). Polysearch: a web-based text mining system for extracting relationships between human diseases, genes, mutations, drugs and metabolites. *Nucleic acids research*, 36(suppl 2):W399–W405.
- [Cui et al., 2020] Cui, S., Yu, B., Liu, T., Zhang, Z., Wang, X., and Shi, J. (2020). Event detection with relation-aware graph convolutional neural networks. *arXiv e-prints*, pages arXiv–2002.
- [Dai et al., 2015] Dai, W., Liu, X., Gao, Y., Chen, L., Song, J., Chen, D., Gao, K., Jiang, Y., Yang, Y., Chen, J., et al. (2015). Matrix factorization-based prediction of novel drug indications by integrating genomic space. *Computational and mathematical methods in medicine*, 2015.
- [Dasgupta et al., 2021] Dasgupta, S., Jayagopal, A., Hong, A. L. J., Mariappan, R., Rajan, V., et al. (2021). Adverse drug event prediction using noisy literature-derived knowledge graphs: algorithm development and validation. *JMIR Medical Informatics*, 9(10):e32730.
- [de Vroe et al., 2021] de Vroe, S. B., Guillou, L., Stanojević, M., McKenna, N., and Steedman, M. (2021). Modality and negation in event extraction. arXiv preprint arXiv:2109.09393.
- [Dettmers et al., 2018] Dettmers, T., Minervini, P., Stenetorp, P., and Riedel, S. (2018). Convolutional 2d knowledge graph embeddings. In *Proceedings of the AAAI conference on artificial intelligence*, volume 32.
- [Devlin et al., 2018] Devlin, J., Chang, M.-W., Lee, K., and Toutanova, K. (2018). Bert: Pre-training of deep bidirectional transformers for language understanding. *arXiv preprint arXiv:1810.04805*.
- [Dong et al., 2014] Dong, X., Gabrilovich, E., Heitz, G., Horn, W., Lao, N., Murphy, K., Strohmann, T., Sun, S., and Zhang, W. (2014). Knowledge vault: A web-scale approach to probabilistic knowledge fusion. In *Proceedings of the 20th ACM SIGKDD international* conference on Knowledge discovery and data mining, pages 601–610.
- [Duan et al., 2017] Duan, S., He, R., and Zhao, W. (2017). Exploiting document level information to improve event detection via recurrent neural networks. In *Proceedings of the Eighth International Joint Conference on Natural Language Processing (Volume 1: Long Papers)*, pages 352–361.

- [Eftimov et al., 2017] Eftimov, T., Koroušić Seljak, B., and Korošec, P. (2017). A rule-based named-entity recognition method for knowledge extraction of evidence-based dietary recommendations. *PloS one*, 12(6):e0179488.
- [El-allaly et al., 2021] El-allaly, E.-d., Sarrouti, M., En-Nahnahi, N., and El Alaoui, S. O. (2021). Mttlade: A multi-task transfer learning-based method for adverse drug events extraction. Information Processing & Management, 58(3):102473.
- [Emmert-Streib et al., 2020] Emmert-Streib, F., Yang, Z., Feng, H., Tripathi, S., and Dehmer, M. (2020). An introductory review of deep learning for prediction models with big data. *Frontiers* in Artificial Intelligence, 3:4.
- [Erdengasileng et al., 2022] Erdengasileng, A., Han, Q., Zhao, T., Tian, S., Sui, X., Li, K., Wang, W., Wang, J., Hu, T., Pan, F., et al. (2022). Pre-trained models, data augmentation, and ensemble learning for biomedical information extraction and document classification. *Database*, 2022.
- [Fan et al., 2014] Fan, M., Zhou, Q., Chang, E., and Zheng, F. (2014). Transition-based knowledge graph embedding with relational mapping properties. In *Proceedings of the 28th Pacific Asia* conference on language, information and computing, pages 328–337.
- [Fei et al., 2021] Fei, H., Ren, Y., Zhang, Y., Ji, D., and Liang, X. (2021). Enriching contextualized language model from knowledge graph for biomedical information extraction. *Briefings in bioinformatics*, 22(3):bbaa110.
- [Feng et al., 2016] Feng, J., Huang, M., Wang, M., Zhou, M., Hao, Y., and Zhu, X. (2016). Knowledge graph embedding by flexible translation. In *Fifteenth International Conference on the Principles of Knowledge Representation and Reasoning*.
- [Feng et al., 2020] Feng, S. Y., Gangal, V., Kang, D., Mitamura, T., and Hovy, E. (2020). Genaug: Data augmentation for finetuning text generators. arXiv preprint arXiv:2010.01794.
- [Feng et al., 2019] Feng, S. Y., Li, A. W., and Hoey, J. (2019). Keep calm and switch on! preserving sentiment and fluency in semantic text exchange. arXiv preprint arXiv:1909.00088.
- [Frisoni et al., 2021] Frisoni, G., Moro, G., and Carbonaro, A. (2021). A survey on event extraction for natural language understanding: Riding the biomedical literature wave. *IEEE Access*, 9:160721–160757.
- [Fundel et al., 2007] Fundel, K., Küffner, R., and Zimmer, R. (2007). Relex—relation extraction using dependency parse trees. *Bioinformatics*, 23(3):365–371.

- [Furrer et al., 2019] Furrer, L., Jancso, A., Colic, N., and Rinaldi, F. (2019). Oger++: hybrid multi-type entity recognition. *Journal of cheminformatics*, 11(1):1–10.
- [Gaizauskas et al., 2003] Gaizauskas, R., Demetriou, G., Artymiuk, P. J., and Willett, P. (2003). Protein structures and information extraction from biological texts: the pasta system. *Bioin-formatics*, 19(1):135–143.
- [Gao et al., 2023] Gao, J., Zhao, H., Yu, C., and Xu, R. (2023). Exploring the feasibility of chatgpt for event extraction. arXiv preprint arXiv:2303.03836.
- [Gerner et al., 2010] Gerner, M., Nenadic, G., and Bergman, C. M. (2010). Linnaeus: a species name identification system for biomedical literature. *BMC bioinformatics*, 11(1):1–17.
- [Giorgi and Bader, 2020] Giorgi, J. M. and Bader, G. D. (2020). Towards reliable named entity recognition in the biomedical domain. *Bioinformatics*, 36(1):280–286.
- [Gopalakrishnan et al., 2019] Gopalakrishnan, V., Jha, K., Jin, W., and Zhang, A. (2019). A survey on literature based discovery approaches in biomedical domain. *Journal of biomedical informatics*, 93:103141.
- [Gridach, 2017] Gridach, M. (2017). Character-level neural network for biomedical named entity recognition. *Journal of biomedical informatics*, 70:85–91.
- [Gu et al., 2021] Gu, Y., Tinn, R., Cheng, H., Lucas, M., Usuyama, N., Liu, X., Naumann, T., Gao, J., and Poon, H. (2021). Domain-specific language model pretraining for biomedical natural language processing. ACM Transactions on Computing for Healthcare (HEALTH), 3(1):1–23.
- [Gururangan et al., 2020] Gururangan, S., Marasović, A., Swayamdipta, S., Lo, K., Beltagy, I., Downey, D., and Smith, N. A. (2020). Don't stop pretraining: Adapt language models to domains and tasks. In *Proceedings of ACL*.
- [Habibi et al., 2017] Habibi, M., Weber, L., Neves, M., Wiegandt, D. L., and Leser, U. (2017). Deep learning with word embeddings improves biomedical named entity recognition. *Bioinfor-matics*, 33(14):i37–i48.
- [He et al., 2021] He, X., Ren, Y., Tai, P., and Shi, H. (2021). A two-stage biomedical event trigger detection method based on hybrid neural network and sentence embeddings. *IEEE Access*, 9:81926–81935.
- [Hong et al., 2020] Hong, L., Lin, J., Li, S., Wan, F., Yang, H., Jiang, T., Zhao, D., and Zeng, J. (2020). A novel machine learning framework for automated biomedical relation extraction from large-scale literature repositories. *Nature Machine Intelligence*, 2(6):347–355.

- [Hsieh et al., 2017] Hsieh, Y.-L., Chang, Y.-C., Chang, N.-W., and Hsu, W.-L. (2017). Identifying protein-protein interactions in biomedical literature using recurrent neural networks with long short-term memory. In *Proceedings of the eighth international joint conference on natural language processing (volume 2: short papers)*, pages 240–245.
- [Hua and Quan, 2016] Hua, L. and Quan, C. (2016). A shortest dependency path based convolutional neural network for protein-protein relation extraction. *BioMed research international*, 2016.
- [Huang et al., 2020] Huang, K.-H., Yang, M., and Peng, N. (2020). Biomedical event extraction with hierarchical knowledge graphs. *arXiv preprint arXiv:2009.09335*.
- [Islam et al., 2021] Islam, M. K., Aridhi, S., and Smaïl-Tabbone, M. (2021). Simple negative sampling for link prediction in knowledge graphs. In *International Conference on Complex Networks and Their Applications*, pages 549–562. Springer.
- [Jagannatha and Yu, 2016] Jagannatha, A. N. and Yu, H. (2016). Bidirectional rnn for medical event detection in electronic health records. In *Proceedings of the conference. Association for Computational Linguistics. North American Chapter. Meeting*, volume 2016, page 473. NIH Public Access.
- [Jensen et al., 2014] Jensen, K., Panagiotou, G., and Kouskoumvekaki, I. (2014). Integrated text mining and chemoinformatics analysis associates diet to health benefit at molecular level. *PLoS* computational biology, 10(1):e1003432.
- [Jettakul et al., 2019] Jettakul, A., Wichadakul, D., and Vateekul, P. (2019). Relation extraction between bacteria and biotopes from biomedical texts with attention mechanisms and domainspecific contextual representations. *BMC bioinformatics*, 20:1–17.
- [Ji et al., 2015] Ji, G., He, S., Xu, L., Liu, K., and Zhao, J. (2015). Knowledge graph embedding via dynamic mapping matrix. In Proceedings of the 53rd annual meeting of the association for computational linguistics and the 7th international joint conference on natural language processing (volume 1: Long papers), pages 687–696.
- [Jivani et al., 2011] Jivani, A. G. et al. (2011). A comparative study of stemming algorithms. Int. J. Comp. Tech. Appl, 2(6):1930–1938.
- [Joshi et al., 2020] Joshi, M., Chen, D., Liu, Y., Weld, D. S., Zettlemoyer, L., and Levy, O. (2020). Spanbert: Improving pre-training by representing and predicting spans. *Transactions* of the Association for Computational Linguistics, 8:64–77.

- [Kalyan et al., 2022] Kalyan, K. S., Rajasekharan, A., and Sangeetha, S. (2022). Ammu: a survey of transformer-based biomedical pretrained language models. *Journal of biomedical informatics*, 126:103982.
- [Kazemi and Poole, 2018] Kazemi, S. M. and Poole, D. (2018). Simple embedding for link prediction in knowledge graphs. Advances in neural information processing systems, 31.
- [Khalid et al., 2021] Khalid, U., Beg, M. O., and Arshad, M. U. (2021). Rubert: A bilingual roman urdu bert using cross lingual transfer learning. *arXiv preprint arXiv:2102.11278*.
- [Kim et al., 2011] Kim, J.-D., Wang, Y., Takagi, T., and Yonezawa, A. (2011). Overview of genia event task in bionlp shared task 2011. In *Proceedings of BioNLP shared task 2011 workshop*, pages 7–15.
- [Kim et al., 2013] Kim, J.-D., Wang, Y., and Yasunori, Y. (2013). The genia event extraction shared task, 2013 edition-overview. In *Proceedings of the BioNLP Shared Task 2013 Workshop*, pages 8–15.
- [Kim et al., 2016] Kim, Y., Jernite, Y., Sontag, D., and Rush, A. (2016). Character-aware neural language models. In Proceedings of the AAAI conference on artificial intelligence, volume 30.
- [Kipf and Welling, 2016] Kipf, T. N. and Welling, M. (2016). Semi-supervised classification with graph convolutional networks. *arXiv preprint arXiv:1609.02907*.
- [Koroteev, 2021] Koroteev, M. (2021). Bert: a review of applications in natural language processing and understanding. arXiv preprint arXiv:2103.11943.
- [Kristiadi et al., 2019] Kristiadi, A., Khan, M. A., Lukovnikov, D., Lehmann, J., and Fischer, A. (2019). Incorporating literals into knowledge graph embeddings. In *International Semantic Web Conference*, pages 347–363. Springer.
- [Kumar et al., 2020] Kumar, V., Choudhary, A., and Cho, E. (2020). Data augmentation using pre-trained transformer models. *arXiv preprint arXiv:2003.02245*.
- [Lafferty et al., 2001] Lafferty, J., McCallum, A., and Pereira, F. C. (2001). Conditional random fields: Probabilistic models for segmenting and labeling sequence data.
- [Lai et al., 2021] Lai, T., Ji, H., Zhai, C., and Tran, Q. H. (2021). Joint biomedical entity and relation extraction with knowledge-enhanced collective inference. arXiv preprint arXiv:2105.13456.
- [Leaman and Gonzalez, 2008] Leaman, R. and Gonzalez, G. (2008). Banner: an executable survey of advances in biomedical named entity recognition. In *Biocomputing 2008*, pages 652–663. World Scientific.

- [Leaman et al., 2013] Leaman, R., Islamaj Doğan, R., and Lu, Z. (2013). Dnorm: disease name normalization with pairwise learning to rank. *Bioinformatics*, 29(22):2909–2917.
- [LeCun et al., 2015] LeCun, Y., Bengio, Y., and Hinton, G. (2015). Deep learning. *nature*, 521(7553):436–444.
- [Lee et al., 2020] Lee, J., Yoon, W., Kim, S., Kim, D., Kim, S., So, C. H., and Kang, J. (2020). Biobert: a pre-trained biomedical language representation model for biomedical text mining. *Bioinformatics*, 36(4):1234–1240.
- [Levy and Goldberg, 2014] Levy, O. and Goldberg, Y. (2014). Dependency-based word embeddings. In Proceedings of the 52nd Annual Meeting of the Association for Computational Linguistics (Volume 2: Short Papers), pages 302–308.
- [Lewis et al., 2019] Lewis, M., Liu, Y., Goyal, N., Ghazvininejad, M., Mohamed, A., Levy, O., Stoyanov, V., and Zettlemoyer, L. (2019). Bart: Denoising sequence-to-sequence pre-training for natural language generation, translation, and comprehension. arXiv preprint arXiv:1910.13461.
- [Li et al., 2016] Li, L., Jin, L., Jiang, Y., and Huang, D. (2016). Recognizing biomedical named entities based on the sentence vector/twin word embeddings conditioned bidirectional lstm. In Chinese Computational Linguistics and Natural Language Processing Based on Naturally Annotated Big Data: 15th China National Conference, CCL 2016, and 4th International Symposium, NLP-NABD 2016, Yantai, China, October 15-16, 2016, Proceedings 15, pages 165–176. Springer.
- [Lin et al., 2015] Lin, Y., Liu, Z., Sun, M., Liu, Y., and Zhu, X. (2015). Learning entity and relation embeddings for knowledge graph completion. In *Proceedings of the AAAI conference* on artificial intelligence, volume 29.
- [Liu et al., 2013a] Liu, H., Verspoor, K., Comeau, D. C., MacKinlay, A., and Wilbur, W. J. (2013a). Generalizing an approximate subgraph matching-based system to extract events in molecular biology and cancer genetics. In *Proceedings of the BioNLP Shared Task 2013* Workshop, pages 76–85.
- [Liu et al., 2017] Liu, H., Wu, Y., and Yang, Y. (2017). Analogical inference for multi-relational embeddings. In *International conference on machine learning*, pages 2168–2178. PMLR.
- [Liu et al., 2023] Liu, P., Yuan, W., Fu, J., Jiang, Z., Hayashi, H., and Neubig, G. (2023). Pretrain, prompt, and predict: A systematic survey of prompting methods in natural language processing. ACM Computing Surveys, 55(9):1–35.

- [Liu et al., 2016] Liu, Q., Jiang, H., Evdokimov, A., Ling, Z.-H., Zhu, X., Wei, S., and Hu, Y. (2016). Probabilistic reasoning via deep learning: Neural association models. arXiv preprint arXiv:1603.07704.
- [Liu et al., 2013b] Liu, X., Bordes, A., and Grandvalet, Y. (2013b). Biomedical event extraction by multi-class classification of pairs of text entities. In *BioNLP shared task 2013 workshop*, pages 45–49.
- [Liu et al., 2019] Liu, Y., Ott, M., Goyal, N., Du, J., Joshi, M., Chen, D., Levy, O., Lewis, M., Zettlemoyer, L., and Stoyanov, V. (2019). Roberta: A robustly optimized bert pretraining approach. arXiv preprint arXiv:1907.11692.
- [Mahendran et al., 2021] Mahendran, D., Ranjan, S., Tang, J., Nguyen, M., and McInnes, B. T. (2021). Biocreative vii-track 1: A bert-based system for relation extraction in biomedical text. In *BioCreative VII Workshop*.
- [Makino et al., 2002] Makino, T., Ohta, Y., Tsujii, J., et al. (2002). Tuning support vector machines for biomedical named entity recognition. In *Proceedings of the ACL-02 workshop on Natural language processing in the biomedical domain*, pages 1–8.
- [Mesquita et al., 2013] Mesquita, F., Schmidek, J., and Barbosa, D. (2013). Effectiveness and efficiency of open relation extraction. In *Proceedings of the 2013 Conference on Empirical Methods in Natural Language Processing*, pages 447–457.
- [Mikolov et al., 2013a] Mikolov, T., Chen, K., Corrado, G., and Dean, J. (2013a). Efficient estimation of word representations in vector space. arXiv preprint arXiv:1301.3781.
- [Mikolov et al., 2013b] Mikolov, T., Sutskever, I., Chen, K., Corrado, G. S., and Dean, J. (2013b). Distributed representations of words and phrases and their compositionality. Advances in neural information processing systems, 26.
- [Milošević and Thielemann, 2023] Milošević, N. and Thielemann, W. (2023). Comparison of biomedical relationship extraction methods and models for knowledge graph creation. *Journal* of Web Semantics, 75:100756.
- [Mitrofan and Ion, 2017] Mitrofan, M. and Ion, R. (2017). Adapting the ttl romanian pos tagger to the biomedical domain. In *BiomedicalNLP@ RANLP*, pages 8–14.
- [Miwa and Ananiadou, 2013] Miwa, M. and Ananiadou, S. (2013). Nactem eventmine for bionlp 2013 cg and pc tasks. In *Proceedings of the BioNLP Shared Task 2013 Workshop*, pages 94–98.

- [Munkhdalai et al., 2015] Munkhdalai, T., Li, M., Batsuren, K., Park, H. A., Choi, N. H., and Ryu, K. H. (2015). Incorporating domain knowledge in chemical and biomedical named entity recognition with word representations. *Journal of cheminformatics*, 7:1–8.
- [Naderi et al., 2011] Naderi, N., Kappler, T., Baker, C. J., and Witte, R. (2011). Organismtagger: detection, normalization and grounding of organism entities in biomedical documents. *Bioinformatics*, 27(19):2721–2729.
- [Nédellec et al., 2013] Nédellec, C., Bossy, R., Kim, J.-D., Kim, J.-J., Ohta, T., Pyysalo, S., and Zweigenbaum, P. (2013). Overview of bionlp shared task 2013. In *Proceedings of the BioNLP* shared task 2013 workshop, pages 1–7.
- [Nejadgholi et al., 2020] Nejadgholi, I., Fraser, K. C., and De Bruijn, B. (2020). Extensive error analysis and a learning-based evaluation of medical entity recognition systems to approximate user experience. arXiv preprint arXiv:2006.05281.
- [Nguyen et al., 2017] Nguyen, D. Q., Nguyen, T. D., Nguyen, D. Q., and Phung, D. (2017). A novel embedding model for knowledge base completion based on convolutional neural network. arXiv preprint arXiv:1712.02121.
- [Nguyen and Grishman, 2018] Nguyen, T. and Grishman, R. (2018). Graph convolutional networks with argument-aware pooling for event detection. In *Proceedings of the AAAI Conference* on Artificial Intelligence, volume 32.
- [Nguyen et al., 2016] Nguyen, T. H., Cho, K., and Grishman, R. (2016). Joint event extraction via recurrent neural networks. In Proceedings of the 2016 Conference of the North American Chapter of the Association for Computational Linguistics: Human Language Technologies, pages 300–309.
- [Nguyen and Grishman, 2015] Nguyen, T. H. and Grishman, R. (2015). Event detection and domain adaptation with convolutional neural networks. In Proceedings of the 53rd Annual Meeting of the Association for Computational Linguistics and the 7th International Joint Conference on Natural Language Processing (Volume 2: Short Papers), pages 365–371.
- [Nicholson and Greene, 2020] Nicholson, D. N. and Greene, C. S. (2020). Constructing knowledge graphs and their biomedical applications. *Computational and structural biotechnology journal*, 18:1414–1428.
- [Nickel et al., 2016] Nickel, M., Rosasco, L., and Poggio, T. (2016). Holographic embeddings of knowledge graphs. In Proceedings of the AAAI conference on artificial intelligence, volume 30.

- [Nickel et al., 2011] Nickel, M., Tresp, V., Kriegel, H.-P., et al. (2011). A three-way model for collective learning on multi-relational data. In *Icml*, volume 11, pages 3104482–3104584.
- [Nobata et al., 1999] Nobata, C., Collier, N., and Tsujii, J.-i. (1999). Automatic term identification and classification in biology texts. In Proc. of the 5th NLPRS, pages 369–374.
- [Ohta et al., 2011] Ohta, T., Pyysalo, S., and Tsujii, J. (2011). Overview of the epigenetics and post-translational modifications (epi) task of bionlp shared task 2011. In *Proceedings of BioNLP Shared Task 2011 Workshop*, pages 16–25.
- [Özgür et al., 2008] Özgür, A., Vu, T., Erkan, G., and Radev, D. R. (2008). Identifying genedisease associations using centrality on a literature mined gene-interaction network. *Bioinformatics*, 24(13):i277–i285.
- [Pan and Yang, 2010] Pan, S. J. and Yang, Q. (2010). A survey on transfer learning. IEEE Transactions on knowledge and data engineering, 22(10):1345–1359.
- [Papanikolaou and Pierleoni, 2020] Papanikolaou, Y. and Pierleoni, A. (2020). Dare: Data augmented relation extraction with gpt-2. arXiv preprint arXiv:2004.13845.
- [Peng et al., 2019] Peng, Y., Yan, S., and Lu, Z. (2019). Transfer learning in biomedical natural language processing: an evaluation of bert and elmo on ten benchmarking datasets. arXiv preprint arXiv:1906.05474.
- [Pennington et al., 2014] Pennington, J., Socher, R., and Manning, C. D. (2014). Glove: Global vectors for word representation. In Proceedings of the 2014 conference on empirical methods in natural language processing (EMNLP), pages 1532–1543.
- [Perera et al., 2020] Perera, N., Dehmer, M., and Emmert-Streib, F. (2020). Named entity recognition and relation detection for biomedical information extraction. *Frontiers in cell and developmental biology*, page 673.
- [Peters et al., 2018] Peters, M. E., Neumann, M., Iyyer, M., Gardner, M., Clark, C., Lee, K., and Zettlemoyer, L. (2018). Deep contextualized word representations. arXiv preprint arXiv:1802.05365.
- [Petrov et al., 2011] Petrov, S., Das, D., and McDonald, R. (2011). A universal part-of-speech tagset. arXiv preprint arXiv:1104.2086.
- [Poerner et al., 2020] Poerner, N., Waltinger, U., and Schütze, H. (2020). Inexpensive domain adaptation of pretrained language models: Case studies on biomedical ner and covid-19 qa. arXiv preprint arXiv:2004.03354.

- [Portelli et al., 2021] Portelli, B., Lenzi, E., Chersoni, E., Serra, G., and Santus, E. (2021). Bert prescriptions to avoid unwanted headaches: A comparison of transformer architectures for adverse drug event detection. In *Proceedings of the 16th Conference of the European Chapter* of the Association for Computational Linguistics: Main Volume, pages 1740–1747.
- [Pruksachatkun et al., 2020] Pruksachatkun, Y., Phang, J., Liu, H., Htut, P. M., Zhang, X., Pang, R. Y., Vania, C., Kann, K., and Bowman, S. R. (2020). Intermediate-task transfer learning with pretrained models for natural language understanding: When and why does it work? arXiv preprint arXiv:2005.00628.
- [Pyysalo et al., 2012] Pyysalo, S., Ohta, T., Miwa, M., Cho, H.-C., Tsujii, J., and Ananiadou, S. (2012). Event extraction across multiple levels of biological organization. *Bioinformatics*, 28(18):i575–i581.
- [Pyysalo et al., 2015] Pyysalo, S., Ohta, T., Rak, R., Rowley, A., Chun, H.-W., Jung, S.-J., Choi, S.-P., Tsujii, J., and Ananiadou, S. (2015). Overview of the cancer genetics and pathway curation tasks of bionlp shared task 2013. *BMC bioinformatics*, 16(10):1–19.
- [Pyysalo et al., 2011] Pyysalo, S., Ohta, T., Rak, R., Sullivan, D., Mao, C., Wang, C., Sobral, B., Tsujii, J., and Ananiadou, S. (2011). Overview of the infectious diseases (id) task of bionlp shared task 2011. In *Proceedings of BioNLP Shared Task 2011 Workshop*, pages 26–35.
- [Quan et al., 2016] Quan, C., Hua, L., Sun, X., and Bai, W. (2016). Multichannel convolutional neural network for biological relation extraction. *BioMed research international*, 2016.
- [Radford et al., 2018] Radford, A., Narasimhan, K., Salimans, T., Sutskever, I., et al. (2018). Improving language understanding by generative pre-training.
- [Radford et al., 2019] Radford, A., Wu, J., Child, R., Luan, D., Amodei, D., Sutskever, I., et al. (2019). Language models are unsupervised multitask learners. *OpenAI blog*, 1(8):9.
- [Rahul et al., 2017] Rahul, P. V., Sahu, S. K., and Anand, A. (2017). Biomedical event trigger identification using bidirectional recurrent neural network based models. arXiv preprint arXiv:1705.09516.
- [Ramponi et al., 2020] Ramponi, A., van der Goot, R., Lombardo, R., and Plank, B. (2020). Biomedical event extraction as sequence labeling. In *Proceedings of the 2020 Conference on Empirical Methods in Natural Language Processing (EMNLP)*, pages 5357–5367.
- [Raza and Schwartz, 2023] Raza, S. and Schwartz, B. (2023). Entity and relation extraction from clinical case reports of covid-19: a natural language processing approach. BMC Medical Informatics and Decision Making, 23(1):20.

- [Rebholz-Schuhmann, 2013] Rebholz-Schuhmann, D. (2013). Biomedical named entity recognition, whatizit. *Encyclopedia of Systems Biology*, pages 132–134.
- [Rocktäschel et al., 2012] Rocktäschel, T., Weidlich, M., and Leser, U. (2012). Chemspot: a hybrid system for chemical named entity recognition. *Bioinformatics*, 28(12):1633–1640.
- [Roy and Pan, 2021] Roy, A. and Pan, S. (2021). Incorporating medical knowledge in bert for clinical relation extraction. In *Proceedings of the 2021 conference on empirical methods in natural language processing*, pages 5357–5366.
- [Sabbir et al., 2017] Sabbir, A., Jimeno-Yepes, A., and Kavuluru, R. (2017). Knowledge-based biomedical word sense disambiguation with neural concept embeddings. In 2017 IEEE 17th International Conference on Bioinformatics and Bioengineering (BIBE), pages 163–170. IEEE.
- [Sahlgren, 2006] Sahlgren, M. (2006). The Word-Space Model: Using distributional analysis to represent syntagmatic and paradigmatic relations between words in high-dimensional vector spaces. PhD thesis, Institutionen för lingvistik.
- [Sahu et al., 2019] Sahu, S. K., Christopoulou, F., Miwa, M., and Ananiadou, S. (2019). Intersentence relation extraction with document-level graph convolutional neural network. arXiv preprint arXiv:1906.04684.
- [Sastre et al., 2020] Sastre, J., Zaman, F., Duggan, N., McDonagh, C., and Walsh, P. (2020). A deep learning knowledge graph approach to drug labelling. In 2020 IEEE International Conference on Bioinformatics and Biomedicine (BIBM), pages 2513–2521. IEEE.
- [Scaboro et al., 2023] Scaboro, S., Portelli, B., Chersoni, E., Santus, E., and Serra, G. (2023). Extensive evaluation of transformer-based architectures for adverse drug events extraction. *Knowledge-Based Systems*, page 110675.
- [Shardlow et al., 2018] Shardlow, M., Nguyen, N., Owen, G., O'Donovan, C., Leach, A., Mc-Naught, J., Turner, S., and Ananiadou, S. (2018). A new corpus to support text mining for the curation of metabolites in the chebi database. In *Proceedings of the Eleventh International Conference on Language Resources and Evaluation (LREC 2018).*
- [Shen et al., 2019] Shen, C., Lin, H., Fan, X., Chu, Y., Yang, Z., Wang, J., and Zhang, S. (2019). Biomedical event trigger detection with convolutional highway neural network and extreme learning machine. Applied Soft Computing, 84:105661.
- [Shen et al., 2003] Shen, D., Zhang, J., Zhou, G., Su, J., and Tan, C. L. (2003). Effective adaptation of hidden markov model-based named entity recognizer for biomedical domain. In *Proceedings of the ACL 2003 workshop on Natural language processing in biomedicine*, pages 49–56.

- [Shen et al., 2017] Shen, Z., Zhang, Y.-H., Han, K., Nandi, A. K., Honig, B., Huang, D.-S., et al. (2017). mirna-disease association prediction with collaborative matrix factorization. *Complexity*, 2017.
- [Socher et al., 2013] Socher, R., Chen, D., Manning, C. D., and Ng, A. (2013). Reasoning with neural tensor networks for knowledge base completion. Advances in neural information processing systems, 26.
- [Soomro et al., 2017] Soomro, P. D., Kumar, S., Shaikh, A. A., Raj, H., et al. (2017). Bio-ner: biomedical named entity recognition using rule-based and statistical learners. *International Journal of Advanced Computer Science and Applications*, 8(12).
- [Sorber et al., 2013] Sorber, L., Van Barel, M., and De Lathauwer, L. (2013). Optimization-based algorithms for tensor decompositions: Canonical polyadic decomposition, decomposition in rank-(l_r,l_r,1) terms, and a new generalization. SIAM Journal on Optimization, 23(2):695–720.
- [Su et al., 2022] Su, F., Zhang, Y., Li, F., and Ji, D. (2022). Balancing precision and recall for neural biomedical event extraction. *IEEE/ACM Transactions on Audio, Speech, and Language Processing*, 30:1637–1649.
- [Symeonidou et al., 2019] Symeonidou, A., Sazonau, V., and Groth, P. (2019). Transfer learning for biomedical named entity recognition with biobert. In *SEMANTICS Posters&Demos*.
- [Tang et al., 2014] Tang, B., Cao, H., Wang, X., Chen, Q., and Xu, H. (2014). Evaluating word representation features in biomedical named entity recognition tasks. *BioMed research international*, 2014.
- [Trieu et al., 2020] Trieu, H.-L., Tran, T. T., Duong, K. N., Nguyen, A., Miwa, M., and Ananiadou, S. (2020). Deepeventmine: end-to-end neural nested event extraction from biomedical texts. *Bioinformatics*, 36(19):4910–4917.
- [Trouillon et al., 2016] Trouillon, T., Welbl, J., Riedel, S., Gaussier, É., and Bouchard, G. (2016). Complex embeddings for simple link prediction. In *International conference on machine learning*, pages 2071–2080. PMLR.
- [Turian et al., 2010] Turian, J., Ratinov, L., and Bengio, Y. (2010). Word representations: a simple and general method for semi-supervised learning. In *Proceedings of the 48th annual* meeting of the association for computational linguistics, pages 384–394.
- [Van Mulligen et al., 2012] Van Mulligen, E. M., Fourrier-Reglat, A., Gurwitz, D., Molokhia, M., Nieto, A., Trifiro, G., Kors, J. A., and Furlong, L. I. (2012). The eu-adr corpus: annotated drugs, diseases, targets, and their relationships. *Journal of biomedical informatics*, 45(5):879–884.

- [Vasilakes et al., 2023] Vasilakes, J., Georgiadis, P., Nguyen, N. T., Miwa, M., and Ananiadou, S. (2023). Contextualized medication event extraction with levitated markers. *Journal of Biomedical Informatics*, 141:104347.
- [Wada et al., 2020] Wada, S., Takeda, T., Manabe, S., Konishi, S., Kamohara, J., and Matsumura, Y. (2020). Pre-training technique to localize medical bert and enhance biomedical bert. arXiv preprint arXiv:2005.07202.
- [Wang et al., 2017a] Wang, A., Wang, J., Lin, H., Zhang, J., Yang, Z., and Xu, K. (2017a). A multiple distributed representation method based on neural network for biomedical event extraction. BMC medical informatics and decision making, 17:59–66.
- [Wang et al., 2021] Wang, M., Qiu, L., and Wang, X. (2021). A survey on knowledge graph embeddings for link prediction. Symmetry, 13(3):485.
- [Wang et al., 2020a] Wang, Q., Li, M., Wang, X., Parulian, N., Han, G., Ma, J., Tu, J., Lin, Y., Zhang, H., Liu, W., et al. (2020a). Covid-19 literature knowledge graph construction and drug repurposing report generation. arXiv preprint arXiv:2007.00576.
- [Wang et al., 2017b] Wang, Q., Mao, Z., Wang, B., and Guo, L. (2017b). Knowledge graph embedding: A survey of approaches and applications. *IEEE Transactions on Knowledge and Data Engineering*, 29(12):2724–2743.
- [Wang et al., 2020b] Wang, S., Zhou, W., and Jiang, C. (2020b). A survey of word embeddings based on deep learning. *Computing*, 102:717–740.
- [Wang et al., 2019] Wang, X., Zhang, Y., Ren, X., Zhang, Y., Zitnik, M., Shang, J., Langlotz, C., and Han, J. (2019). Cross-type biomedical named entity recognition with deep multi-task learning. *Bioinformatics*, 35(10):1745–1752.
- [Wang et al., 2022] Wang, X. D., Leser, U., and Weber, L. (2022). Beeds: Large-scale biomedical event extraction using distant supervision and question answering. In *Proceedings of the 21st* Workshop on Biomedical Language Processing, pages 298–309.
- [Wang et al., 2020c] Wang, X. D., Weber, L., and Leser, U. (2020c). Biomedical event extraction as multi-turn question answering. In *Proceedings of the 11th International Workshop on Health Text Mining and Information Analysis*, pages 88–96.
- [Wang et al., 2018] Wang, Y., Wang, J., Lin, H., Tang, X., Zhang, S., and Li, L. (2018). Bidirectional long short-term memory with crf for detecting biomedical event trigger in fasttext semantic space. *BMC bioinformatics*, 19:59–66.

- [Wang et al., 2014] Wang, Z., Zhang, J., Feng, J., and Chen, Z. (2014). Knowledge graph embedding by translating on hyperplanes. In *Proceedings of the AAAI conference on artificial intelligence*, volume 28.
- [Weber et al., 2020] Weber, L., Münchmeyer, J., Rocktäschel, T., Habibi, M., and Leser, U. (2020). Huner: improving biomedical ner with pretraining. *Bioinformatics*, 36(1):295–302.
- [Webson and Pavlick, 2021] Webson, A. and Pavlick, E. (2021). Do prompt-based models really understand the meaning of their prompts? *arXiv preprint arXiv:2109.01247*.
- [Wei et al., 2012] Wei, C.-H., Kao, H.-Y., and Lu, Z. (2012). Sr4gn: a species recognition software tool for gene normalization. *PloS one*, 7(6):e38460.
- [Wei and Zou, 2019] Wei, J. and Zou, K. (2019). Eda: Easy data augmentation techniques for boosting performance on text classification tasks. *arXiv preprint arXiv:1901.11196*.
- [Xiang and Wang, 2019] Xiang, W. and Wang, B. (2019). A survey of event extraction from text. IEEE Access, 7:173111–173137.
- [Xiao et al., 2015] Xiao, H., Huang, M., Hao, Y., and Zhu, X. (2015). Transa: An adaptive approach for knowledge graph embedding. *arXiv preprint arXiv:1509.05490*.
- [Yan et al., 2019] Yan, H., Jin, X., Meng, X., Guo, J., and Cheng, X. (2019). Event detection with multi-order graph convolution and aggregated attention. In Proceedings of the 2019 Conference on Empirical Methods in Natural Language Processing and the 9th International Joint Conference on Natural Language Processing (EMNLP-IJCNLP), pages 5766–5770.
- [Yang et al., 2014] Yang, B., Yih, W.-t., He, X., Gao, J., and Deng, L. (2014). Embedding entities and relations for learning and inference in knowledge bases. arXiv preprint arXiv:1412.6575.
- [Yang et al., 2018] Yang, K., Wang, N., Liu, G., Wang, R., Yu, J., Zhang, R., Chen, J., and Zhou, X. (2018). Heterogeneous network embedding for identifying symptom candidate genes. *Journal of the American Medical Informatics Association*, 25(11):1452–1459.
- [Yang et al., 2020] Yang, S., Yoo, S., and Jeong, O. (2020). Denert-kg: Named entity and relation extraction model using dqn, knowledge graph, and bert. *Applied Sciences*, 10(18):6429.
- [Yoon et al., 2019] Yoon, W., So, C. H., Lee, J., and Kang, J. (2019). Collaboratic collaboration of deep neural networks for biomedical named entity recognition. *BMC bioinformatics*, 20(10):55– 65.
- [Zerva and Ananiadou, 2015] Zerva, C. and Ananiadou, S. (2015). Event extraction in pieces: Tackling the partial event identification problem on unseen corpora. In *Proceedings of BioNLP* 15, pages 31–41.

- [Zhang and Elhadad, 2013] Zhang, S. and Elhadad, N. (2013). Unsupervised biomedical named entity recognition: Experiments with clinical and biological texts. *Journal of biomedical* informatics, 46(6):1088–1098.
- [Zhang et al., 2019] Zhang, Y., Lin, H., Yang, Z., Wang, J., Sun, Y., Xu, B., and Zhao, Z. (2019). Neural network-based approaches for biomedical relation classification: a review. *Journal of biomedical informatics*, 99:103294.
- [Zhang et al., 2018] Zhang, Y., Zheng, W., Lin, H., Wang, J., Yang, Z., and Dumontier, M. (2018). Drug-drug interaction extraction via hierarchical rnns on sequence and shortest dependency paths. *Bioinformatics*, 34(5):828–835.
- [Zhao et al., 2019] Zhao, D., Wang, J., Lin, H., Yang, Z., and Zhang, Y. (2019). Extracting drug-drug interactions with hybrid bidirectional gated recurrent unit and graph convolutional network. *Journal of Biomedical Informatics*, 99:103295.
- [Zhao et al., 2021] Zhao, S., Su, C., Lu, Z., and Wang, F. (2021). Recent advances in biomedical literature mining. *Briefings in Bioinformatics*, 22(3):bbaa057.
- [Zhao et al., 2018] Zhao, Y., Jin, X., Wang, Y., and Cheng, X. (2018). Document embedding enhanced event detection with hierarchical and supervised attention. In *Proceedings of the 56th Annual Meeting of the Association for Computational Linguistics (Volume 2: Short Papers)*, pages 414–419.
- [Zheng et al., 2018] Zheng, W., Lin, H., Li, Z., Liu, X., Li, Z., Xu, B., Zhang, Y., Yang, Z., and Wang, J. (2018). An effective neural model extracting document level chemical-induced disease relations from biomedical literature. *Journal of biomedical informatics*, 83:1–9.
- [Zhu et al., 2018] Zhu, Q., Li, X., Conesa, A., and Pereira, C. (2018). Gram-cnn: a deep learning approach with local context for named entity recognition in biomedical text. *Bioinformatics*, 34(9):1547–1554.
- [Zhu et al., 2015] Zhu, Y., Kiros, R., Zemel, R., Salakhutdinov, R., Urtasun, R., Torralba, A., and Fidler, S. (2015). Aligning books and movies: Towards story-like visual explanations by watching movies and reading books. In *The IEEE International Conference on Computer Vision (ICCV)*.
- [Zong et al., 2019] Zong, N., Wong, R. S. N., Ngo, V., Yu, Y., and Li, N. (2019). Scalable and accurate drug-target prediction based on heterogeneous bio-linked network mining. *bioRxiv*, page 539643.